

From the Office of SHARI L. FREIDENRICH, CPA, CCMT, CPFA, ACPFIM Orange County Treasurer



# COUNTY OF ORANGE

# **TREASURER'S INVESTMENT REPORT**

# For December 31, 2023

# Table of Contents

١.	Memo to Board of Supervisors-Executive Summary	3
н.	Investment Pool Summary, Statistics and Charts, Fund Composition, Top Ten Participants	5
III.	Investment Objectives         -       Safety - Investment Type/Credit Quality         -       Liquidity - Maturities Distribution         -       Yield - Interest Rate Yield	11
IV.	Cash Availability Projection per California Government Code Section 53646(b)(3)	16
٧.	Statement of Accountability	17
VI.	<ul> <li>Investment Policy and Treasury Oversight Committee (TOC) Bylaws Compliance Summary</li> <li>OCTP Investment Policy (IPS) Compliance Summary</li> <li>Compliance Summary for Specific Investment Accounts</li> <li>Compliance Summary for the CCCD Bond Proceeds Account</li> <li>Investment Policy (IPS) and Treasury Oversight Committee (TOC) Compliance Summary</li> <li>Noncompliance Detail</li> </ul>	18
VII.	<ul> <li>Portfolio Investment Inventory with Market Values</li> <li>Extended Fund, County and Educational Money Market Funds</li> <li>Non-pooled Investments</li> <li>Investments with Trustees - CEO/Public Finance</li> <li>Temporary Transfers to School Districts</li> </ul>	23
VIII.	<b>Detailed Transaction Reports</b> <ul> <li>Transaction Report by Fund for all Funds</li> <li>Money Market Mutual Fund and LAIF Transactions</li> </ul>	51
IX.	<b>Reports</b> - Review of the Treasurer's Schedule of Assets as of March 31, 2023 (Issued December 7, 2023)	60
Х.	Distribution List	67



# **OFFICE OF THE TREASURER-TAX COLLECTOR SHARI L. FREIDENRICH, CPA, CCMT, CPFA, ACPFIM**



# **INTERDEPARTMENTAL COMMUNICATION**

**Date:** January 19, 2024

To: Chairman Don Wagner Vice Chairman Doug Chaffee Supervisor Andrew Do Supervisor Katrina Foley Supervisor Vicente Sarmiento

From: Shari L. Freidenrich, CPA, CCMT, CPFA, ACPFIM

Subject: Treasurer's Investment Report for the Month Ended December 31, 2023

The Treasurer's Investment Report for the month ended December 31, 2023, is attached, is online at <u>octreasurer.com/publicfunds</u> and is provided in compliance with California Government Code Sections 53607, 53646 and 27134 and the County's Investment Policy Statement (IPS) approved by the Board of Supervisors on December 20, 2022. This report contains various charts and information for the Orange County Investment Fund (OCIF), defined in the IPS as all monies under the investment authority of the Treasurer. The OCIF consists of Pooled Funds, defined in the IPS as the Orange County Treasurer's Pool (OCTP), Specific Investment Accounts and a Bond Proceeds Account that by law, are called the County Treasury.

#### **OCIF STATISTICS**

The OCIF summary shows the total investment responsibility of the County Treasurer as delegated by the Board of Supervisors. The primary goal is to invest public funds in a manner that will provide for maximum security of principal invested with secondary emphasis on providing adequate liquidity to pool participants and lastly to achieve a market rate of return within the parameters of prudent risk management while conforming to all statutes and resolutions governing the investment of public funds.

This summary includes OCIF statistics such as cost, book value, market value, daily and monthly yields, the weighted average maturity and the net asset value. The report also contains pooled fund information on balances, balance trends, and top participants for the two reporting entities, the Orange County Investment Pool (OCIP) that includes the County's and the Voluntary Participants' funds and the Orange County Educational Investment Pool (OCEIP) that includes (OCEIP) that includes all funds of the Educational Districts.

All investments in OCTP, the Specific Investments and Bond Proceeds Account are marked to market daily to calculate their daily fair value. The current market values for Specific Investment Accounts (Pension Prepayment-CEO and Fountain Valley School District) and Bond Proceeds Account (CCCD Series 2017E Bonds) continue to be below book values. Each of these has sufficient liquidity to meet their projected cash flow needs. The maximum maturity of the OCTP is five years, with duration not to exceed 1.5 years. The duration is currently at 0.76 year. To further maintain safety, adherence to an investment strategy of only purchasing top-rated securities and diversification of instrument types and maturities is required. On November 1, 2023, Fitch assigned the OCTP their highest credit rating of AAAf for credit risk and a rating of S1, indicating a very low sensitivity to market risk.

#### ECONOMIC UPDATE

The U.S. economy continues to experience employment gains, yet inflation remains above the Federal Open Market Committee's (FOMC) target of 2%. Job gains were 216,000 in December after increasing 173,000 (revised) in November, while November's headline inflation declined to 3.1% year over year, lower than October's 3.2%. As

reported last month, the FOMC held interest rates at a range of 5.25-5.50% on December 13, 2023. The financial market is not pricing a change at the next FOMC meeting on January 31, 2024. Some recent U.S. economic releases include:

- Gross Domestic Product (revised) rose 4.9% (survey: +5.2%) in the third quarter compared to the second quarter's rise of 2.1% (revised).
- The Unemployment Rate remained at 3.7% (survey: 3.8%) in December with no change from 3.7% in November.
- The Empire State Manufacturing Index decreased to -14.5 (survey: 2.0) from the prior month's 9.1 while the Philadelphia Fed Index decreased to -10.5 (survey: -3.0) from -5.9 in November. The Federal Reserve uses these indexes as regional economic gauges with a positive reading signaling economic expansion.

The Treasury yield curve fell yet remained inverted in December. The 90-day Treasury Bill rate decreased to 5.34% from 5.39%. The 2-year Treasury Note decreased to 4.25% from 4.68% while the 10-year Treasury Bond rate decreased to 3.88% from 4.33%.

#### **INVESTMENT INTEREST YIELDS AND FORECAST**

The current OCTP gross and net yields for fiscal year 2023-2024 are 4.11% and 4.06%. The daily gross yield for OCTP as of December 31, 2023, is 4.43. The forecasts for the OCTP gross and net yields for the fiscal year 2023/2024 will remain at 4.05% and 4.00%, respectively, with the estimated investment administrative fee at 5.0 basis points.

#### APPORTIONMENT OF COMMINGLED POOL INTEREST EARNINGS

Monthly, the County Treasurer apportions the accrued interest earnings. As of the first business day of the following month accrued, but unpaid, interest earnings are added to pool participants' average balances in determining a participant's relative share of the pool's monthly earnings. The actual cash distribution for October 2023, November 2023 and December 2023 interest apportionments are expected to be paid in January 2024, February 2024 and March 2024 respectively.

#### **TEMPORARY TRANSFERS**

The County Treasurer, as required by Constitution Article XVI, Section 6, and per the Board of Supervisor's Resolution 15-016, is authorized to make temporary transfers to school districts to address their short-term cash flow needs. The loans are secured by tax receipts to be received by the County Treasurer, as the banker for the school districts. There were no temporary transfers outstanding as of December 2023.

#### COMPLIANCE SUMMARY

The investments in OCIF had no compliance exceptions in the month of December 2023. On December 7, 2023, the Auditor-Controller issued their Review of the Schedule of Assets Held by the County Treasury as of March 31, 2023. The report stated that they were not aware of any material modifications that should be made to the Schedule in order for it to be in accordance with the modified cash basis of accounting.

#### CREDIT UPDATE

During December, there were no credit rating changes and no changes to the Treasurer's Approved Issuer List. An ongoing credit analysis of all issuers owned occurs on a daily, monthly, quarterly, and annual basis.

I certify that this report includes the OCTP, the Specific Investment Accounts and the Bond Proceeds Account as of December 31, 2023, and is in conformity with all State laws, the IPS and bond indenture agreements. The OCTP herein shown provides adequate liquidity to meet the next six months of projected cash flow requirements. I am available if you have any questions on this Investment Report at (714) 834-7625.

Enclosures

cc: Distribution List

ORANGE COUNTY INVESTMENT FUND (OCIF)

ORANGE COUNTY TREASURER'S POOL (OCTP), SPECIFIC INVESTMENT AND BOND PROCEEDS ACCOUNTS <sup>(1)</sup>

FOR THE MONTH AND QUARTER ENDED: DECEMBER 31, 2023

			TATIOTIO	<b>s</b> (2)				
DESCRIPTION		DCTP INVESTMENT S	Duration	Daily Yield as of 12/31/2023	MONTHLY Gross Yield	QUARTERLY Gross Yield	Curre	ent NAV
Orange County Treasurer's Pool (OCTP)	MARKET Value COST (Capital) MONTHLY AVG Balance QUARTERLY AVG Balance BOOK Value	\$ 16,341,928,871 \$ 15,953,786,311 \$ 14,637,509,731 \$ 16,423,717,645		4.428%	4.398%	4.282%	1.	0021
	SPECIFIC	CINVESTMENT ACCO	UNTS STA	ATISTICS <sup>(2)</sup>		1		
DESCRIPTION	CURRENT	BALANCE	Fund	MONTHLY Gross Yield	QUARTERLY Gross Yield	Market Value	Book Value	Current NAV
Pension Prepayment-CEO (PP-CEO) Fountain Valley School District Fund 40 (FVSD)	MARKET Value COST (Capital) MONTHLY AVG Balance QUARTERLY AVG Balance	\$ 532,662,559 \$ 532,662,559 \$ 532,662,559	PP-CEO FVSD	4.597% 2.464%	4.598% 2.475%	\$ 517,407,462 33,047,198	519,168,462 33,894,830	0.9966 0.9750
	BOOK Value	<u> </u>						
DESCRIPTION		PROCEEDS ACCOU	Fund	MONTHLY	QUARTERLY	Market Value	Book Value	Current NAV
DESCRIPTION	CORRENT	BALANCE	Fund	Gross Yield	Gross Yield	Warket value	BOOK Value	Current NAV
CCCD Series 2017E Bonds (CCCD)	MARKET Value COST (Capital) MONTHLY AVG Balance QUARTERLY AVG Balance BOOK Value	\$ 24,449,634 \$ 24,416,627 \$ 24,358,456	СССР	3.150%	3.163%	\$ 22,403,914	23,553,755	0.9512
		OCIF TOTA	LS		I	<u> </u>		
INVEST	ENTS & CASH				YFAR-TO-I	DATE EARNINGS	3	
OCTP Specific Investment Accounts Bond Proceeds Account	\$ 16,341,928,871 532,662,559 24,449,634	OCIP OCEIP	estment Account	\$	297,542,061 128,769,525 168,772,536 11,983,950 383,356			
Cash	12,052,700							
Total Assets in the County Treasury		Total OCIF Year-To-Date Earnings \$					309,909,367	
		KEY POOL STAT	ISTICS					
	T RATE YIELD			w	EIGHTED AVER	AGE MATURITY	(WAM)	
OCTP - YTD NET YIELD 90-DAY T-BILL YIELD - YTD AVERAGE		4.059% 5.423%	OCTP LGIP (Standa		290 44			

(1) Reported in compliance with Government Code Section 53646 (b)(1), with 2023 IPS requiring at least quarterly reporting per Government Code Section 53646 (d).

(2) Due to the longer term nature of PP-CEO, FVSD, and CCCD, they continue to stay below book values. The PP-CEO, FVSD, and CCCD have sufficient liquidity to meet projected cash flow needs.

#### ORANGE COUNTY TREASURER-TAX COLLECTOR SUMMARY OF INVESTMENT DATA INVESTMENT TRENDS

	DE	ECEMBER 2023	N	OVEMBER 2023		INCREASE (DECREASE)	NET CHANGE %	DI	ECEMBER 2022		INCREASE (DECREASE)	NET CHANGE %
Orange County Investment Pool (OCIP	<u>')</u>											
End Of Month Market Value <sup>1,2</sup>	\$	7,231,597,126	\$	6,481,555,782	\$	750,041,344	11.57%	\$	6,780,544,665	\$	451,052,461	6.65%
End Of Month Book Value <sup>1,2</sup>	\$	7,216,162,668	\$	6,492,964,846	\$	723,197,822	11.14%	\$	6,878,820,237	\$	337,342,431	4.90%
Monthly Average Balance <sup>2</sup>	\$	7,685,098,182	\$	6,376,044,258	\$	1,309,053,924	20.53%	\$	7,455,529,661	\$	229,568,521	3.089
Year-To-Date Average Balance	\$	6,171,135,846	\$	5,868,343,379	\$	302,792,467	5.16%	\$	5,989,186,801	\$	181,949,045	3.04%
Monthly Accrued Earnings <sup>3</sup>	\$	28,719,098	\$	23,113,656	\$	5,605,442	24.25%	\$	18,094,769	\$	10,624,329	58.71%
End Of Month Market Value <sup>1,2</sup> End Of Month Book Value <sup>1,2</sup> Monthly Average Balance <sup>2</sup> Year-To-Date Average Balance <sup>2</sup> Monthly Accrued Earnings <sup>3</sup>	\$ \$ \$ \$	9,227,248,772 9,207,554,977 8,268,688,128 8,063,701,920 31,273,899	\$ \$ \$ \$	7,982,135,069 7,996,185,506 7,852,196,013 8,022,704,679 27,943,175	\$ \$ \$ \$	1,245,113,703 1,211,369,471 416,492,115 40,997,242 3,330,724	15.60% 15.15% 5.30% 0.51% 11.92%	\$ \$ \$ \$	8,351,331,628 8,473,072,525 7,291,108,209 6,514,782,972 17,600,484	\$ \$ \$ \$	875,917,144 734,482,452 977,579,919 1,548,918,949 13,673,415	10.499 8.674 13.414 23.784 77.694
Orange County Treasurer's Pool (OCT	<u>P)</u>											
Monthly Net Yield <sup>3</sup>		4.348%		4.277%		0.071%	1.66%		2.766%		1.582%	57.189
Year-To-Date Net Yield <sup>3</sup>		4.059%		3.992%		0.067%	1.68%		1.699%		2.360%	138.939
Annual Estimated Gross Yield <sup>4</sup>		4.050%		4.050%		0.000%	0.00%		2.615%		1.435%	54.869
Weighted Average Maturity (WAM) <sup>5</sup>		290		286		4	1.48%		200		90	45.25%

<sup>1</sup> Market values provided by Bloomberg and Northern Trust.

<sup>2</sup> The OCIP End of Month Market Value, End of Month Book Value and Monthly Average Balance are higher than the prior month due to higher property tax receipts in December than November. The OCEIP End of Month Market Value is higher that the prior month and year,

the End of Month Book Value is higher than the prior month, and the Monthly Average Balance and Year-To- Date Average Balance are higher than the prior year primarily due to an increase in property assessed values of 6.41% in FY 23-24.

3 The OCIP and OCEIP Monthly Accrued Earnings are higher than the prior month due to higher average balances. The OCIP and OCEIP Monthly Accrued Earnings, OCTP Monthly Net Yield and Year-To-Date Net Yield are higher than prior year due to higher interest rates with the FOMC raising short-term rates by 3.75% since July 1, 2022, and reinvestment yields that are higher than the current portfolio yield and the maturing securities, respectively.

<sup>4</sup> The OCTP Annual Estimated Gross Yield is higher than the prior year due to continued higher yields from short-term rate increases. The OCTP Annual Estimated Gross Yield for December 2022 is reported at the actual annual gross yields for FY 22-23.

<sup>5</sup> The OCTP WAM is higher than the prior year due to longer term purchases as the FMOC is expected to discountinue rate hikes for the next several months and may begin to lower rates afterwards.

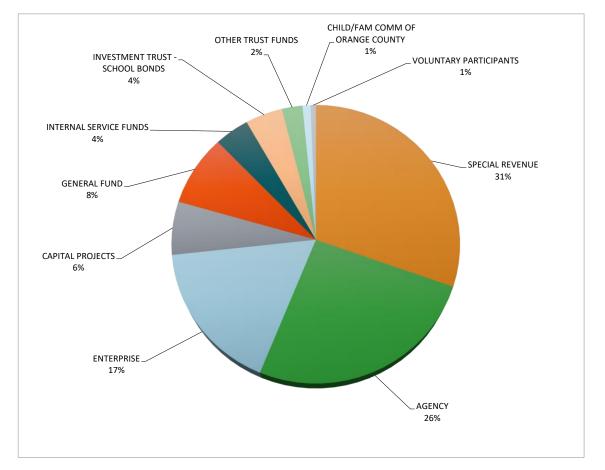
#### ORANGE COUNTY INVESTMENT POOL COMPOSITION BY FUND AS OF DECEMBER 31, 2023

FUNDS	 BALANCE
SPECIAL REVENUE	\$ 2,232,046,974
AGENCY	1,885,375,418
ENTERPRISE	1,184,510,106
CAPITAL PROJECTS	453,544,336
GENERAL FUND	537,539,088
INTERNAL SERVICE FUNDS	294,547,245
INVESTMENT TRUST - SCHOOL BONDS	316,076,655
OTHER TRUST FUNDS	174,455,981
CHILD/FAM COMM OF ORANGE COUNTY	68,120,088
VOLUNTARY PARTICIPANTS	45,463,754
—	

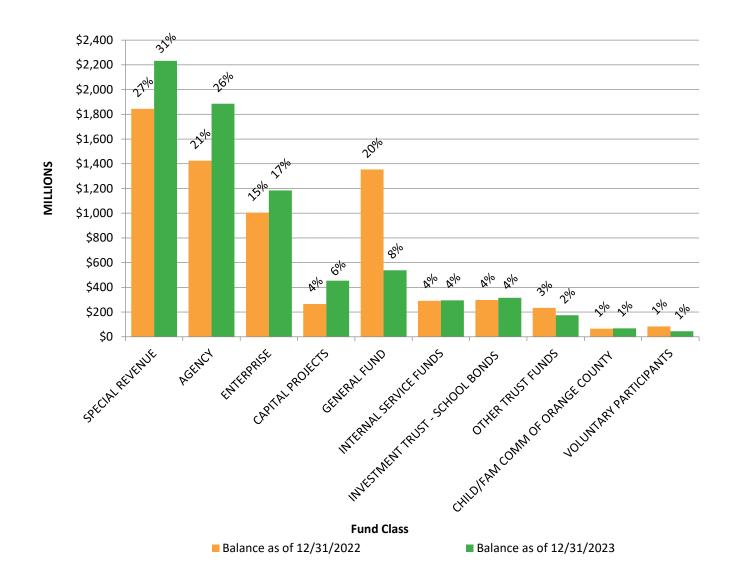
7,191,679,645

\$

TOTAL

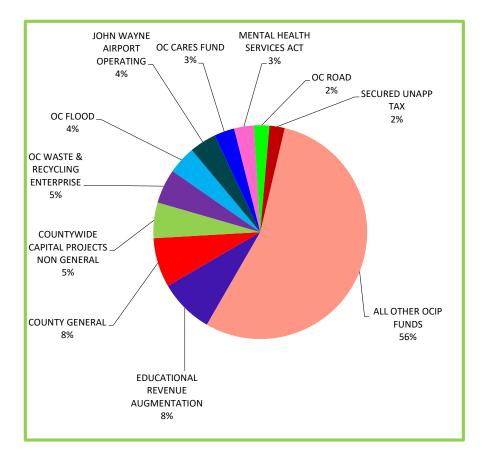


## ORANGE COUNTY INVESTMENT POOL COMPOSITION BY FUND AS OF DECEMBER 31, 2023



#### ORANGE COUNTY INVESTMENT POOL TOP TEN POOL PARTICIPANTS AS OF DECEMBER 31, 2023

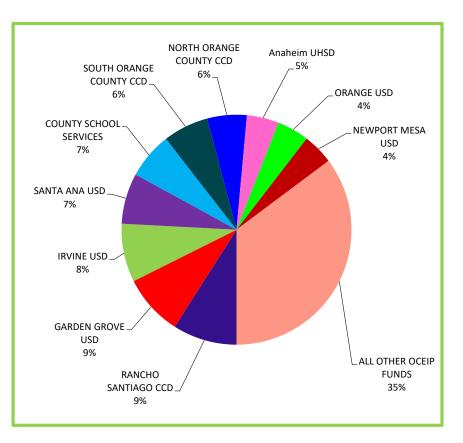
FUND #	FUND NAME	BALANCE
664	EDUCATIONAL REVENUE AUGMENTATION	\$ 595,515,323
100	COUNTY GENERAL	537,528,591
15D	COUNTYWIDE CAPITAL PROJECTS NON GENERAL	387,539,239
299	OC WASTE & RECYCLING ENTERPRISE	374,035,933
400	OC FLOOD	306,196,304
280	JOHN WAYNE AIRPORT OPERATING	291,855,639
12M	OC CARES FUND	220,388,363
13Y	MENTAL HEALTH SERVICES ACT	215,028,662
115	OC ROAD	167,248,954
673	SECURED UNAPP TAX	166,403,194
	ALL OTHER OCIP FUNDS	3,929,939,443
	TOTAL	\$ 7,191,679,645



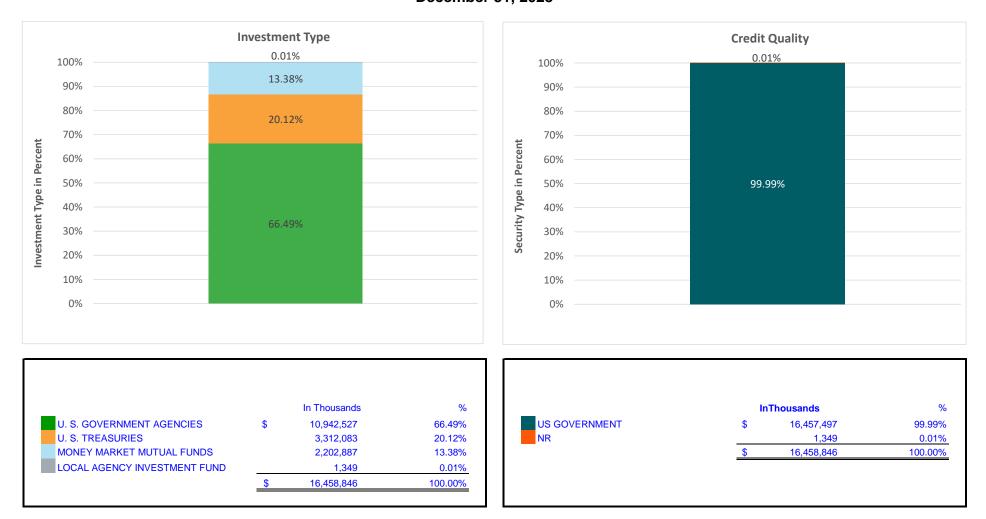
#### ORANGE COUNTY EDUCATIONAL INVESTMENT POOL TOP TEN POOL PARTICIPANTS AS OF DECEMBER 31, 2023

 DISTRICT #	SCHOOL DISTRICT	BALANCE (1)		
92	RANCHO SANTIAGO CCD	\$ 825,868,732	-	
72	GARDEN GROVE USD	788,545,467	(1)	
75	IRVINE USD	752,488,584	(1)	
84	SANTA ANA USD	653,664,917	(1)	
94	COUNTY SCHOOL SERVICES	599,194,294		
96	SOUTH ORANGE COUNTY CCD	585,030,497		
88	NORTH ORANGE COUNTY CCD	509,217,334	(1)	
64	ANAHEIM UHSD	413,724,696	(1)	
80	ORANGE USD	410,710,516	(1)	
78	NEWPORT MESA USD	396,719,549	(1)	
	ALL OTHER OCEIP FUNDS	 3,227,137,340	(1)	
	TOTAL	\$ 9,162,301,926	_	

(1) BALANCES INCLUDE GENERAL OBLIGATION BOND PROCEEDS



## OCTP INVESTMENT TYPE AND CREDIT QUALITY BY MARKET VALUE PERCENT December 31, 2023



#### ORANGE COUNTY TREASURER-TAX COLLECTOR APPROVED ISSUER LIST - COUNTY TREASURY

December 31, 2023

DEBT SECURIT	IES					
ISSUER (Rating Action Date)		S/T Ratings		L/T Ratings		
	S&P	Moody's	Fitch	S&P	Moody's	Fitch
U.S. TREASURY SECURITIES*						
U.S. GOVERNMENT	A-1+	P-1	F1+	AA+	Aaa	AA+
U.S. GOVERNMENT AGENCY SECURITIES**						
FEDERAL NATIONAL MORTGAGE ASSOCIATION	A-1+	P-1	F1+	AA+	Aaa	AA+
FEDERAL HOME LOAN MORTGAGE CORPORATION	A-1+	P-1	F1+	AA+	Aaa	AA+
FEDERAL HOME LOAN BANKS	A-1+	P-1	NR	AA+	Aaa	NR
FEDERAL FARM CREDIT BANKS	A-1+	P-1	F1+	AA+	Aaa	AA+
MEDIUM-TERM NOTES						
APPLE INC	A-1+	P-1	NR	AA+	Aaa	NR
MICROSOFT CORPORATION	A-1+	P-1	WD	AAA	Aaa	WD
ISSUERS ON HOLD						
JOHNSON & JOHNSON	A-1+	P-1	WD	AAA	Aaa	WD
WALMART INC	A-1+	P-1	F1+	AA	Aa2	AA

STATE POOL									
NAME OF FUND	S&P	Moody's	Fitch						
LOCAL AGENCY INVESTMENT FUND	NR	NR	NR						

MONEY MARKET MUTUAL FUNDS***										
NAME OF FUND	Ticker	S&P	Moody's	Fitch						
INVESCO GOVERNMENT & AGENCY SHORT-TERM INVESTMENTS TRUST	AGPXX	AAAm	Aaa-mf	AAAmmf						
GOLDMAN SACHS FINANCIAL SQUARE GOVT FUND	FGTXX	AAAm	Aaa-mf	NR						
MORGAN STANLEY INSTITUTIONAL LIQUIDITY FUNDS - GOVT	MVRXX	AAAm	Aaa-mf	AAAmmf						
NORTHERN INSTITUTIONAL TREASURY PORTFOLIO	NTPXX	AAAm	NR	AAAmmf						

Legend:

NR = Not Rated

WD = Withdrawn

Fitch downgraded the US Government L/T issuer credit rating to AA+ from AAA on August 1, 2023, and Moody's changed the credit outlook for US Government to negative from stable on November 10, 2023.

Fitch downgraded the US Government Agencies L/T issuer credit rating to AA+ from AAA on August 2, 2023, and Moody's changed the credit outlook for US Government Agencies to negative from stable on November 14, 2023.

All money market funds are institutional money market funds investing in debt issued or guaranteed by the U.S. Government and its Agencies; L/T (over one year) debt was downgraded to AA+ from AAA on August 1 and August 2, 2023.

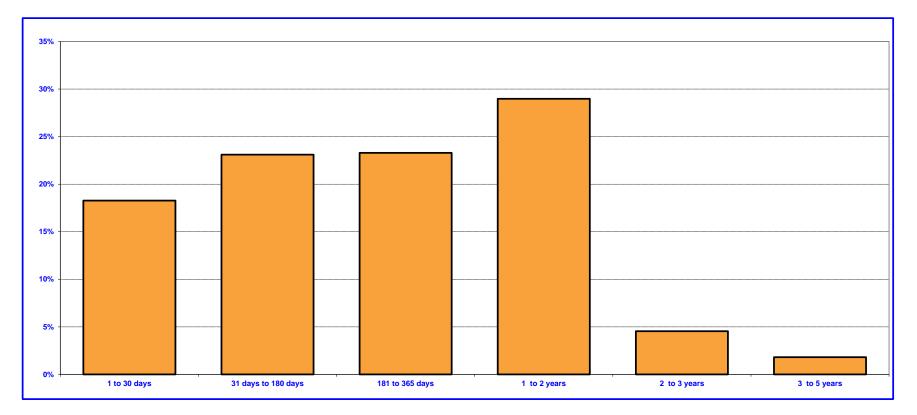
#### Orange County Treasurer-Tax Collector Changes in Approved Issuer's List For the Month Ended December 31, 2023

During December, there were no credit rating changes and no changes to the Treasurer's Approved Issuer List.

An ongoing credit analysis of all issuers owned occurs on a daily, monthly, quarterly, and annual basis.

# **OCTP MATURITIES DISTRIBUTION**

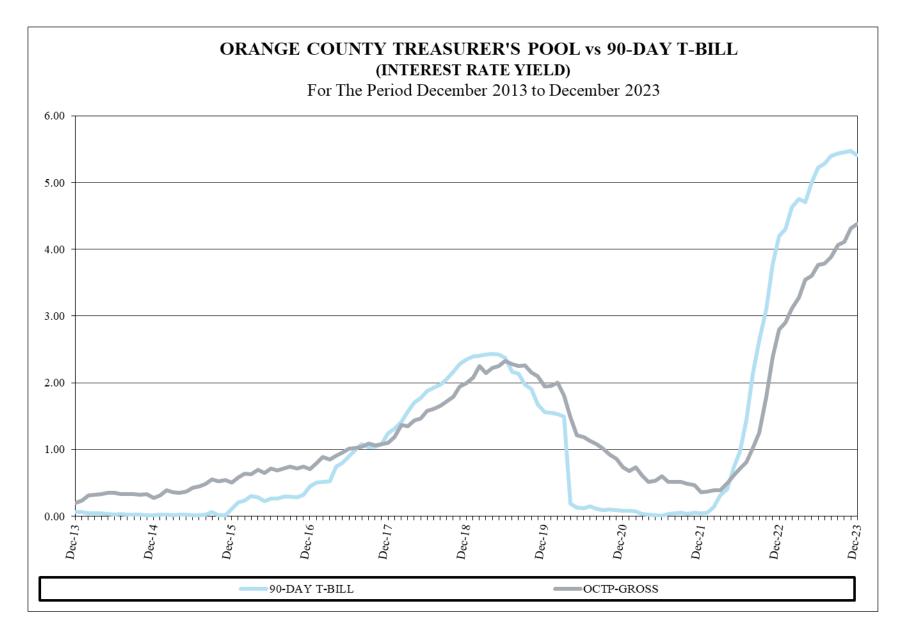
December 31, 2023



	In Thousands <sup>(1)(2)</sup>	%
1 TO 30 DAYS 31 TO 180 DAYS 181 TO 365 DAYS 1 YEAR TO 2 YEARS 2 YEARS TO 3 YEARS 3 YEARS TO 5 YEARS	\$ 3,019,235 3,818,500 3,849,605 4,788,500 750,000 300,000	18.27% 23.11% 23.29% 28.98% 4.54% 1.81%
TOTAL	\$ 16,525,840	100.00%

(1) Maturity limits are calculated using face value.

(2) Floating Rate Notes are deemed to have a maturity date equal to their next interest reset date. At 12/31/2023, Floating Rate Notes comprise 0.00% of the Orange County Treasurer's Pool.



•For the Month Ended December 31, 2023, 90-Day T-Bill – 5.372%; OCTP – Net – 4.348%

•OCIP rate from Dec 2013 – Dec 2023; OCTP rate beginning Dec-2022 and on a go-forward basis

# ORANGE COUNTY TREASURER-TAX COLLECTOR CASH AVAILABILITY PROJECTION FOR THE SIX MONTHS ENDING JUNE 30, 2024

Government Code Section 53646 (b) (3), effective on January 1, 1996, requires the Treasurer-Tax Collector to include a statement in the investment report, denoting the ability of the Orange County Treasurer's Pool (OCTP) to meet expenditure requirements for the next six months.

The OCTP consists of funds in the treasury deposited by various entities required to do so by statute, as well as those entities voluntarily depositing monies in accordance with Government Code Section 53684.

The Treasurer-Tax Collector is required to disburse monies placed in the treasury as directed by the Auditor-Controller and the Department of Education, except for the making of legal investments, to the extent funds are transferred to one or more clearing funds in accordance with Government Code Section 29808.

The Treasurer-Tax Collector, in her projection of cash availability to disburse funds as directed by the Auditor-Controller and the Department of Education, is primarily relying on historical trends involving deposits and withdrawals and known future cash flows. No representation is made as to an individual depositor's ability to meet their anticipated expenditures with anticipated revenues.

The Cash Availability Projection for the six months ending June 30, 2024, indicates the ability of the pools to meet projected cash flow requirements. However, there will usually be differences between projected and actual results because events and circumstances frequently do not occur as expected and those differences may be material.

ORANGE COUNTY TREASURER'S POOL								
Month		Investment Maturities		Projected Deposits	[	Projected Disbursements		Cumulative Available Cash
December 2023 - Ending	g Casł	ı					\$	12,052,700
January	\$	1,097,416,165	\$	1,140,160,718	\$	2,229,856,438		19,773,145
February		780,690,004	\$	1,107,696,846	\$	1,344,205,364		563,954,631
March		814,987,799	\$	1,513,057,108	\$	1,583,319,570		1,308,679,968
April		740,168,305	\$	3,030,231,460	\$	2,128,118,703		2,950,961,030
Мау		765,410,444	\$	869,399,310	\$	1,817,916,558		2,767,854,226
June		740,934,306	\$	877,637,988	\$	1,416,256,289		2,970,170,231

## STATEMENT OF ACCOUNTABILITY

FOR THE MONTH AND QUARTER ENDED DECEMBER 31, 2023

	Month	Quarter
Treasurer's Accountability at the Beginning of the Period:	\$ 15,016,152,677	\$ 14,048,266,657
OCTP Cash Receipts:		
County	3,198,316,981	6,259,824,856
School and Community College Districts	1,931,277,101	4,044,853,177
Total Cash Receipts	5,129,594,082	10,304,678,033
OCTP Cash Disbursements:		
County	2,500,975,245	4,667,547,692
School and Community College Districts	733,740,075	2,774,458,874
Total Cash Disbursements	3,234,715,320	7,442,006,566
Net Change in Cost Value of OCTP and Cash	1 004 070 760	2,862,671,467
Net Change in Cost value of OCTP and Cash	1,894,878,762	2,802,071,407
Net Increase in Specific Investment Accounts and the CCCD		
Bond Proceeds Account	62,325	155,640
Treasurer's Accountability at the End of the Period:	\$ 16,911,093,764	\$ 16,911,093,764
Assets in the Treasury at the End of the Period (at Cost Value):		
Pooled Investments:		
Orange County Treasurer's Pool		\$ 16,341,928,871
Total Pooled Investments		16,341,928,871
Specific Investment Accounts:		
Fountain Valley School District Fund 40		33,749,434
Pension Prepayment - CEO		498,913,125
Total Specific Investment Accounts		532,662,559
Bond Proceeds Account:		
CCCD Series 2017E Bonds		24,449,634
Total Bond Proceeds Account		24,449,634
OCTP Cash:		
Cash in Banks		12,010,647
Cash - Other		42,053
Total Cash		12,052,700
Total Assets in the County Treasury at the End of the Period:		\$ 16,911,093,764

#### ORANGE COUNTY TREASURER-TAX COLLECTOR OCTP INVESTMENT POLICY (IPS) COMPLIANCE SUMMARY<sup>(1)</sup> December 31, 2023

Investment Type	IPS Diversification Limit	Market Value of Investments <sup>(2)</sup>	Percent of Portfolio
U.S. Government Agency Securities	100%	\$ 10,942,527,338	66.49%
U.S. Treasury Securities	100%	3,312,083,153	20.12%
Municipal Debt	20%	-	-
Medium-Term Notes	20%	-	-
Banker Acceptances	40%	-	-
Commercial Paper	40%	-	-
Certificates of Deposits	20%	-	-
Local Agency Investment Fund (LAIF)	\$75MM	1,348,753	0.01%
Repurchase Agreements	20%	-	-
Money Market Mutual Funds (MMMFs)	20%	2,202,886,654	13.38%
JPA Investment Pools (JPA)	20%	-	-
Supranationals	30%	-	-
		\$ 16,458,845,898	100.00%

Compliance Category	IPS Guidelines	Compliance (Yes/No)
Percentage Limits		
Issuer Limit	5%	Yes
MMMFs, JPA, Repurchase Agreements <sup>(4)</sup>	20%	Yes
Government Agencies Issuer	100%	Yes
Diversification Limit	See Above	Yes
Maturity/Duration Limits		
Duration <sup>(5)</sup>	1.5 Years	Yes/ 0.76
Final Maturity	5 Years/1826 days	Yes/ 1781
Rating Limits		
Short Term/Long Term	$A-1/\geq AA^{(3)}$	Yes
Authorized Issuer	Approved Issuer List	Yes
Authorized Broker/Dealer	Broker/Dealer List	Yes
Net Asset Value <sup>(6)</sup>	>0.9975	1.0021

(1) The 2023 IPS compliance effective January 1, 2023.

(2) All investments are marked to market in compliance with the IPS and market values are provided by Bloomberg and Northern Trust.

(3) Excludes US Government Debt per the 2023 IPS policy approved by the Board of Supervisors on December 20, 2022 effective on January 1, 2023.

(4) IPS requirements further limit investments in each MMMF account, JPA pool and repurchase agreement issuer to 10%.

(5) Modified duration which does not take into consideration all embedded options such as callable bonds.

# ORANGE COUNTY TREASURER-TAX COLLECTOR COMPLIANCE SUMMARY FOR SPECIFIC INVESTMENT ACCOUNTS December 31, 2023

-

			CEO - PI	<b>.</b>	FVSD	
· · · · · · · · · · · · · · · · · · ·	Diversification Limit	Ma	rket Value of	% of	Market Value of	% of
Investment Type <sup>(1)</sup>	Diversification Limit	In	vestments <sup>(2)</sup>	Porfolio	Investments <sup>(2)</sup>	Porfolio
U.S. Government Agency Securities	100%		-	0.00%	\$ 16,726,409	50.61%
U.S. Treasury Securities	100%	\$	517,407,462	100.00%	16,320,789	49.39%
		\$	517,407,462	100.00%	\$ 33,047,198	100.00%

Compliance Category	IPS Guidelines <sup>(3)</sup>	Compliance (Yes, No)		Compliance (Yes, No)
Final Maturity Limits	Limit in Days/Actual	Yes, 1.5 Years / 167	Γ	Yes, 1826 / 1323
Authorized Issuer	Approved Issuer List	Yes	Γ	Yes
Authorized Broker/Dealer	Auth. Broker/Dealer List	Yes		Yes

(1) Local Agency Agreements limit Invesment options.

(2) All investments are marked to market in compliance with market values provided by Bloomberg and Northern Trust.

(3) Only includes IPS restrictions/limits that apply based on Agreement Restriction.

Note: Compliance exceptions, if any, are noted by red shading for the specific IPS guideline.

# ORANGE COUNTY TREASURER-TAX COLLECTOR COMPLIANCE SUMMARY FOR THE CCCD BOND PROCEEDS ACCOUNT<sup>(1)</sup> December 31, 2023

		CCCD	
Investment Type	Diversification Limit	rket Value of vestments <sup>(2)</sup>	% of Porfolio
U.S. Government Agency Securities	100%	\$ 18,581,474	82.94%
U.S. Treasury Securities	100%	3,501,680	15.63%
Money Market Mutual Funds (MMMFs) <sup>(3)</sup>	20%	320,760	1.43%
		\$ 22,403,914	100.00%

Compliance Category	Guidelines <sup>(4)</sup>	Compliance (Yes, No)
Final Maturity Limits	Limit in Days/Actual	Yes, 6940 / 4429
MMMF Rating Minimum	AAAmmf/Aaa-mf/AAAm	Yes
MMMF Rating Limits	One NRSRO	Yes
MMMF Issuer Limit <sup>(3)</sup>	10%	Yes
Authorized Issuer	Approved Issuer List	Yes
Authorized Broker/Dealer	Auth. Broker/Dealer List	Yes

(1) CCCD compliance is governed by a bond indenture and separate resolution/agreement.

(2) All investments are marked to market in compliance with market values provided by Bloomberg and Northern Trust.

(3) Limit is for the total Agency funds per CA Code 53601(L)(5).

(4) Only includes IPS restrictions/limits that apply based on Agreement Restriction.

#### ORANGE COUNTY TREASURER-TAX COLLECTOR INVESTMENT POLICY (IPS) AND TREASURY OVERSIGHT COMMITTEE (TOC) COMPLIANCE SUMMARY December 31, 2023

COMPLIANCE CATEGORY	RESPONSIBLE PARTY	REGULATORY/POLICY GUIDELINES	CURRENT STATUS
Annual Compliance Audit of County Treasurer's Compliance with CGC Article 6	тос	Performance Evaluation-Cal Govt. Code 27134	Annual Compliance Audit as of June 30, 2023 not yet started and RFP for procurement of audit released on January 11, 2024.
Quarterly Compliance Monitoring of County Treasury	TOC	TOC Directive	September 30, 2023 and December 31, 2023 in progress
Annual Schedule of Assets Audit of County Treasury	AC	Performance Evaluation-Cal Govt. Code 26920(b)	June 30, 2023 in progress.
Quarterly Schedule of Assets Review of County Treasury	AC	Performance Evaluation-Cal Govt. Code 26920(a)	September 30, 2023 and December 31, 2023 in progress.
Investment Administrative Fee Reclaculation of Estimate to Actual	TTC	Compensation Agreement-Cal Govt. Code 27013 and IPS Section XVI.	FY 22/23 in progress.
Annual Broker/Dealer/Financial Institutions Review	TTC	Authorized Financial Dealers and Qualified Institutions	Calendar year 2022 completed.
Annual Broker/Dealer IPS Certification of Receipt	ттс	Authorized Financial Dealers and Qualified Institutions	2023 IPS certifications received from all approved brokers for OCTP, Specific Investment Accounts and the CCCD Bond Proceeds Accounts
IPS Compliance Findings	ттс	Investment/Diversification/Maturity Restrictions	FY 23/24 identified six compliance incidents as of December 31, 2023.
TOC Bylaw Changes	BOS	TOC Review and BOS Annual Approval	The TOC reviewed Bylaws and made no changes at the October 25, 2023 meeting. No BOS approval required.
Annual IPS Approval	BOS	TOC Review and BOS Annual Approval	The TOC reviewed proposed IPS changes at the October 25, 2023 meeting and provided input on the proposed IPS changes. BOS approved on December 19, 2023.
TOC Annual Report	BOS	TOC Bylaws Rule 30 - Oral and Written Report	The TOC 2022 Annual Report was approved by TOC on January 25, 2023 and received by the BOS on May 9, 2023.
Broker/Financial Institution List	ттс	OC Gift Ban Ordinance and Form 700	The TOC members were provided a list of active TTC Broker/Dealers and Financial Institutions at the TOC meeting on October 25, 2023.
TOC Certificates of Compliance	TTC	TOC Bylaws Rule 34 - Annual	The TOC members are in compliance for calendar year 2023.
TOC Ethics Training	TTC	TOC Bylaws Rule 34 - Every Two Years	The TOC members are in compliance for calendar year 2022.
TOC Conflict of Interest Form 700 Filing	TTC	TOC Bylaws Rule 34 / IPS - Every Year	All current TOC members and designated employees are in compliance for calendar year 2022.

LEGEND	
Auditor-Controller	AC
Board of Supervisors	BOS
Treasury Oversight Committee	TOC
Office of Treasurer-Tax Collector	TTC

## Orange County Treasurer-Tax Collector Noncompliance Detail For the Month Ended December 31, 2023

During December, the Orange County Treasurer's Pool (OCTP), Specific Investment Accounts and the CCCD Bond Proceeds Account were free of investment noncompliance incidents.

Run Date: 03-Jan-2024 02:18:40 PM

Print Date: 03-Jan-2024

As at date: 03-Jan-2024

#### Investment Inventory with Market Value by Entity & Instrument

#### As of 31-Dec-2023

User: SNong
\* Market values provided by Bloomberg & Northern Trust

Page 1 of 20

# 48784

Deal No.	Settle Date	Maturity Date	CUSIP	S&P	Moodys	Fitch	Face Value	Coupon	Purchase Yield	Capital	Capital Accrual	Interest Accrual	Book Value	Market Value *	Unrealized Gain/(Loss)
Issuer / B	roker														
UNITE	D STATE	S DOLLAR													
Extend	ed Fund														
FUNDS															
LAIF - EX		ID													
		01/01/2024			١	NR	1,348,752.64		3.9290	1,348,752.64			1,348,752.64	1,348,752.64	0.00
OC Treasu	irer X FUND														
		01/01/2024			1	NR	1,074,906,511.92		5.2819	1,074,906,511.92			1,074,906,511.92	1,074,906,511.92	0.00
OC Treasu	irer Extende								5.0457						
		01/01/2024			۲ 	NR	1,127,980,141.74		5.2657	1,127,980,141.74			1,127,980,141.74	1,127,980,141.74	0.00
Subtotal f	or FUNDS:						2,204,235,406.30		5.2728	2,204,235,406.30			2,204,235,406.30	2,204,235,406.30	0.00
	MENT AGE														
	UNT NOTE														
		NK OF AMERI					50,000,000,00		4 (250	47 020 562 50	0.00	2 1 6 2 0 0 0 0 0	40,000,550,50	40.071.055.50	(22 507 00)
1206442	1/30/23	01/02/2024	313384RG6	5 A-1+	P-1 r	NR	50,000,000.00		4.6350	47,830,562.50	0.00	2,163,000.00	49,993,562.50	49,971,055.50	(22,507.00)
1213660	3/23/23	01/04/2024	313312RJ1	Δ-1+	P-1 F	-1+	50,000,000.00		4.5800	48,174,361.11	0.00	1,806,555.56	49,980,916.67	49,956,583.50	(24,333.17)
		IY Mellon Cap					50,000,000,000		115000	10/17 1/001111	0.00	1,000,000,000	13/300/31010/	15,550,505,50	(21,000117)
1205842	1/25/23	01/05/2024	313384RK7		P-1 N	NR	50,000,000.00		4.6450	47,774,270.83	0.00	2,199,923.61	49,974,194.44	49,949,347.00	(24,847.44)
FHLB DIS	C CORP / BA	NK OF AMERI	CA												
1205840	1/25/23	01/08/2024	313384RN1	1 A-1+	P-1 N	NR	50,000,000.00		4.6400	47,757,333.33	0.00	2,197,555.56	49,954,888.89	49,927,639.00	(27,249.89)
FHLB DIS	C CORP / BA	NK OF AMERI	CA												
1205841	1/25/23	01/08/2024	313384RN1	1 A-1+	P-1 N	NR	50,000,000.00		4.6400	47,757,333.33	0.00	2,197,555.56	49,954,888.89	49,927,639.00	(27,249.89)
		SECURITIES													
1206110	1/26/23	01/10/2024	313384RQ4	4 A-1+	P-1 N	NR	50,000,000.00		4.6200	47,760,583.33	0.00	2,181,666.67	49,942,250.00	49,913,166.50	(29,083.50)
		SECURITIES								17 760 500 00				10 010 100 50	(20.000.50)
1206112	1/26/23	01/10/2024	313384RQ4		P-1 r	NR	50,000,000.00		4.6200	47,760,583.33	0.00	2,181,666.67	49,942,250.00	49,913,166.50	(29,083.50)
1228134	7/5/23	01/11/2024	313384RR2		P-1 N	NR	50,000,000.00		5.2000	48,627,777.78	0.00	1,300,000.00	49,927,777.78	49,905,930.50	(21,847.28)
		TIGROUP GLC					50,000,000,000		512000	10/02/1/////0	0.00	1,000,000,000		15,505,550150	(21/01/120)
1228135	7/5/23	01/11/2024	313384RR2		P-1 N	NR	50,000,000.00		5.2000	48,627,777.78	0.00	1,300,000.00	49,927,777.78	49,905,930.50	(21,847.28)
FHLB DIS	C CORP / CI	TIGROUP GLO	BAL MARK	ETS											
1228136	7/5/23	01/11/2024	313384RR2	2 A-1+	P-1 M	NR	50,000,000.00		5.2000	48,627,777.78	0.00	1,300,000.00	49,927,777.78	49,905,930.50	(21,847.28)
FHLB DIS	C CORP / TE	SECURITIES													
1214154	3/28/23	01/12/2024	313384RS0	) A-1+	P-1 M	NR	50,000,000.00		4.5200	48,179,444.44	0.00	1,751,500.00	49,930,944.44	49,898,694.50	(32,249.94)
FHLB DIS	C CORP / TE	SECURITIES													
1214472	3/30/23	01/12/2024	313384RS0	) A-1+	P-1 N	NR	50,000,000.00		4.6000	48,160,000.00	0.00	1,769,722.22	49,929,722.22	49,898,694.50	(31,027.72)
FHLB DIS	C CORP / RE	sc													20

Run Date: 03-Jan-2024 02:18:40 PM

Print Date: 03-Jan-2024

As at date: 03-Jan-2024 48784

#### Investment Inventory with Market Value by Entity & Instrument

Page 2 of 20 User: SNong

#### As of 31-Dec-2023

\* Market values provided by Bloomberg & Northern Trust

Deal No.	Settle Date	Maturity Date	CUSIP	S&P	Moody	ys Fitch	Face Value	Coupon	Purchase Yield	Capital	Capital Accrual	Interest Accrual	Book Value	Market Value *	Unrealized Gain/(Loss)
Issuer / B	roker														
UNITE	D STATES	5 DOLLAR													
Extend	ed Fund														
GOVERN	MENT AGE	NCY													
DISCO	OUNT NOTE	S													
1208662	2/15/23	01/17/2024	313384RX9	A-1+	P-1	NR	50,000,000.00		4.8600	47,732,000.00	0.00	2,160,000.00	49,892,000.00	49,862,514.00	(29,486.00)
		SECURITIES													
1206111	1/26/23	01/19/2024	313384RZ4	A-1+	P-1	NR	50,000,000.00		4.6200	47,702,833.33	0.00	2,181,666.67	49,884,500.00	49,848,041.50	(36,458.50)
FHLB DIS	2/24/23	01/19/2024	313384RZ4	A 1.	D 1	NR	50,000,000.00		4.9700	47,728,986.11	0.00	2,146,763.89	49,875,750.00	49,848,041.50	(27,708.50)
	C CORP / RE		515504124	A-1+	1-1	NIX .	50,000,000.00		4.9700	47,720,900.11	0.00	2,140,703.05	49,075,750.00	49,040,041.50	(27,700.50)
1209086	2/17/23	01/30/2024	313384SL4	A-1+	P-1	NR	50,000,000.00		4.8900	47,643,291.67	0.00	2,159,750.00	49,803,041.67	49,768,444.50	(34,597.17)
FHLB DIS	C CORP / FT	N FINANCIAL													
1210032	2/27/23	01/31/2024	313384SM2	A-1+	P-1	NR	50,000,000.00		4.9900	47,657,472.22	0.00	2,134,611.11	49,792,083.33	49,761,208.50	(30,874.83)
FHLB DIS	C CORP / BN	IY Mellon Capi	tal Market												
1207085	2/2/23	02/02/2024	313384SP5	A-1+	P-1	NR	50,000,000.00		4.5900	47,673,125.00	0.00	2,122,875.00	49,796,000.00	49,743,819.50	(52,180.50)
FHLB DIS	C CORP / RE	C													
1207332	2/3/23	02/02/2024	313384SP5	A-1+	P-1	NR	50,000,000.00		4.6500	47,649,166.67	0.00	2,144,166.66	49,793,333.33	49,743,819.50	(49,513.83)
		IY Mellon Capi													
1207643	2/7/23	02/07/2024	313384SU4	A-1+	P-1	NR	50,000,000.00		4.7500	47,592,013.89	0.00	2,163,888.89	49,755,902.78	49,707,222.00	(48,680.78)
1214336	3/29/23	02/08/2024	313384SV2	A-1+	P-1	NR	50,000,000.00		4.5400	48,007,444.44	0.00	1,752,944.45	49,760,388.89	49,699,903.00	(60,485.89)
		SECURITIES	515504572	A-1+	1-1	NIX	50,000,000.00		1.5400	10,007,111.11	0.00	1,732,944.45	43,700,500.03	49,099,903.00	(00,403.03)
1214471	3/30/23	02/08/2024	313384SV2	A-1+	P-1	NR	50,000,000.00		4.5700	48,000,625.00	0.00	1,758,180.56	49,758,805.56	49,699,903.00	(58,902.56)
FHLB DIS	C CORP / BN	IY Mellon Capi	tal Market												
1208449	2/14/23	02/09/2024	313384SW0	) A-1+	P-1	NR	50,000,000.00		4.8000	47,600,000.00	0.00	2,140,000.00	49,740,000.00	49,692,583.50	(47,416.50)
FHLB DIS	C CORP / CI	TIGROUP GLO	BAL MARK	ETS											
1209846	2/24/23	02/09/2024	313384SW0	) A-1+	P-1	NR	50,000,000.00		4.9650	47,586,458.33	0.00	2,144,604.17	49,731,062.50	49,692,583.50	(38,479.00)
FHLB DIS		N FINANCIAL													
1210033	2/27/23	02/27/2024	313384TQ2	A-1+	P-1	NR	50,000,000.00		5.0100	47,460,208.33	0.00	2,143,166.67	49,603,375.00	49,560,833.50	(42,541.50)
		S FINANCIAL				ND	50 000 000 00		5 0350	47 445 625 00	0.00		40 501 350 00	40 540 062 50	(22,107,50)
1210462	3/1/23	03/01/2024	313384TT6	A-1+	r-1	NR	50,000,000.00		5.0250	47,445,625.00	0.00	2,135,625.00	49,581,250.00	49,548,062.50	(33,187.50)
1210614	3/2/23	03/01/2024	313384TT6	A-1+	P-1	NR	50,000,000.00		5.0650	47,432,326.39	0.00	2,145,590.28	49,577,916.67	49,548,062.50	(29,854.17)
		N FINANCIAL			-		,,,,,,,,,,,,,,,,,,,,,,,,,,,,,,,,,,,,,,,			,		-,,			(,)
1211811	3/10/23	03/07/2024	313384TZ2	A-1+	P-1	NR	50,000,000.00		5.2200	47,368,250.00	0.00	2,153,250.00	49,521,500.00	49,505,021.00	(16,479.00)
FHLB DIS	C CORP / CI	TIGROUP GLO	BAL MARK	ETS											
1228517	7/7/23	03/07/2024	313384TZ2	A-1+	P-1	NR	50,000,000.00		5.2300	48,227,611.11	0.00	1,292,972.22	49,520,583.33	49,505,021.00 2	24 (15,562.33)

							ORANGE	CUUI		EASURER-I		JUK			
Run Date:		2024 02:18:40	PM			1	Investment	Invent	ory with	Market Value	by Entity & In	strument			
Print Date:	03-Jan-2													Page 3	
As at date:	03-Jan-2	2024						4	As of 3	1-Dec-2023				User:	
4	8784									* Market values provided by Bloomberg & Northern Trust					
Deal No.	Settle Date	Maturity Date	CUSIP	S&P	Moody	s Fitch	Face Value	Coupon	Purchase Yield	Capital	Capital Accrual	Interest Accrual	Book Value	Market Value *	Unrealized Gain/(Loss)
Issuer / Br	roker														
UNITED	) STATE	S DOLLAF	z												
Extende	ed Fund														
GOVERNM	MENT AGE	NCY													
FHLB DISC	CORP / B	NY Mellon Ca	oital Market	:											
1215919	4/11/23	03/12/2024	313384UE7	7 A-1+	P-1	NR	50,000,000.00		4.5200	47,890,666.67	0.00	1,663,611.11	49,554,277.78	49,469,153.00	(85,124.78)
FED FARM	CR BK / BA	ARCLAYS CAP	ITAL												
1214480	3/30/23	03/20/2024	313312UN	8 A-1+	P-1	F1+	50,000,000.00		4.5500	47,750,277.78	0.00	1,750,486.11	49,500,763.89	49,411,764.00	(88,999.89)
FED FARM	CR BK / FT	N FINANCIA													
1216372	4/13/23	03/22/2024	313312UQ	1 A-1+	P-1	F1+	50,000,000.00		4.5500	47,826,111.11	0.00	1,662,013.89	49,488,125.00	49,397,416.50	(90,708.50)
		izuho Securiti													
1214475	3/30/23	03/25/2024	313312UT	5 A-1+	P-1	F1+	50,000,000.00		4.5500	47,718,680.56	0.00	1,750,486.11	49,469,166.67	49,375,896.00	(93,270.67)
1216981	4/17/23	04/15/2024		0 0-1-1	D-1	NR	50,000,000.00		4.6500	47,649,166.67	0.00	1,672,708.33	49,321,875.00	49,231,250.00	(90,625.00)
		ANK OF AMER		5 41			50,000,000.00		1.0500	17,015,100.07	0.00	1,072,700.00	15,521,075.00	15,251,250.00	(50,025.00)
1247679	11/28/23	04/18/2024	313384VT3	3 A-1+	P-1	NR	50,000,000.00		5.2400	48,966,555.56	0.00	247,444.44	49,214,000.00	49,209,896.00	(4,104.00)
FHLB DISC	CORP / UE	BS FINANCIA	L SERVICES	;											
1247905	11/29/23	04/18/2024	313384VT3	3 A-1+	P-1	NR	50,000,000.00		5.2400	48,973,833.33	0.00	240,166.67	49,214,000.00	49,209,896.00	(4,104.00)
FHLB DISC	CORP / BN	NY Mellon Ca	oital Market	:											
1249452	12/11/23	04/18/2024	313384VT3	3 A-1+	P-1	NR	50,000,000.00		5.2050	49,067,437.50	0.00	151,812.50	49,219,250.00	49,209,896.00	(9,354.00)
FHLB DISC	CORP / B	NY Mellon Ca	oital Market	:											
1249453	12/11/23	04/18/2024	313384VT3	3 A-1+	P-1	NR	50,000,000.00		5.2050	49,067,437.50	0.00	151,812.50	49,219,250.00	49,209,896.00	(9,354.00)
		ANK OF AMER													
1249651	12/12/23	04/18/2024	313384VT3	3 A-1+	P-1	NR	50,000,000.00		5.2050	49,074,666.67	0.00	144,583.33	49,219,250.00	49,209,896.00	(9,354.00)
FHLB DISC 1225706	6/20/23	05/03/2024	313384WJ	4 1-1-1	D-1	NR	50,000,000.00		5.0250	47,780,625.00	0.00	1,360,937.50	49,141,562.50	49,116,250.00	(25,312.50)
		SECURITIES		T A-1+	1-1		50,000,000.00		5.0250	47,700,025.00	0.00	1,500,557.50	49,141,302.30	49,110,250.00	(23,312.30)
1225764	6/21/23	06/05/2024	313384XT1	1 A-1+	P-1	NR	50,000,000.00		5.0000	47,569,444.44	0.00	1,347,222.22	48,916,666.66	48,882,583.50	(34,083.16)
		ORGAN STAN													
1232036	8/3/23	08/01/2024	313312A42	2 A-1+	P-1	F1+	50,000,000.00		5.1000	47,421,666.67	0.00	1,069,583.33	48,491,250.00	48,544,100.00	52,850.00
Subtotal fo	or DISCOUN						2 100 000 000 00	0.0000	4.0544	2,014,301,812.49	0.00	70,442,069.46	2,084,743,881.95	2,083,286,755.00	(1,457,126.95)
		IX-30/360					2,100,000,000.00	0.0000	4.8544	_,,,012,	0.00		2,001,7 13,002130	_,,,	(2,737,220.93)
	CR BK / DE	-													
1056506	2/6/20	01/10/2024	3133ELGV0	0 AA+	Ааа	AA+	15,000,000.00	1.5500	1.4908	15,033,695.55	(33,481.08)	110,437.50	15,000,214.47	14,987,325.00	(12,889.47)
FED HM LN	I BK BD / G	REAT PACIFI	C SECURITI	IES											
1207646	2/7/23	02/07/2024	3130AUT79	9 AA+	Aaa	NR	50,000,000.00	4.9100	4.9100	50,000,000.00	0.00	982,000.00	50,000,000.00	50,946,120.00	946,120.00
FED FARM	CR BK / FT	N FINANCIA	_												25

Run Date: 03-Jan-2024 02:18:40 PM

Print Date: 03-Jan-2024

As at date: 03-Jan-2024 48784

## Investment Inventory with Market Value by Entity & Instrument

Page 4 of 20 User: SNong

#### As of 31-Dec-2023

\* Market values provided by Bloomberg & Northern Trust

Deal No.	Settle Date	Maturity Date	CUSIP	S&P	Моо	dys Fitch	Face Value	Coupon	Purchase Yield	Capital	Capital Accrual	Interest Accrual	Book Value	Market Value *	Unrealized Gain/(Loss)
Issuer / E	Broker														
UNITE	D STATE	S DOLLAR	ł												
Extend	led Fund														
GOVERN	IMENT AGE	NCY													
GOVT	AGENCY-F	IX-30/360													
1057626	2/14/20	02/14/2024	3133ELNE0	AA+	Aaa	AA+	15,000,000.00	1.4300	1.4556	14,985,150.00	14,406.56	81,629.17	14,999,556.56	14,917,050.00	(82,506.56)
FED FARM	1 CR BK / F1	N FINANCIAL													
1057627	2/14/20	02/14/2024	3133ELNE0	AA+	Aaa	AA+	19,000,000.00	1.4300	1.4620	18,976,440.00	22,856.47	103,396.94	18,999,296.47	18,894,930.00	(104,366.47)
		REAT PACIFIC													
1062309	3/16/20	02/14/2024	3133ELNE0		Aaa	AA+	22,100,000.00	1.4300	0.8552	22,587,526.00	(472,637.07)	120,266.97	22,114,888.93	21,977,787.00	(137,101.93)
FED HM L 1208850	N BK BD / G	02/16/2024	C SECURITI 3130AUYH1		Aaa	NR	50,000,000.00	5.0850	5.0850	50,000,000.00	0.00	953,437.50	50,000,000.00	50,918,041.00	918,041.00
		D SECURITIES		L AA+	Add	NK	50,000,000.00	5.0650	5.0650	50,000,000.00	0.00	955,457.50	50,000,000.00	50,918,041.00	918,041.00
1208851	2/16/23	02/22/2024	3130AUYS7	AA+	Aaa	NR	50,000,000.00	5.1050	5.1200	49,992,117.50	6,784.12	914,645.83	49,998,901.62	50,883,305.50	884,403.88
FED FARM	1 CR BK / C/	ASTLE OAK SE	CURITIES												
1104041	2/26/21	02/26/2024	3133EMRZ7	7 AA+	Aaa	AA+	8,000,000.00	0.2500	0.2621	7,997,120.00	2,733.33	6,944.44	7,999,853.33	7,935,400.00	(64,453.33)
FED FARM	1 CR BK / JF	MORGAN CH	ASE & CO												
1104042	2/26/21	02/26/2024	3133EMRZ7	7 AA+	Aaa	AA+	20,000,000.00	0.2500	0.2621	19,992,800.00	6,833.33	17,361.11	19,999,633.33	19,838,500.00	(161,133.33)
FED HM L		ASTLE OAK SE	ECURITIES												
1165552	3/25/22	02/28/2024	3130ARHG9	AA+	Aaa	NR	45,000,000.00	2.1250	2.1862	44,948,700.00	47,080.52	326,718.75	44,995,780.52	44,773,875.00	(221,905.52)
		ARCLAYS CAP													
1165553	3/25/22	02/28/2024	3130ARHG9	AA+	Aaa	NR	15,000,000.00	2.1250	2.1862	14,982,900.00	15,693.51	108,906.25	14,998,593.51	14,924,625.00	(73,968.51)
1063212	4 CR BK / M 3/23/20	izuho Securitio 03/04/2024	es USA Inc 3133ELQD9	) AA+	Aaa	AA+	20,000,000.00	1.2300	0.8040	20,330,346.60	(315,700.69)	79,950.00	20,014,645.91	19,848,000.00	(166,645.91)
		NY Mellon Ca	-		Add	AAT	20,000,000.00	1.2500	0.0040	20,330,340.00	(313,700.05)	79,950.00	20,014,043.91	19,040,000.00	(100,045.91)
1210832	3/3/23	03/07/2024	3130AVAP7		Aaa	NR	50,000,000.00	5.3000	5.3300	49,985,036.00	12,250.75	839,166.67	49,997,286.75	50,824,854.50	827,567.75
FED HM L	N BK BD / N	ORGAN STAN	ILEY 1												
1008111	4/3/19	03/08/2024	3130AB3H7	AA+	Aaa	NR	10,000,000.00	2.3750	2.3843	9,995,600.00	4,233.92	74,548.61	9,999,833.92	9,944,450.00	(55,383.92)
FED HM L	N BK BD / E	NY Mellon Ca	pital Market	t											
1062112	3/13/20	03/08/2024	3130AB3H7	AA+	Aaa	NR	4,400,000.00	2.3750	0.8264	4,666,646.56	(254,196.86)	32,801.39	4,412,449.70	4,375,558.00	(36,891.70)
FED HM L	N BK BD / C	ITIGROUP GL	OBAL MAR	<b>(ETS</b>											
1210829	3/3/23	03/08/2024	3130AVAW2	2 AA+	Aaa	NR	50,000,000.00	5.3000	5.3450	49,977,590.50	18,295.98	831,805.56	49,995,886.48	50,807,683.00	811,796.52
		ITIGROUP GL													
1210830	3/3/23	03/08/2024	3130AVAW2	2 AA+	Aaa	NR	50,000,000.00	5.3000	5.3450	49,977,590.50	18,295.98	831,805.56	49,995,886.48	50,807,683.00	811,796.52
FED HM L 1215864	N BK BD / T 4/10/23	D SECURITIES 04/26/2024	S 3130AVMC3	3 AA+	Aaa	NR	50,000,000.00	4.4500	4.4477	50,000,000.00	0.00	401,736.11	50,000,000.00	50,260,846.50	260,846.50
		D SECURITIES		D AA+	Add	NK.	50,000,000.00	4.4500	4.44//	50,000,000.00	0.00	401,730.11	50,000,000.00	50,200,040.50	200,040.50
1215865	4/10/23	04/26/2024	3130AVMC3	3 AA+	Aaa	NR	50,000,000.00	4.4500	4.4477	50,000,000.00	0.00	401,736.11	50,000,000.00	50,260,846.50 2	260,846.50
1213003	1/ 10/20	0 1/ 20/ 2024	3130441103	, nn 1	nua		30,000,000.00	1.4500		30,000,000.00	0.00	101,7 30.11	50,000,000.00	30,200,040.30 Z	200,040.50

						, c	JRANGE			ASURER-1/		UK			
Run Date:		2024 02:18:40	PM			Ir	nvestment	Invent	ory with N	4arket Value b	y Entity & Ins	trument			
Print Date:	03-Jan-2													Page 5 of	
As at date:	03-Jan-2	2024							As of 31	-Dec-2023					SNong
4	18784												* Market values pro	vided by Bloomberg & Nortl	nern Trust
Deal No.	Settle Date	Maturity Date	CUSIP	S&P	Moo	dys Fitch	Face Value	Coupon	Purchase Yield	Capital	Capital Accrual	Interest Accrual	Book Value	Market Value *	Unrealized Gain/(Loss)
Issuer / B	roker														
UNITED	O STATE	S DOLLAR	Ł												
Extend	ed Fund														
GOVERNI	MENT AGE	NCY													
GOVT	AGENCY-F	IX-30/360													
FED HM LN	N BK BD / D	EUTSCHE													
1216176	4/12/23	04/30/2024	3130AVNV	0 AA+	Aaa	NR	50,000,000.00	4.7000	4.7023	50,000,000.00	0.00	515,694.44	50,000,000.00	50,412,197.50	412,197.50
FED HM LM	N BK BD / G	REAT PACIFI	C SECURITI	IES											
1215862	4/10/23	05/07/2024	3130AVMB	5 AA+	Aaa	NR	50,000,000.00	4.4400	4.4430	50,000,000.00	0.00	333,000.00	50,000,000.00	50,188,826.50	188,826.50
		REAT PACIFI													
1215863	4/10/23	05/07/2024	3130AVMB	5 AA+	Aaa	NR	50,000,000.00	4.4400	4.4430	50,000,000.00	0.00	333,000.00	50,000,000.00	50,188,826.50	188,826.50
				1	4.00	NR	F0 000 000 00	4 4400	4.4356	50,000,000.00	0.00	314,500.00	50.000.000.00	50 160 844 50	160 044 50
1215866	4/10/23	05/10/2024	3130AVMD	1 AA+	Aaa	NK	50,000,000.00	4.4400	4.4350	50,000,000.00	0.00	314,500.00	50,000,000.00	50,169,844.50	169,844.50
1215867	4/10/23	05/10/2024	3130AVMD	1 AA+	Aaa	NR	50,000,000.00	4.4400	4.4356	50,000,000.00	0.00	314,500.00	50,000,000.00	50,169,844.50	169,844.50
		D SECURITIE					,,			,					
1215922	4/11/23	05/10/2024	3130AVMV	1 AA+	Aaa	NR	50,000,000.00	4.6500	4.6453	50,000,000.00	0.00	329,375.00	50,000,000.00	50,220,806.00	220,806.00
FED HM LN	N BK BD / U	BS FINANCIA		s											
1220183	5/9/23	05/13/2024	3130AVYJ5	5 AA+	Aaa	NR	50,000,000.00	4.7550	4.7544	50,000,000.00	0.00	317,000.00	50,000,000.00	50,227,412.50	227,412.50
FED HM LM	N BK BD / F	TN FINANCIA	L												
1219980	5/8/23	05/20/2024	3130AVXQ	0 AA+	Aaa	NR	50,000,000.00	4.6900	4.6881	50,000,000.00	0.00	267,069.44	50,000,000.00	50,165,896.00	165,896.00
		ANK OF AMER													
1220404	5/10/23	05/22/2024	3130AVZ70	0 AA+	Aaa	NR	50,000,000.00	4.7600	4.7580	50,000,000.00	0.00	257,833.33	50,000,000.00	50,169,764.50	169,764.50
FED HM LN 1215921	4/11/23	05/24/2024	S 3130AVN8	1	4	NR	E0 000 000 00	4.6500	4.6428	50,000,000.00	0.00	238,958.33	50,000,000.00	50,130,044.00	130,044.00
		N FINANCIAL		1 AA+	Aaa	INK	50,000,000.00	4.0300	4.0428	30,000,000.00	0.00	230,930.33	50,000,000.00	50,150,044.00	130,044.00
1216982	4/17/23	05/24/2024	- 3133EPGH	2 AA+	Aaa	AA+	25,000,000.00	4.7100	4.7142	25,000,000.00	0.00	121,020.83	25,000,000.00	25,069,845.50	69,845.50
	N BK BD / D						-,,			-,			-,,	-,,-	
1216177	4/12/23	05/30/2024	3130AVNW	8 AA+	Aaa	NR	50,000,000.00	4.6200	4.6245	50,000,000.00	0.00	506,916.67	50,000,000.00	50,393,435.00	393,435.00
FED HM LN	N BK BD / R	вс													
1220399	5/10/23	06/04/2024	3130AVZ88	8 AA+	Aaa	NR	50,000,000.00	4.7400	4.7431	50,000,000.00	0.00	177,750.00	50,000,000.00	50,053,601.50	53,601.50
FED HM LN	N BK BD / C	ASTLE OAK S	ECURITIES												
1215859	4/10/23	06/07/2024	3130AVM6	6 AA+	Aaa	NR	50,000,000.00	4.3500	4.3543	50,000,000.00	0.00	489,375.00	50,000,000.00	50,310,282.00	310,282.00
		ASTLE OAK S													
1215860	4/10/23		3130AVM6	6 AA+	Aaa	NR	50,000,000.00	4.3500	4.3543	50,000,000.00	0.00	489,375.00	50,000,000.00	50,310,282.00	310,282.00
		ASTLE OAK S													
1215923	4/11/23		3130AVMW		Aaa	NR	50,000,000.00	4.6000	4.6048	50,000,000.00	0.00	511,111.11	50,000,000.00	50,389,963.00	389,963.00
FED FARM	CR BK / DA	IWA CAPITA	L MARKETS											2	27

Run Date: 03-Jan-2024 02:18:40 PM

Print Date: 03-Jan-2024

As at date: 03-Jan-2024 48784

#### Investment Inventory with Market Value by Entity & Instrument

Page 6 of 20 User: SNong

#### As of 31-Dec-2023

\* Market values provided by Bloomberg & Northern Trust

Deal No.	Settle Date	Maturity Date	CUSIP	S&P	Моо	dys Fitch	Face Value	Coupon	Purchase Yield	Capital	Capital Accrual	Interest Accrual	Book Value	Market Value *	Unrealized Gain/(Loss)
Issuer / E	Broker														
UNITE	D STATE	S DOLLAR													
Extend	led Fund														
GOVERN	IMENT AGE	NCY													
GOVT	AGENCY-F	IX-30/360													
1071327	6/12/20	06/10/2024	3133ELG99	AA+	Aaa	AA+	15,000,000.00	0.3750	0.3880	14,992,290.00	6,857.50	3,281.25	14,999,147.50	14,684,100.00	(315,047.50)
		ASTLE OAK SE													
1215920	4/11/23	06/10/2024	3130AVN65	AA+	Aaa	NR	50,000,000.00	4.6000	4.6049	50,000,000.00	0.00	511,111.11	50,000,000.00	50,366,909.50	366,909.50
FED FARM 1216617	4 CR BK / D/ 4/14/23	06/10/2024	3133EPGE9		422		50,000,000.00	4.5500	4.5549	50,000,000.00	0.00	132,708.33	50,000,000.00	50,011,582.00	11,582.00
		35 FINANCIAL		AA+	Add	AA+	50,000,000.00	-1.550U	7.3379	30,000,000.00	0.00	132,/00.33	30,000,000.00	30,011,362.00	11,302.00
1217376	4/19/23	06/14/2024	3133EPGM1	AA+	Aaa	AA+	50,000,000.00	4.7600	4.7653	50,000,000.00	0.00	112,388.89	50,000,000.00	50,093,257.50	93,257.50
FED FARM	1 CR BK / UI	<b>BS FINANCIAL</b>	SERVICES												
1217377	4/19/23	06/14/2024	3133EPGM1	AA+	Aaa	AA+	50,000,000.00	4.7600	4.7653	50,000,000.00	0.00	112,388.89	50,000,000.00	50,093,257.50	93,257.50
FED FARM	1 CR BK / FT	N FINANCIAL													
1224318	6/9/23	06/17/2024	3133EPMM4	AA+	Aaa	AA+	50,000,000.00	5.2400	5.2384	50,000,000.00	0.00	101,888.89	50,000,000.00	50,191,605.00	191,605.00
		BS FINANCIA													
1216984	4/17/23	06/21/2024	3130AVQH8		Aaa	NR	50,000,000.00	4.6700	4.6754	50,000,000.00	0.00	64,861.11	50,000,000.00	49,952,650.50	(47,349.50)
FED HM L 1216985	N BK BD / U 4/17/23	IBS FINANCIA			4.00	NR	50,000,000.00	4.6700	4 6754	50,000,000.00	0.00	64 961 11	50,000,000.00	49,952,650.50	(47, 240, 50)
	4/1//23	06/21/2024	3130AVQH8	AA+	Aaa	NK	50,000,000.00	4.6700	4.6754	50,000,000.00	0.00	64,861.11	50,000,000.00	49,952,650.50	(47,349.50)
1220554	5/11/23	06/25/2024	3130AVZV7	AA+	Aaa	NR	50,000,000.00	4.6200	4.6245	50,000,000.00	0.00	38,500.00	50,000,000.00	49,912,312.00	(87,688.00)
		TN FINANCIA					,						,	- ,- ,	
1216983	4/17/23	06/28/2024	3130AVQL9	AA+	Aaa	NR	50,000,000.00	4.6500	4.6552	50,000,000.00	0.00	477,916.67	50,000,000.00	50,356,544.50	356,544.50
FED HM L	N BK BD / U	BS FINANCIA	L SERVICES												
1220553	5/11/23	07/02/2024	3130AVZW5	AA+	Aaa	NR	50,000,000.00	4.6200	4.6248	50,000,000.00	0.00	1,148,583.33	50,000,000.00	51,019,601.50	1,019,601.50
FED HM L	N BK BD / F	TN FINANCIAI	L												
1217380	4/19/23	07/05/2024	3130AVRQ7		Aaa	NR	50,000,000.00	4.7100	4.7154	50,000,000.00	0.00	471,000.00	50,000,000.00	50,362,168.00	362,168.00
		IBS FINANCIA			A.a	ND	F0 000 000 00	4 (050	4 6006	50.000.000.00	0.00	1 145 222 22	50,000,000,00	F1 030 200 00	1 020 200 00
1218212	4/25/23	07/05/2024	3130AVTJ1	AA+	Ааа	NR	50,000,000.00	4.6850	4.6906	50,000,000.00	0.00	1,145,222.22	50,000,000.00	51,030,288.00	1,030,288.00
1217378	4/19/23	TN FINANCIAI 07/08/2024		AA+	Aaa	NR	50,000,000.00	4.7000	4.7054	50,000,000.00	0.00	470,000.00	50,000,000.00	50,358,090.50	358,090.50
		TN FINANCIAL					.,,			,			,	,	
1217690	4/20/23	07/08/2024	- 3130AVSE3	AA+	Aaa	NR	50,000,000.00	4.7700	4.7756	50,000,000.00	0.00	470,375.00	50,000,000.00	50,376,001.00	376,001.00
FED HM L	N BK BD / U	BS FINANCIA	L SERVICES												
1217379	4/19/23	07/10/2024	3130AVRN4	AA+	Aaa	NR	50,000,000.00	4.7000	4.7057	50,000,000.00	0.00	1,116,250.00	50,000,000.00	51,003,882.50	1,003,882.50
FED HM L	N BK BD / U	BS FINANCIA	L SERVICES												
1217689	4/20/23	07/10/2024	3130AVSB9	AA+	Aaa	NR	50,000,000.00	4.7700	4.7759	50,000,000.00	0.00	1,132,875.00	50,000,000.00	51,038,208.50	28 1,038,208.50

						•	JRANGL			ASURLR-I		CIUK			
Run Date:		2024 02:18:40 I	РМ			I	nvestment	t Invent	ory with	Market Value	by Entity & I	nstrument			
Print Date:	03-Jan-2													5	7 of 20
As at date:	03-Jan-2	2024							As of 31	L-Dec-2023				User	
4	18784												* Market values	provided by Bloomberg & N	lorthern Trust
Deal No.	Settle Date	Maturity Date	CUSIP	S&P	Моо	dys Fitch	Face Value	Coupon	Purchase Yield	Capital	Capital Accrual	Interest Accrual	Book Value	Market Value *	Unrealized Gain/(Loss)
Issuer / B	roker														
UNITED	O STATE	S DOLLAR	2												
Extende	ed Fund														
GOVERNI	MENT AGE	NCY													
		IX-30/360													
FED HM LN	N BK BD / C	ITIGROUP GL	OBAL MARI	KETS											
1217691	4/20/23	07/15/2024	3130AVSF0	0 AA+	Aaa	NR	50,000,000.00	4.7700	4.7758	50,000,000.00	0.00	1,099,750.00	50,000,000.00	51,004,609.50	1,004,609.50
FED FARM	CR BK / RE	BC													
1221197	5/16/23	07/16/2024	3133EPKE4	4 AA+	Aaa	AA+	50,000,000.00	4.6000	4.6051	50,000,000.00	0.00	1,054,166.67	50,000,000.00	50,919,863.00	919,863.00
FED HM LN	N BK BD / U	BS FINANCIA	L SERVICES	s											
1218428	4/26/23	07/19/2024	3130AVU26		Aaa	NR	50,000,000.00	4.5500	4.5553	50,000,000.00	0.00	1,023,750.00	50,000,000.00	50,865,410.50	865,410.50
		BS FINANCIA													
1218430	4/26/23	07/19/2024	3130AVU26	6 AA+	Aaa	NR	50,000,000.00	4.5500	4.5553	50,000,000.00	0.00	1,023,750.00	50,000,000.00	50,865,410.50	865,410.50
1221198	N BK BD / R 5/16/23	07/23/2024	3130AW3J	7 AA+	Aaa	NR	50,000,000.00	4.6000	4.6053	50,000,000.00	0.00	1,009,444.44	50,000,000.00	50,862,974.00	862,974.00
		N FINANCIAL			Add	NIX.	50,000,000.00	1.0000	1.0055	50,000,000.00	0.00	1,005,111.11	30,000,000.00	50,002,57 1.00	002,57 1.00
1226193	6/22/23	07/26/2024	3133EPNM	13 AA+	Aaa	AA+	50,000,000.00	5.2600	5.2649	50,000,000.00	0.00	1,132,361.11	50,000,000.00	51,176,922.50	1,176,922.50
FED HM LM	N BK BD / J	EFFERIES & C	OMPANY												
1231337	7/28/23	07/29/2024	3130AWRQ	25 AA+	Aaa	NR	50,000,000.00	5.4300	5.4298	50,000,000.00	0.00	1,153,875.00	50,000,000.00	50,044,750.00	44,750.00
FED FARM	CR BK / UB	BS FINANCIAL	SERVICES	;											
1230093	7/20/23	07/30/2024	3133EPQW	/8 AA+	Aaa	AA+	50,000,000.00	5.3000	5.3018	50,000,000.00	0.00	1,111,527.78	50,000,000.00	50,009,000.00	9,000.00
FED FARM	CR BK / UE	BS FINANCIAL	SERVICES	;											
1230094	7/20/23	07/30/2024	3133EPQW		Aaa	AA+	50,000,000.00	5.3000	5.3018	50,000,000.00	0.00	1,111,527.78	50,000,000.00	50,009,000.00	9,000.00
		BS FINANCIAL					50 000 000 00	5 2020	5 2010	50 000 000 00			50 000 000 00	50 000 000 00	
1230095	7/20/23	07/30/2024	3133EPQW	/8 AA+	Aaa	AA+	50,000,000.00	5.3000	5.3018	50,000,000.00	0.00	1,111,527.78	50,000,000.00	50,009,000.00	9,000.00
1221553	5/18/23	<b>TN FINANCIA</b> 08/02/2024	L 3130AW5F3	3 44+	Aaa	NR	50,000,000.00	4.6800	4.6853	50,000,000.00	0.00	279,500.00	50,000,000.00	50,185,396.50	185,396.50
		TN FINANCIA		5 741	Add	NIX.	50,000,000.00	1.0000	1.0055	50,000,000.00	0.00	275,500.00	30,000,000.00	50,105,550.50	105,550.50
1221554	5/18/23	08/02/2024	- 3130AW5F3	3 AA+	Aaa	NR	50,000,000.00	4.6800	4.7037	49,989,377.50	5,458.10	279,500.00	49,994,835.60	50,185,396.50	190,560.90
FED FARM	CR BK / UE	<b>BS FINANCIAL</b>	SERVICES	;											
1221706	5/19/23	08/07/2024	3133EPKR5	5 AA+	Aaa	AA+	50,000,000.00	4.7000	4.7057	50,000,000.00	0.00	940,000.00	50,000,000.00	50,855,261.00	855,261.00
FED FARM	CR BK / UE	BS FINANCIAL	SERVICES	;											
1221707	5/19/23	08/07/2024	3133EPKR5	5 AA+	Aaa	AA+	50,000,000.00	4.7000	4.7057	50,000,000.00	0.00	940,000.00	50,000,000.00	50,855,261.00	855,261.00
FED FARM	CR BK / UE	BS FINANCIAL	SERVICES	;											
1221708	5/19/23	08/09/2024	3133EPKS3	3 AA+	Aaa	AA+	50,000,000.00	4.7000	4.7057	50,000,000.00	0.00	926,944.44	50,000,000.00	50,841,471.50	841,471.50
FED FARM		BS FINANCIAL													
1221709	5/19/23	08/09/2024	3133EPKS3	3 AA+	Aaa	AA+	50,000,000.00	4.7000	4.7057	50,000,000.00	0.00	926,944.44	50,000,000.00	50,841,471.50	841,471.50
FED HM LM	N BK BD / F	TN FINANCIA	L												29

As of 31-Dec-2023

Run Date: 03-Jan-2024 02:18:40 PM

Print Date: 03-Jan-2024

As at date: 03-Jan-2024 48784

# Investment Inventory with Market Value by Entity & Instrument

Page 8 of 20 User: SNong

\* Market values provided by Bloomberg & Northern Trust

Deal No.	Settle Date	Maturity Date	CUSIP	S&P	Moo	dys Fitch	Face Value	Coupon	Purchase Yield	Capital	Capital Accrual	Interest Accrual	Book Value	Market Value *	Unrealized Gain/(Loss)
Issuer / B	roker														
UNITE	D STATES	S DOLLAR													
Extend	<u>ed Fund</u>														
GOVERN	MENT AGE	NCY													
GOVT	AGENCY-F	IX-30/360													
1226385	6/23/23	08/12/2024	3130AWHR4	AA+	Aaa	NR	50,000,000.00	5.2600	5.2658	50,000,000.00	0.00	58,444.44	50,000,000.00	50,216,408.50	216,408.50
	N BK BD / R														
1221710	5/19/23	08/15/2024	3130AW5Y2	AA+	Aaa	NR	50,000,000.00	4.7450	4.7508	50,000,000.00	0.00	896,277.78	50,000,000.00	50,815,401.50	815,401.50
FED HM LI	5/19/23	08/16/2024	3130AW6D7	AA+	Aaa	NR	50,000,000.00	4.7450	4.7508	50,000,000.00	0.00	889,687.50	50,000,000.00	50,808,484.50	808,484.50
		ITIGROUP GL			Add	NIX	50,000,000.00	1.7450	1.7500	30,000,000.00	0.00	009,007.50	50,000,000.00	30,000,404.30	000,101.30
1221712	5/19/23	08/16/2024	3130AW6B1		Aaa	NR	50,000,000.00	4.7450	4.7508	50,000,000.00	0.00	889,687.50	50,000,000.00	50,808,484.50	808,484.50
FED HM LI	N BK BD / R	вс													
1222124	5/23/23	08/20/2024	3130AWA26	AA+	Aaa	NR	50,000,000.00	4.8000	4.8059	50,000,000.00	0.00	873,333.33	50,000,000.00	50,807,652.50	807,652.50
FED HM LI	N BK BD / G	REAT PACIFIC	SECURITI	ES											
1230087	7/20/23	08/22/2024	3130AWP95	AA+	Aaa	NR	50,000,000.00	5.2850	5.2898	50,000,000.00	0.00	946,895.83	50,000,000.00	50,021,750.00	21,750.00
	N BK BD / R														
1222125	5/23/23	08/26/2024	3130AWA59	AA+	Aaa	NR	50,000,000.00	4.7900	4.7958	50,000,000.00	0.00	831,597.22	50,000,000.00	50,761,299.50	761,299.50
1222697	5/26/23	08/30/2024	L 3130AWAY6	AA+	Aaa	NR	50,000,000.00	4.9050	4.9108	50,000,000.00	0.00	238,437.50	50,000,000.00	50,208,879.00	208,879.00
		BS FINANCIA			Add		50,000,000.00	1.5050	1.9100	50,000,000.00	0.00	230,137.30	50,000,000.00	30,200,075.00	200,075.00
1222893	5/30/23	09/03/2024	3130AWBX7		Aaa	NR	50,000,000.00	5.0900	5.0966	50,000,000.00	0.00	834,194.44	50,000,000.00	50,856,904.00	856,904.00
FED FARM	CR BK / UB	S FINANCIAL	SERVICES												
1224319	6/9/23	09/09/2024	3133EPMN2	AA+	Aaa	AA+	50,000,000.00	5.0800	5.0866	50,000,000.00	0.00	790,222.22	50,000,000.00	50,782,675.00	782,675.00
FED FARM	CR BK / UB	S FINANCIAL	SERVICES												
1224475	6/9/23	09/09/2024	3133EPMN2	AA+	Aaa	AA+	50,000,000.00	5.0800	5.0866	50,000,000.00	0.00	790,222.22	50,000,000.00	50,782,675.00	782,675.00
	CR BK / RB														
1224269	6/8/23	09/10/2024	3133EPMK8	AA+	Aaa	AA+	50,000,000.00	5.0600	5.0665	50,000,000.00	0.00	780,083.33	50,000,000.00	50,790,451.00	790,451.00
1224317	6/9/23	09/10/2024	3130AWEG1	AA+	Aaa	NR	50,000,000.00	5.0800	5.0866	50,000,000.00	0.00	783,166.67	50,000,000.00	50,823,327.00	823,327.00
	N BK BD / R		5150,11201	,,,,,	100		50,000,000,000	510000	510000	50,000,000,000	0.00	, 05,100,00	50,000,000,000	56,625,527,666	020,027,000
1226904	6/27/23	09/13/2024	3130AWJE1	AA+	Aaa	NR	50,000,000.00	5.2200	5.2270	50,000,000.00	0.00	783,000.00	50,000,000.00	50,874,559.00	874,559.00
FED HM LI	N BK BD / R	вс													
1226905	6/27/23	09/13/2024	3130AWJE1	AA+	Aaa	NR	50,000,000.00	5.2200	5.2270	50,000,000.00	0.00	783,000.00	50,000,000.00	50,874,559.00	874,559.00
FED HM LI	N BK BD / F	IN FINANCIA	L												
1227163	6/28/23	09/13/2024	3130AWJL5		Aaa	NR	50,000,000.00	5.2500	5.2567	50,000,000.00	0.00	21,875.00	50,000,000.00	50,240,526.50	240,526.50
FED HM LI		BS FINANCIA												~	0
1226903	6/27/23	09/23/2024	3130AWJD3	AA+	Aaa	NR	50,000,000.00	5.2000	5.2069	50,000,000.00	0.00	707,777.78	50,000,000.00	50,809,253.50 3	0 809,253.50

No.         Date         Date         Date         Date         Date         Curpon         Yale         Corpon         Accrual         Accrual         Book Value         Value*         Gain/           Issuer / Broker	Print Date: 03-			м			т	nvoctmont									
Art mark       Table 3		03-Jan-2024						Investment	плец	ory with <b>r</b>	Market Value I	by Entity & Ir	nstrument				
As of 31-Dec-2023         **Material point data provided by the provid	As at uate. US	02 1 2024														<b>C</b> 11	
Deal       Deal       Maturity       Deal       Output       Pace       Output       Pace       Output       Capital       Capital       Capital       Accrual       Note       Market	4070/		4						1	As of 31	-Dec-2023			* M			
No.DateDateCusTPSaMoodyFitchValueCusDnValueCapTaAccrualBook ValueBook ValueValue*Gain/AccrualAccrualAccrualAccrualBook ValueWoleyGain/AccrualAccrualAccrualBook ValueWoleyGain/AccrualAccrualAccrualAccrualBook ValueWoleyGain/Book ValueValue* <td ro<="" th=""><th>48784</th><th>84</th><th></th><th></th><th></th><th></th><th></th><th></th><th></th><th></th><th></th><th></th><th></th><th>* Market values pro</th><th>Svided by Bioomberg &amp; N</th><th>orthern Trusc</th></td>	<th>48784</th> <th>84</th> <th></th> <th>* Market values pro</th> <th>Svided by Bioomberg &amp; N</th> <th>orthern Trusc</th>	48784	84												* Market values pro	Svided by Bioomberg & N	orthern Trusc
Normal StatesSolution States <td colspan<="" th=""><th></th><th></th><th>-</th><th>CUSIP</th><th>S&amp;P</th><th>Mood</th><th>lys Fitch</th><th></th><th>Coupon</th><th></th><th>Capital</th><th>-</th><th></th><th>Book Value</th><th></th><th>Unrealized Gain/(Loss)</th></td>	<th></th> <th></th> <th>-</th> <th>CUSIP</th> <th>S&amp;P</th> <th>Mood</th> <th>lys Fitch</th> <th></th> <th>Coupon</th> <th></th> <th>Capital</th> <th>-</th> <th></th> <th>Book Value</th> <th></th> <th>Unrealized Gain/(Loss)</th>			-	CUSIP	S&P	Mood	lys Fitch		Coupon		Capital	-		Book Value		Unrealized Gain/(Loss)
Extended	Issuer / Broker	r															
Cover         Service	UNITED STA	TATES D	DOLLAR														
Set in the set of the set o	Extended Fu	<u>Fund</u>															
Here	GOVERNMENT		CY .														
1223996/29/																	
PED Hu I v Be J event v Actification of Aliana and Aliana	FED HM LN BK BE	BD / UBS	FINANCIAL	SERVICES													
122813       7/2       99/2/202       31304W/2       A+       Aa       NR       50,000,000       5.352       50,000,000       0       755,23.6       50,000,000.0       50,085,195.0       6863         FED H L V EV EVENS         122737       6/2/3       10/0/202       31304W/3       A+       Aa       NR       50,000,000       5.250       5.236       50,000,000.0       0.00       14,513.9       50,000,000.0       50,014,173.50       149         122737       6/29/3       10/07/202       31304W/3       A+       Aa       NR       50,000,000.0       5.210       5.216       50,000,000.0       0.00       14,513.9       50,000,000.0       50,156,49.00       156         FED H L V EV E	1227369 6/29/2	29/23 0	09/26/2024	3130AWJU5	AA+	Aaa	NR	50,000,000.00	5.2500	5.2571	50,000,000.00	0.00	692,708.33	50,000,000.00	50,817,064.50	817,064.50	
FED HU Lb FJFIES 8 C/J       3130/WG3       A+       Aa       NR       50,000,0000       5.250       5.236       50,000,0000       0.00       14,513.89       50,000,000.00       50,149,73.50       145         FED HU Lb FJFIENACULI       FU       FU <td>FED HM LN BK BC</td> <td>BD / GREA</td> <td>AT PACIFIC</td> <td>SECURITI</td> <td>s</td> <td></td>	FED HM LN BK BC	BD / GREA	AT PACIFIC	SECURITI	s												
122737       10/2/224       3130/W23       A+       Aa       NR       50,000,0000       5.250       5.216       50,000,0000       14,51.39       50,000,000.00       50,149,173.50       149         122737       6/29/3       10/07/24       3130/WK4       A+       Aa       NR       50,000,000.00       5.2164       50,000,000.00       0.00       14,51.39       50,000,000.00       50,015,049.00       50       50       50       50       50,000,000.00       50,000,000.00       50,015,049.00       50       50       50       50,000,000.00       50,010,000.00       50,	1228138 7/5/2	5/23 0	09/26/2024	3130AWKX7	AA+	Aaa	NR	50,000,000.00	5.3450	5.3524	50,000,000.00	0.00	705,243.06	50,000,000.00	50,863,195.00	863,195.00	
FED HN L/S FUNCACION         Second Seco									5 2252	5.0016							
1227373       6/293       10/07/2024       3130AWK1       A+       Aa       NR       50,000,000.00       5.2100       5.2164       50,000,000.00       0.00       14,472.22       50,000,000.00       50,156,049.00       15.000					AA+	Aaa	NR	50,000,000.00	5.2250	5.2316	50,000,000.00	0.00	14,513.89	50,000,000.00	50,149,173.50	149,173.50	
FED HM L> KBC / RE/       1/07/2024       3130 AWPS       A+       Aa       NR       50,000,000.00       5.3173       50,000,000.00       619,500.00       50,000,000.00       50,790,066.00       700         FED HM L> KBC / SCC / Construction       50,000,000.00       5.3173       50,000,000.00       619,500.00       50,000,000.00       50,790,066.00       700       700         1228521       7/723       10/10/204       3130AWL5       A+       Aa       NR       50,000,000.00       54,300       50,000,000.00       0.00       1,312,250.00       50,000,000.00       51,538,266.00       1,538         1228521       7/723       10/10/204       3130AWL5       A+       Aa       NR       50,000,000.00       54,300       50,000,000.00       0.00       1,312,250.00       50,000,000.00       51,538,266.00       1,538         1228521       7/723       10/10/204       3130AWL5       A+       Aa       NR       50,000,000.00       54,300       50,000,000.00       0.00       1,312,250.00       50,000,000.00       51,538,266.00       1,538         1228522       7/723       10/10/204       3130AWL5       A+       Aa       NR       50,000,000.00       54,300       50,000,000.00       1,312,250.00       50,000,000.00					AA+	Aaa	NR	50.000.000.00	5.2100	5.2164	50.000.000.00	0.00	14.472.22	50.000.000.00	50.156.049.00	156,049.00	
123032       7/21/3       10/07/2024       3130AWPS3       A+       Aa       NR       50,000,000.00       5.3173       50,000,000.00       619,500.00       50,000,000.00       50,790,066.00       790         FED HM LW EXE URL SELE URL SELE         1228521       7/7/33       10/10/2024       3130AWLS7       A+       Aa       NR       50,000,000.00       5.4371       50,000,000.00       0.00       1,312,250.00       50,000,000.00       51,538,266.00       1,538         FED HM LW EXE URL SECURICES         1228521       10/10/2024       3130AWLS7       A+       Aa       NR       50,000,000.00       5.4371       50,000,000.00       0.00       1,312,250.00       50,000,000.00       51,538,266.00       1,538         FED HM LW EXE URL SE URL S				5156/41111	,,,,,	100		50,000,000,000	512100	512101	50,000,000,000	0.00	1,,,,,,,,,,,,,,,,,,,,,,,,,,,,,,,,,,,,,,	50,000,000,000	50/150/0 15100	100/010100	
1228521       7/7/23       10/10/2024       3130AWLS7       AA + Aaa       NR       50,000,000.00       5.4300       50,000,000.00       0.00       1,312,250.00       50,000,000.00       51,538,266.00       1,538         FED HM LN BK BD / CASTLE OAK SECURITIES         1228522       7/7/23       10/10/2024       3130AWLS7       AA + Aaa       NR       50,000,000.00       5.4300       50,000,000.00       0.00       1,312,250.00       50,000,000.00       51,538,266.00       1,538         FED HM LN BK BD / CASTLE OAK SECURITIES         FED HM LN BK BD / CASTLE OAK SECURITIES				3130AWPS3	AA+	Aaa	NR	50,000,000.00	5.3100	5.3173	50,000,000.00	0.00	619,500.00	50,000,000.00	50,790,066.00	790,066.00	
FED HM LN BK BD / CASTLE OAK SECURITIES         1228522       7/7/23       10/10/2024       3130AWLS7       A4+       Aaa       NR       50,000,000.00       5.4300       50,000,000.00       0.00       1,312,250.00       50,000,000.00       51,538,266.00       1,538         FED HM LN BK BD / CASTLE OAK SECURITIES       Image: Comparison of the securities of the securit	FED HM LN BK BC	BD / CAST	TLE OAK SEC	CURITIES													
1228522       7/7/23       10/10/2024       3130AWLS7       AA+       Aaa       NR       50,000,000.00       5.4300       5.4371       50,000,000.00       0.00       1,312,250.00       50,000,000.00       51,538,266.00       1,538         FED HM LN BK BD / CASTLE OAK SECURITIES	1228521 7/7/2	7/23 1	10/10/2024	3130AWLS7	AA+	Aaa	NR	50,000,000.00	5.4300	5.4371	50,000,000.00	0.00	1,312,250.00	50,000,000.00	51,538,266.00	1,538,266.00	
FED HM LN BK BD / CASTLE OAK SECURITIES	FED HM LN BK BC	BD / CAST	TLE OAK SEC	CURITIES													
	1228522 7/7/2	7/23 1	10/10/2024	3130AWLS7	AA+	Aaa	NR	50,000,000.00	5.4300	5.4371	50,000,000.00	0.00	1,312,250.00	50,000,000.00	51,538,266.00	1,538,266.00	
1228523 ////23 10/11/2024 31304WM56 AA+ Aaa NR 50,000,000.00 5.4100 5.41/0 50,000,000.00 0.00 1,30/,416.67 50,000,000.00 51,526,978.00 1,526									5 4400	5 4430	50 000 000 00				51 555 659 69		
					AA+	Aaa	NR	50,000,000.00	5.4100	5.41/0	50,000,000.00	0.00	1,307,416.67	50,000,000.00	51,526,978.00	1,526,978.00	
FED HM LN BK BD / CASTLE OAK SECURITIES           1228524         7/7/23         10/11/2024         3130AWM56         AA+         Aaa         NR         50,000,000.00         5.4170         50,000,000.00         0.00         1,307,416.67         50,000,000.00         51,526,978.00         1,526					AA+	Aaa	NR	50.000.000.00	5.4100	5.4170	50,000,000.00	0.00	1.307.416.67	50.000.000.00	51,526,978.00	1,526,978.00	
FANNIE MAE / MORGAN STANLEY_1													,,		- <b>,,</b>	,,	
			_		AA+	Aaa	AA+	4,605,000.00	1.6250	1.4722	4,636,746.13	(26,404.96)	15,797.71	4,610,341.17	4,487,158.05	(123,183.12)	
FANNIE MAE / CITIGROUP GLOBAL MARKETS	FANNIE MAE / CI	CITIGROU	UP GLOBAL	MARKETS													
1056550 2/7/20 10/15/2024 3135G0W66 AA+ Aaa AA+ 5,000,000.00 1.6250 1.4705 5,034,839.55 (28,977.92) 17,152.78 5,005,861.63 4,872,050.00 (133	1056550 2/7/2	7/20 1	10/15/2024	3135G0W66	AA+	Aaa	AA+	5,000,000.00	1.6250	1.4705	5,034,839.55	(28,977.92)	17,152.78	5,005,861.63	4,872,050.00	(133,811.63)	
FANNIE MAE / TD SECURITIES	FANNIE MAE / TC	TD SECUR	RITIES														
1056551 2/7/20 10/15/2024 3135G0W66 AA+ Aaa AA+ 40,000,000.00 1.6250 1.5218 40,185,778.80 (154,522.18) 137,222.22 40,031,256.62 38,976,400.00 (1,054	1056551 2/7/2	7/20 1	10/15/2024	3135G0W66	AA+	Aaa	AA+	40,000,000.00	1.6250	1.5218	40,185,778.80	(154,522.18)	137,222.22	40,031,256.62	38,976,400.00	(1,054,856.62)	
FED HM LN BK BD / RBC																	
					AA+	Aaa	NR	50,000,000.00	5.3000	5.30/2	50,000,000.00	0.00	507,916.67	50,000,000.00	50,688,471.50	688,471.50	
FED FARM CR BK / DAIWA CAPITAL MARKETS           1231335         7/28/23         10/25/2024         3133EPSB2         AA+         50,000,000.00         5.3674         50,000,000.00         0.00         491,333.33         50,000,000.00         50,674,627.50         674					ΔΔ+	<b>A</b> aa	Δ <b>Δ</b> +	50 000 000 00	5 3600	5 3674	50 000 000 00	0.00	491 333 33	50 000 000 00	50 674 627 50	674,627.50	
FED FARM CR BK / JEFFERIES & COMPANY						, 100		55,550,000.00	5.5000	5.557 1	30,000,000	0.00		50,000,000.00	55,57 1,627.50	07 1,027.30	
·		•			AA+	Aaa	AA+	50,000,000.00	5.3700	5.3774	50,000,000.00	0.00	492,250.00	50,000,000.00	50,679,465.00	679,465.00	
FED FARM CR BK / UBS FINANCIAL SERVICES	FED FARM CR BK	BK / UBS F		SERVICES													
1233419 8/14/23 11/05/2024 3133EPTL9 AA+ Aaa AA+ 50,000,000.00 5.2300 5.2371 50,000,000.00 0.00 406,777.78 50,000,000.00 50,564,597.50 564	1233419 8/14/2	14/23 1	11/05/2024	3133EPTL9	AA+	Aaa	AA+	50,000,000.00	5.2300	5.2371	50,000,000.00	0.00	406,777.78	50,000,000.00	50,564,597.50	564,597.50	
FED HM LN BK BD / FTN FINANCIAL 31	FED HM LN BK BC	BD / FTN I	FINANCIAL													31	

Run Date: 03-Jan-2024 02:18:40 PM

Print Date: 03-Jan-2024

As at date: 03-Jan-2024 48784

#### Investment Inventory with Market Value by Entity & Instrument

Page 10 of 20 User: SNong

#### As of 31-Dec-2023

\* Market values provided by Bloomberg & Northern Trust

Deal No.	Settle Date	Maturity Date	CUSIP	S&P	Моо	dys Fitch	Face Value	Coupon	Purchase Yield	Capital	Capital Accrual	Interest Accrual	Book Value	Market Value *	Unrealized Gain/(Loss)
Issuer / E	Broker														
UNITE	D STATE	S DOLLAR	2												
Extend	led Fund														
GOVERN	IMENT AGE	NCY													
GOVT	AGENCY-F	IX-30/360													
1233420	8/14/23	11/07/2024	3130AWVX5	AA+	Aaa	NR	50,000,000.00	5.2450	5.2517	50,000,000.00	0.00	998,006.94	50,000,000.00	51,171,786.00	1,171,786.00
		TN FINANCIA													
1233421	8/14/23	11/07/2024	3130AWVX5		Aaa	NR	50,000,000.00	5.2450	5.2517	50,000,000.00	0.00	998,006.94	50,000,000.00	51,171,786.00	1,171,786.00
		BS FINANCIA													
1234022	8/17/23	11/08/2024	3130AWXK1		Aaa	NR	50,000,000.00	5.3000	5.3072	50,000,000.00	0.00	390,138.89	50,000,000.00	50,579,480.50	579,480.50
FED HM L 1234023	N BK BD / U 8/17/23	IBS FINANCIA 11/08/2024	3130AWXK1		Aaa	NR	50,000,000.00	5.3000	5.3072	50,000,000.00	0.00	390,138.89	50,000,000.00	50,579,480.50	579,480.50
		ISS FINANCIA			Aud		30,000,000.00	5.5000	5.5072	30,000,000.00	0.00	330,130.05	50,000,000.00	30,373,100.30	575,100.50
1234055	8/18/23	11/08/2024	3130AWXP0		Aaa	NR	50,000,000.00	5.3400	5.3474	50,000,000.00	0.00	393,083.33	50,000,000.00	50,582,154.00	582,154.00
FED FARM	1 CR BK / FT	N FINANCIAL													
1234021	8/17/23	11/12/2024	3133EPTY1	AA+	Aaa	AA+	50,000,000.00	5.3200	5.3273	50,000,000.00	0.00	362,055.56	50,000,000.00	50,562,916.00	562,916.00
FED HM L	N BK BD / R	BC													
1234989	8/24/23	11/19/2024	3130AWZH6	5 AA+	Aaa	NR	50,000,000.00	5.3500	5.3574	50,000,000.00	0.00	312,083.33	50,000,000.00	50,507,619.00	507,619.00
		ASTLE OAK SE													
1234990	8/24/23	11/22/2024	3130AWZF0	AA+	Aaa	NR	50,000,000.00	5.3450	5.3519	50,000,000.00	0.00	942,798.61	50,000,000.00	51,143,881.50	1,143,881.50
		IORGAN STAN													
1235261	8/28/23	11/22/2024	3130AX2R8	AA+	Aaa	NR	50,000,000.00	5.3750	5.3824	50,000,000.00	0.00	291,145.83	50,000,000.00	50,523,506.00	523,506.00
FED HM L 1235259	N BK BD / R 8/28/23	12/13/2024	3130AX2J6	AA+	Aaa	NR	50,000,000.00	5.3200	5.3268	50,000,000.00	0.00	133,000.00	50,000,000.00	50,391,531.50	391,531.50
		REAT PACIFIC			Add	NK	50,000,000.00	5.5200	3.3200	50,000,000.00	0.00	133,000.00	50,000,000.00	30,391,331.30	591,551.50
1235260	8/28/23	12/17/2024	3130AX2K3		Aaa	NR	50,000,000.00	5.3100	5.3166	50,000,000.00	0.00	103,250.00	50,000,000.00	50,366,170.50	366,170.50
FED HM L	N BK BD / M	IORGAN STAN	ILEY												
1235219	8/25/23	12/20/2024	3130AX2E7	AA+	Aaa	NR	50,000,000.00	5.2950	5.3013	50,000,000.00	0.00	80,895.83	50,000,000.00	50,339,379.50	339,379.50
FED HM L	N BK BD / G	REAT PACIFIC		ES											
1235262	8/28/23	01/03/2025	3130AX2V9	AA+	Aaa	NR	50,000,000.00	5.3500	5.3557	50,000,000.00	0.00	913,958.33	50,000,000.00	51,235,318.50	1,235,318.50
FED HM L		REAT PACIFIC	C SECURITI	ES											
1235263	8/28/23	01/03/2025	3130AX2V9	AA+	Aaa	NR	50,000,000.00	5.3500	5.3557	50,000,000.00	0.00	913,958.33	50,000,000.00	51,235,318.50	1,235,318.50
		MORGAN CH							4 997 -						· ···
1155884	1/11/22	01/06/2025	3133ENKS8	AA+	Aaa	AA+	25,000,000.00	1.1250	1.2020	24,943,750.00	37,151.16	136,718.75	24,980,901.16	24,122,125.00	(858,776.16)
1235264	4 CR BK / M 8/28/23	01/08/2025	.EY 3133EPUZ6	AA+	Aaa	AA+	50,000,000.00	5.3600	5.3654	50,000,000.00	0.00	915,666.67	50,000,000.00	51,303,516.00	1,303,516.00
		ORGAN STANL		AAT	744		30,000,000.00	5.5000	3.3034	50,000,000.00	0.00	515,000.07	50,000,000.00	51,503,510.00	1,202,210.00
1235265	8/28/23	01/08/2025	3133EPUZ6	AA+	Aaa	AA+	50,000,000.00	5.3600	5.3654	50,000,000.00	0.00	915,666.67	50,000,000.00	51,303,516.00	32 1,303,516.00
	0, 20, 20	51,00,2025	51552. 020		, 100		20,000,000.00	5.5000	5.555	55,000,000,000	0.00	515,000.07	50,000,000,000	51,505,510.00	- 1,000,010.00

						•	JRANGE			ASUKER-IA					
Run Date:		2024 02:18:40	PM			I	nvestment	t Invent	ory with M	larket Value by	y Entity & Ins	trument		5 44	( <b>2</b> 0
Print Date:	03-Jan-2 03-Jan-2													Page 11 o	
As at date:		2024							As of 31	-Dec-2023			* Maylot values ave	00011	SNong
4	8784												↑ Market values pro	wided by Bloomberg & North	iern Trust
Deal No.	Settle Date	Maturity Date	CUSIP	S&P	Моо	dys Fitch	Face Value	Coupon	Purchase Yield	Capital	Capital Accrual	Interest Accrual	Book Value	Market Value *	Unrealized Gain/(Loss)
Issuer / Bi	roker														
UNITED	STATE	S DOLLAR	2												
Extende	ed Fund														
GOVERN	MENT AGE	NCY													
GOVT /	AGENCY-F	IX-30/360													
FED HM LN	I BK BD / D	EUTSCHE													
1235597	8/29/23	01/10/2025	3130AX3E6	5 AA+	Aaa	NR	50,000,000.00	5.3600	5.3653	50,000,000.00	0.00	908,222.22	50,000,000.00	51,125,923.00	1,125,923.00
FED HM LN	I BK BD / T	D SECURITIE	S												
1236866	9/7/23	01/10/2025	3130AX5T1		Aaa	NR	50,000,000.00	5.3400	5.3459	50,000,000.00	0.00	845,500.00	50,000,000.00	51,146,910.50	1,146,910.50
FED FARM 1239098		TIGROUP GLO			Aaa	AA+	E0 000 000 00	5.3800	5.3869	50,000,000,00	0.00	700 961 11	50,000,000.00	E1 112 412 E0	1 112 412 50
	9/26/23	01/13/2025	3133EPXG5	D AAT	Add	AAT	50,000,000.00	3.3800	3.3009	50,000,000.00	0.00	709,861.11	50,000,000.00	51,112,413.50	1,112,413.50
1235596	8/29/23	01/17/2025	3130AX3C0	) AA+	Aaa	NR	50,000,000.00	5.3600	5.3647	50,000,000.00	0.00	908,222.22	50,000,000.00	51,135,018.00	1,135,018.00
FED HM LN	I BK BD / R	BC													
1236867	9/7/23	01/17/2025	3130AX5S3	AA+	Aaa	NR	50,000,000.00	5.3300	5.3353	50,000,000.00	0.00	843,916.67	50,000,000.00	51,159,695.50	1,159,695.50
FED HM LN	I BK BD / R	BC													
1238075	9/15/23	01/17/2025	3130AXAM0	0 AA+	Aaa	NR	50,000,000.00	5.3050	5.3109	50,000,000.00	0.00	781,013.89	50,000,000.00	51,084,371.50	1,084,371.50
		ITIGROUP GL						5 0750	5 2014			700 004 00		51 050 000 50	4 959 999 59
1239099	9/26/23	01/21/2025	3130AXD96	5 AA+	Aaa	NR	50,000,000.00	5.3750	5.3814	50,000,000.00	0.00	709,201.39	50,000,000.00	51,059,328.50	1,059,328.50
1133939	7/27/21	EFFERIES & C 01/27/2025	3130AN5P1	1 AA+	Aaa	NR	7,750,000.00	0.6400	0.6400	7,750,000.00	0.00	21,217.78	7,750,000.00	7,446,009.43	(303,990.57)
		NY Mellon Ca					,,			, ,		<b>,</b> -	, . ,	, .,	
1134038	7/27/21	01/27/2025	3130AN5P1		Aaa	NR	5,750,000.00	0.6400	0.6400	5,750,000.00	0.00	15,742.22	5,750,000.00	5,524,458.61	(225,541.39)
FED FARM	CR BK / CA	STLE OAK SE	CURITIES												
1238076	9/15/23	01/30/2025	3133EPWH4	4 AA+	Aaa	AA+	50,000,000.00	5.2900	5.2949	50,000,000.00	0.00	778,805.56	50,000,000.00	51,150,399.00	1,150,399.00
		STLE OAK SE													
1238077	9/15/23	01/30/2025	3133EPWH4	4 AA+	Aaa	AA+	50,000,000.00	5.2900	5.2949	50,000,000.00	0.00	778,805.56	50,000,000.00	51,150,399.00	1,150,399.00
		ASTLE OAK S		1 AA+	Aaa	NR	50,000,000.00	E 22E0	E 2202	50,000,000,00	0.00	761 770 92	50,000,000.00	51,075,005.50	1 075 005 50
1238268	9/18/23	01/30/2025 D SECURITIE	3130AXAY4	T AAT	Add	INK	50,000,000.00	5.3250	5.3302	50,000,000.00	0.00	761,770.83	50,000,000.00	51,075,005.50	1,075,005.50
1238270	9/18/23	02/03/2025	3130AXB23	3 AA+	Aaa	NR	50,000,000.00	5.3200	5.3249	50,000,000.00	0.00	761,055.56	50,000,000.00	51,053,756.50	1,053,756.50
		D SECURITIE													-
1238271	9/18/23	02/03/2025	3130AXB23	3 AA+	Aaa	NR	50,000,000.00	5.3200	5.3249	50,000,000.00	0.00	761,055.56	50,000,000.00	51,053,756.50	1,053,756.50
FED HM LN	I BK BD / G	REAT PACIFI	C SECURITI	ES											
1238269	9/18/23	02/07/2025	3130AXB56	5 AA+	Aaa	NR	50,000,000.00	5.3150	5.3196	50,000,000.00	0.00	760,340.28	50,000,000.00	51,080,501.00	1,080,501.00
		TN FINANCIA													
1239394	9/27/23	02/07/2025	3130AXDM	7 AA+	Aaa	NR	50,000,000.00	5.3950	5.4005	50,000,000.00	0.00	704,347.22	50,000,000.00	51,043,998.00	1,043,998.00
FED HM LN	BK BD / F	TN FINANCIA	L											÷	33

Run Date: 03-Jan-2024 02:18:40 PM

Print Date: 03-Jan-2024

As at date: 03-Jan-2024

#### Investment Inventory with Market Value by Entity & Instrument

As of 31-Dec-2023

Page 12 of 20 User: SNong

#### 48784

\* Market values provided by Bloomberg & Northern Trust

Deal No.	Settle Date	Maturity Date	CUSIP	S&P	Моос	dys Fitch	Face Value	Coupon	Purchase Yield	Capital	Capital Accrual	Interest Accrual	Book Value	Market Value *	Unrealized Gain/(Loss)
Issuer / B	roker														
UNITE	D STATE	S DOLLAR													
Extend	ed Fund														
GOVERN	MENT AGE	NCY													
GOVT	AGENCY-F	IX-30/360													
1239395	9/27/23	02/07/2025	3130AXDM7	AA+	Aaa	NR	50,000,000.00	5.3950	5.4005	50,000,000.00	0.00	704,347.22	50,000,000.00	51,043,998.00	1,043,998.00
		BS FINANCIA													
1241615	10/12/23	02/07/2025	3130AXHN1	AA+	Aaa	NR	50,000,000.00	5.3100	5.3163	50,000,000.00	0.00	582,625.00	50,000,000.00	50,881,166.50	881,166.50
FED HM L 1242012	10/16/23	02/10/2025	3130AXJM1	<b>^</b> ^+	<b>A</b> aa	NR	50,000,000.00	5.3300	5.3364	50,000,000.00	0.00	555,208.34	50,000,000.00	50,868,130.00	868,130.00
		D SECURITIES			Auu		50,000,000.00	5.5500	5.5501	50,000,000.00	0.00	555,200.51	50,000,000.00	50,000,150.00	000,130.00
1239837	9/29/23	02/14/2025	3130AXDZ8	AA+	Aaa	NR	50,000,000.00	5.3900	5.3950	50,000,000.00	0.00	688,722.22	50,000,000.00	51,048,029.00	1,048,029.00
FED HM L	N BK BD / T	D SECURITIES	5												
1239838	9/29/23	02/14/2025	3130AXDZ8	AA+	Aaa	NR	50,000,000.00	5.3900	5.3950	50,000,000.00	0.00	688,722.22	50,000,000.00	51,048,029.00	1,048,029.00
FED HM L	N BK BD / F	TN FINANCIA	L												
1241872	10/13/23	02/18/2025	3130AXJ74	AA+	Aaa	NR	50,000,000.00	5.3400	5.3454	50,000,000.00	0.00	578,500.00	50,000,000.00	50,908,712.50	908,712.50
	N BK BD / R														
1241866	10/13/23	02/28/2025	3130AXJG4	AA+	Aaa	NR	50,000,000.00	5.3350	5.3399	50,000,000.00	0.00	577,958.33	50,000,000.00	50,909,368.00	909,368.00
1241867	N BK BD / R 10/13/23	02/28/2025	3130AXJC3	AA+	Aaa	NR	50,000,000.00	5.3400	5.3450	50,000,000.00	0.00	578,500.00	50,000,000.00	50,913,355.00	913,355.00
		ORGAN STANL			Auu		50,000,000.00	5.5100	3.5150	50,000,000.00	0.00	570,500.00	50,000,000.00	50,515,555.00	515,555.00
1241868	10/13/23	02/28/2025	3133EPYV1	AA+	Aaa	AA+	50,000,000.00	5.3200	5.3249	50,000,000.00	0.00	576,333.33	50,000,000.00	50,998,083.50	998,083.50
FED FARM	I CR BK / DE	UTSCHE													
1242010	10/16/23	03/04/2025	3133EPYY5	AA+	Aaa	AA+	50,000,000.00	5.3100	5.3146	50,000,000.00	0.00	553,125.00	50,000,000.00	50,980,227.00	980,227.00
FED HM L	N BK BD / D	EUTSCHE													
1242474	10/18/23	03/07/2025	3130AXKH0	AA+	Aaa	NR	50,000,000.00	5.3750	5.3797	50,000,000.00	0.00	544,965.28	50,000,000.00	50,966,143.00	966,143.00
		SECURITIES													
1242191	10/17/23	03/10/2025	3133EPZD0	AA+	Aaa	AA+	50,000,000.00	5.3200	5.3200	50,002,799.00	(411.78)	546,777.78	50,002,387.22	50,993,143.00	990,755.78
<b>FED FARM</b> 1242192	1 CR BK / TD 10/17/23	03/10/2025	3133EPZD0	AA+	Aaa	AA+	50,000,000.00	5.3200	5.3200	50,002,799.00	(411.78)	546,777.78	50,002,387.22	50,993,143.00	990,755.78
		ITIGROUP GL			Auu		50,000,000.00	5.5200	5.5200	50,002,755.00	(111.70)	510,77.70	50,002,507.22	50,555,115.00	556,755.76
1242477	10/18/23	03/10/2025	3130AXKL1		Aaa	NR	50,000,000.00	5.3650	5.3694	50,000,000.00	0.00	543,951.39	50,000,000.00	50,988,271.50	988,271.50
FED HM L	N BK BD / C	ASTLE OAK SE	CURITIES												
1242475	10/18/23	03/14/2025	3130AXKJ6	AA+	Aaa	NR	50,000,000.00	5.3550	5.3588	50,000,000.00	0.00	542,937.50	50,000,000.00	51,019,915.00	1,019,915.00
FED HM L	N BK BD / M	IORGAN STAN	LEY												
1242672	10/19/23	03/14/2025	3130AXLA4	AA+	Aaa	NR	50,000,000.00	5.3900	5.3941	50,000,000.00	0.00	539,000.00	50,000,000.00	51,036,775.50	1,036,775.50
		IORGAN STAN												-	
1242673	10/19/23	03/14/2025	3130AXLA4	AA+	Aaa	NR	50,000,000.00	5.3900	5.3941	50,000,000.00	0.00	539,000.00	50,000,000.00	51,036,775.50	34 1,036,775.50

						,	JRANGE			ASURER-1/		UK			
Run Date:		2024 02:18:40	PM			Iı	nvestment	Invent	ory with N	1arket Value b	y Entity & Ins	trument			
Print Date:	03-Jan-2													Page 13	
As at date:	03-Jan-2	2024						1	As of 31	-Dec-2023					SNong
4	18784												* Market values pro	vided by Bloomberg & Nort	hern Trust
Deal No.	Settle Date	Maturity Date	CUSIP	S&P	Моос	dys Fitch	Face Value	Coupon	Purchase Yield	Capital	Capital Accrual	Interest Accrual	Book Value	Market Value *	Unrealized Gain/(Loss)
Issuer / B	roker														
UNITED	STATE	S DOLLAR	l												
Extend	ed Fund														
GOVERNI	MENT AGE	NCY													
GOVT /	AGENCY-F	IX-30/360													
FED HM LN	N BK BD / F	TN FINANCIA	L												
1242476	10/18/23	03/17/2025	3130AXKM	9 AA+	Aaa	NR	50,000,000.00	5.3600	5.3637	50,000,000.00	0.00	543,444.44	50,000,000.00	50,949,104.50	949,104.50
FED HM LN	N BK BD / G	REAT PACIFI	C SECURITI	IES											
1242674	10/19/23	03/24/2025	3130AXLC0	AA+	Aaa	NR	50,000,000.00	5.3800	5.3831	50,000,000.00	0.00	538,000.00	50,000,000.00	50,983,128.00	983,128.00
FED FARM	CR BK / UE	S FINANCIAL	SERVICES												
1242670	10/19/23	03/28/2025	3133EPZP3	3 AA+	Aaa	AA+	50,000,000.00	5.3800	5.3826	50,000,000.00	0.00	538,000.00	50,000,000.00	51,062,004.50	1,062,004.50
FED FARM	CR BK / UE	S FINANCIAL	SERVICES												
1242671	10/19/23	03/28/2025	3133EPZP3	3 AA+	Aaa	AA+	50,000,000.00	5.3800	5.3826	50,000,000.00	0.00	538,000.00	50,000,000.00	51,062,004.50	1,062,004.50
	CR BK / RE														
1242730	10/20/23	04/07/2025	3133EPZR9	Ə AA+	Aaa	AA+	50,000,000.00	5.3600	5.3617	50,000,000.00	0.00	528,555.55	50,000,000.00	51,064,096.50	1,064,096.50
FED FARM 1242731	CR BK / RE 10/20/23	04/07/2025	3133EPZR9	ə aa+	Aaa	AA+	50,000,000.00	5.3600	5.3617	50,000,000.00	0.00	528,555.55	50,000,000.00	51,064,096.50	1,064,096.50
		N FINANCIAL			Add		50,000,000.00	5.5000	5.5017	50,000,000.00	0.00	520,555.55	50,000,000.00	51,007,050.50	1,004,090.30
1242733	10/20/23	04/10/2025	3133EPZT5	5 AA+	Aaa	AA+	50,000,000.00	5.3600	5.3613	50,000,000.00	0.00	528,555.56	50,000,000.00	51,071,535.50	1,071,535.50
	N BK BD / R													.,.,.	,- ,
1245006	11/6/23	04/10/2025	3130AXR26	5 AA+	Aaa	NR	50,000,000.00	5.0750	5.0778	50,000,000.00	0.00	387,673.61	50,000,000.00	50,717,550.50	717,550.50
FED HM LM	N BK BD / F	TN FINANCIA	L												
1245166	11/7/23	04/11/2025	3130AXRE0	0 AA+	Aaa	NR	50,000,000.00	5.0950	5.0977	50,000,000.00	0.00	382,125.00	50,000,000.00	50,728,125.00	728,125.00
FED HM LM	N BK BD / F	TN FINANCIA	L												
1245167	11/7/23	04/11/2025	3130AXRE0	0 AA+	Aaa	NR	50,000,000.00	5.0950	5.0977	50,000,000.00	0.00	382,125.00	50,000,000.00	50,728,125.00	728,125.00
FED FARM	CR BK / FT	N FINANCIAL													
1242732	10/20/23	04/15/2025	3133EPZS7	7 AA+	Aaa	AA+	50,000,000.00	5.3600	5.3607	50,000,000.00	0.00	528,555.56	50,000,000.00	51,084,036.50	1,084,036.50
FED HM LN	N BK BD / C	ITIGROUP GL	OBAL MARI	KETS											
1245443	11/8/23	04/21/2025	3130AXRT7	7 AA+	Aaa	NR	50,000,000.00	5.1100	5.1120	50,000,000.00	0.00	376,152.78	50,000,000.00	50,697,288.00	697,288.00
	N BK BD / R														
1245441	11/8/23	04/25/2025	3130AXRU4	4 AA+	Aaa	NR	50,000,000.00	5.1050	5.1065	50,000,000.00	0.00	375,784.72	50,000,000.00	50,717,763.50	717,763.50
	N BK BD / R		21204.45.		4.0-	ND	F0 000 000 C0	F 1050	F 1005	50,000,000,00	0.00	275 704 72	50.000.000.00	F0 717 702 F0	
1245442	11/8/23	04/25/2025	3130AXRU4	4 AA+	Ааа	NR	50,000,000.00	5.1050	5.1065	50,000,000.00	0.00	375,784.72	50,000,000.00	50,717,763.50	717,763.50
FED FARM 1246109	CR BK / BA	05/05/2025	3133EPE43	ς ΛΛ <sub>Τ</sub>	Δa>	AA+	50,000,000.00	5.2500	5.2511	50,000,000.00	0.00	342,708.33	50,000,000.00	50,753,915.00	753,915.00
		SECURITIES		<i>,                                    </i>	Aud	AAT	30,000,000.00	5.2300	J.2J11	30,000,000.00	0.00	JTZ, 100.33	50,000,000.00	50,755,915.00	/55,915.00
1246112	11/14/23	05/07/2025	3133EPE50	) AA+	Aaa	AA+	50,000,000.00	5.2500	5.2509	50,000,000.00	0.00	342,708.33	50,000,000.00	50,759,606.50	759,606.50
		SECURITIES					,-:0,000.00	2.2000		000000	0.00	,. 00100			35
		SECONTIES													

Run Date: 03-Jan-2024 02:18:40 PM

Print Date: 03-Jan-2024

As at date: 03-Jan-2024 48784

## Investment Inventory with Market Value by Entity & Instrument

Page 14 of 20 User: SNong

#### As of 31-Dec-2023

\* Market values provided by Bloomberg & Northern Trust

Deal No.	Settle Date	Maturity Date	CUSIP	S&P	Моо	dys Fitch	Face Value	Coupon	Purchase Yield	Capital	Capital Accrual	Interest Accrual	Book Value	Market Value *	Unrealized Gain/(Loss)
Issuer / E	Broker														
UNITE	D STATE	S DOLLAR	1												
Extend	led Fund														
GOVERN	IMENT AGE	NCY													
GOVT	AGENCY-F	IX-30/360													
1246113	11/14/23	05/07/2025	3133EPE50	AA+	Aaa	AA+	50,000,000.00	5.2500	5.2509	50,000,000.00	0.00	342,708.33	50,000,000.00	50,759,606.50	759,606.50
FED FARM	1 CR BK / TI	<b>SECURITIES</b>													
1246110	11/14/23	05/09/2025	3133EPE68	AA+	Aaa	AA+	50,000,000.00	5.2500	5.2506	50,000,000.00	0.00	342,708.33	50,000,000.00	50,765,329.00	765,329.00
		<b>SECURITIES</b>													
1246111	11/14/23	05/09/2025	3133EPE68		Aaa	AA+	50,000,000.00	5.2500	5.2506	50,000,000.00	0.00	342,708.33	50,000,000.00	50,765,329.00	765,329.00
FED HM L 1250557		IBS FINANCIA				NR	50 000 000 00	4 (500	4 (52)	50 000 000 00	0.00	02.050.22	50,000,000,00	50 050 000 00	50.000.00
	12/18/23	05/12/2025	3130AY7B6	AA+	Aaa	NK	50,000,000.00	4.6500	4.6531	50,000,000.00	0.00	83,958.33	50,000,000.00	50,050,000.00	50,000.00
1250947	12/20/23	<b>TN FINANCIA</b> 05/12/2025	3130AYAR7	AA+	Aaa	NR	50,000,000.00	4.6700	4.6732	50,000,000.00	0.00	71,347.22	50,000,000.00	49,972,861.00	(27,139.00)
FED HM L	N BK BD / C	ASTLE OAK SE										·			
1250347	12/15/23	05/19/2025	3130AY6D3	AA+	Aaa	NR	50,000,000.00	4.6150	4.6173	50,000,000.00	0.00	102,555.56	50,000,000.00	50,171,560.00	171,560.00
FED HM L	N BK BD / E	NY Mellon Ca	pital Market	:											
1250597	12/19/23	05/23/2025	3130AYAB2	AA+	Aaa	NR	50,000,000.00	4.6700	4.6724	50,000,000.00	0.00	77,833.33	50,000,000.00	49,984,500.00	(15,500.00)
FED HM L	N BK BD / E	NY Mellon Ca	pital Market	:											
1250600	12/19/23	05/23/2025	3130AYAB2	AA+	Aaa	NR	50,000,000.00	4.6700	4.6724	50,000,000.00	0.00	77,833.33	50,000,000.00	49,984,500.00	(15,500.00)
FED HM L	N BK BD / C	ITIGROUP GL	OBAL MARK	ETS											
1250948	12/20/23	06/06/2025	3130AYAT3		Aaa	NR	50,000,000.00	4.6500	4.6513	50,000,000.00	0.00	71,041.67	50,000,000.00	49,988,083.50	(11,916.50)
		ITIGROUP GL													
1250949	12/20/23	06/06/2025	3130AYAT3		Aaa	NR	50,000,000.00	4.6500	4.6513	50,000,000.00	0.00	71,041.67	50,000,000.00	49,988,083.50	(11,916.50)
1250722	12/19/23	06/09/2025	3130AYA89		Aaa	NR	50,000,000.00	4.6550	4.6559	50,000,000.00	0.00	77,583.33	50,000,000.00	50,201,813.00	201,813.00
		REAT PACIFIC			Add	INIX	50,000,000.00	4.0550	4.0555	50,000,000.00	0.00	77,505.55	50,000,000.00	50,201,015.00	201,013.00
1250592	12/19/23	06/10/2025	3130AYA97		Aaa	NR	50,000,000.00	4.6550	4.6558	50,000,000.00	0.00	77,583.33	50,000,000.00	50,202,027.50	202,027.50
FED HM L	N BK BD / G	REAT PACIFIC	C SECURITI	ES											
1250596	12/19/23	06/10/2025	3130AYA97	AA+	Aaa	NR	50,000,000.00	4.6550	4.6558	50,000,000.00	0.00	77,583.33	50,000,000.00	50,202,027.50	202,027.50
FED HM L	N BK BD / G	REAT PACIFIC	C SECURITI	ES											
1118839	6/16/21	06/16/2025	3130AMSD5	AA+	Aaa	NR	25,000,000.00	0.6300	0.6300	25,000,000.00	0.00	6,562.50	25,000,000.00	23,690,171.00	(1,309,829.00)
FANNIE N	1AE / DAIW	A CAPITAL MA	RKETS												
1105176	3/8/21	08/25/2025	3135G05X7	AA+	Aaa	AA+	25,000,000.00	0.3750	0.7622	24,575,925.00	267,322.95	32,812.50	24,843,247.95	23,409,375.00	(1,433,872.95)
	MAC / TD S														
1104040	2/26/21	09/23/2025	3137EAEX3		Aaa	AA+	10,000,000.00	0.3750	0.7054	9,851,527.20	92,401.11	10,208.33	9,943,928.31	9,340,000.00	(603,928.31)
							F0 000 000 CT	F / 250	5 1353	50.000.000.00			50.000.000.00	F0 (15 000 00	26
1241228	10/10/23	10/10/2025	3133EPYK5	AA+	Aaa	AA+	50,000,000.00	5.1250	5.1250	50,000,000.00	0.00	576,562.50	50,000,000.00	50,616,000.00	36 616,000.00

							UNANGL			EASURER-I					
Run Date:		2024 02:18:40 I	PM				Investment	Invent	ory with	Market Value I	by Entity & Ir	strument			
rint Date:	03-Jan-2													5	L5 of 20
s at date:	03-Jan-2	:024							As of 3	1-Dec-2023				User	
4	8784												* Market values	provided by Bloomberg & N	orthern Trust
Deal No.	Settle Date	Maturity Date	CUSIP	S&P	Моос	lys Fitch	Face Value	Coupon	Purchase Yield	Capital	Capital Accrual	Interest Accrual	Book Value	Market Value *	Unrealized Gain/(Loss)
ssuer / Bi	roker														
JNITED	STATE	S DOLLAR	2												
Extend	ed Fund														
GOVERNI	MENT AGE	NCY													
		IX-30/360													
		REAT PACIFI	C SECURITI	ES											
134091	7/28/21	10/28/2025	3130ANB74	4 AA+	Aaa	NR	20,000,000.00	0.8000	0.8000	20,000,000.00	0.00	68,000.00	20,000,000.00	18,774,408.80	(1,225,591.20)
ANNIE M	AE / MORG	AN STANLEY	_1												
104586	3/3/21	11/07/2025	3135G06G	3 AA+	Aaa	AA+	50,000,000.00	0.5000	0.7129	49,511,000.00	295,606.89	37,500.00	49,806,606.89	46,612,500.00	(3,194,106.89)
ED FARM	CR BK / FT	N FINANCIAL													
148918	11/17/21	11/17/2025	3133ENEG	1 AA+	Aaa	AA+	25,000,000.00	1.0500	1.0900	24,960,963.44	20,711.06	32,083.33	24,981,674.50	23,508,375.00	(1,473,299.50)
ED FARM	CR BK / GR	EAT PACIFIC	SECURITI	ES											
148919	11/17/21	11/17/2025	3133ENEG	1 AA+	Aaa	AA+	25,000,000.00	1.0500	1.0902	24,960,750.00	20,824.31	32,083.33	24,981,574.31	23,508,375.00	(1,473,199.31)
ubtotal fo	or GOVT AG	ENCY-FIX-30	/360:				8,601,605,000.00	4.8371	4.8416	8,601,577,804.83	(370,946.77)	96,662,809.04	8,601,206,858.06	8,696,973,916.89	95,767,058.82
GOV'T	AGY - CAL	LABLE													
		PACIFIC SEC													
091737	11/16/20	08/16/2024	3135GA3K	5 AA+	Aaa	AA+	15,000,000.00	0.3700	0.3700	15,000,000.00	0.00	20,812.50	15,000,000.00	14,587,335.45	(412,664.55)
		PACIFIC SEC			4		15 000 000 00	0.4550	0.4550	15 000 000 00	0.00	22 500 22	15 000 000 00	14 579 402 25	(421 506 75
	8/27/20	08/27/2024	3136G4Y72	2 AA+	Aaa	AA+	15,000,000.00	0.4550	0.4550	15,000,000.00	0.00	23,508.33	15,000,000.00	14,578,403.25	(421,596.75)
084332	9/18/20	T PACIFIC SE 09/20/2024	3134GWUF	1 AA+	Aaa	AA+	20,000,000.00	0.4000	0.4000	20,000,000.00	0.00	22,444.44	20,000,000.00	19,365,518.40	(634,481.60)
		REAT PACIFI			, luu	,,,,,	20,000,000,000	011000	011000	20,000,000,000	0.00		20,000,000,000	15,505,510115	(00.1)101100
104043	2/26/21	02/26/2025	3130ALG73		Aaa	NR	20,000,000.00	0.4600	0.4600	20,000,000.00	0.00	31,944.44	20,000,000.00	19,170,346.80	(829,653.20)
ED HM LN	I BK BD / G	REAT PACIFI	C SECURITI	ES											
112120	4/28/21	04/28/2025	3130AM7A	4 AA+	Aaa	NR	20,000,000.00	0.6900	0.6900	20,000,000.00	0.00	24,150.00	20,000,000.00	19,088,628.20	(911,371.80)
ED HM LN	N BK BD / G	REAT PACIFI	C SECURITI	ES											
112327	4/29/21	04/29/2025	3130AMCP	5 AA+	Aaa	NR	40,000,000.00	0.6800	0.6800	40,000,000.00	0.00	46,844.44	40,000,000.00	38,166,887.20	(1,833,112.80)
ED HM LN	I BK BD / G	REAT PACIFI	C SECURITI	IES											
115693	5/24/21	11/24/2025	3130AMHJ	4 AA+	Aaa	NR	15,000,000.00	0.7600	0.7600	15,000,000.00	0.00	11,716.67	15,000,000.00	13,990,149.90	(1,009,850.10)
		REAT PACIFI													
116512	5/28/21	11/28/2025	3130AMQT	2 AA+	Aaa	NR	25,000,000.00	0.7900	0.7900	25,000,000.00	0.00	18,104.17	25,000,000.00	23,319,397.25	(1,680,602.75)
ubtotal fo	or GOV'T AG	Y - CALLABLE	E:				170,000,000.00	0.5984	0.5984	170,000,000.00	0.00	199,524.99	170,000,000.00	162,266,666.45	(7,733,333.55)
ubtotal fo	or GOVERNM	HENT AGENCY	Y:				10,871,605,000.00	3.8365	4.7777	10,785,879,617.32	(370,946.77)	167,304,403.49	10,855,950,740.01	10,942,527,338.34	86,576,598.32
J. S. TRE	ASURIES														
TREAS	URY BILL														
IS TREASU	JRY N/B / C	ITIGROUP G	LOBAL MAR	RKETS											
248616	12/4/23	04/18/2024	912796CX5	5 AA+	Aaa	AA+	50,000,000.00		5.1535	49,026,561.11	0.00	200,413.89	49,026,561.11	49,202,958.50	37 176,397.39

							UKANGE	COU		ASURER-		CIUR			
Run Date:		2024 02:18:40 F	РМ			1	Investment	Invent	tory with	Market Value	by Entity & I	Instrument			16 600
Print Date: As at date:	03-Jan-2 03-Jan-2													_	16 of 20
		-024							As of 31	L-Dec-2023			* Market val	Use	
4	8784												· Market van	ues provided by Bloomberg &	Northern Hust
Deal No.	Settle Date	Maturity Date	CUSIP	S&P	Moody	ys Fitch	Face Value	Coupon	Purchase Yield	Capital	Capital Accrual	Interest Accrual	Book Value	Market Value *	Unrealized Gain/(Loss)
Issuer / Br	oker														
UNITED	STATES	S DOLLAR	2												
<u>Extende</u>	ed Fund														
U. S. TRE	ASURIES														
TREAS	URY BILL														
US TREASU	JRY N/B / J	EFFERIES & C	COMPANY												
1248653	12/5/23	04/18/2024	912796CX5	5 AA+	Aaa	AA+	50,000,000.00		5.1630	49,031,937.50	0.00	193,612.50	49,031,937.50	49,202,958.50	171,021.00
	JRY N/B / C		012706020		4.00		F0 000 000 00		F 1400	40.042.200.00	0.00	105 (11 11	40 042 200 00	40 202 059 50	150 560 61
1248810	12/6/23		912796CX5	5 AA+	Aaa	AA+	50,000,000.00		5.1400	49,043,388.89	0.00	185,611.11	49,043,388.89	49,202,958.50	159,569.61
1249210	12/7/23	04/18/2024	912796CX5	ā AA+	Ааа	AA+	100,000,000.00		5.1200	98,108,444.44	0.00	355,555.56	98,108,444.44	98,405,917.00	297,472.56
Subtotal fo	or TREASUR	Y BILL:					250,000,000.00	0.0000	5.1393	245,210,331.94	0.00	935,193.06	245,210,331.94	246,014,792.50	804,460.56
TREAS		)							012000						
US TREASU	JRY N/B / C	DAIWA CAPIT	AL MARKET	ſS											
1215267	4/5/23	02/15/2024	912828B66	5 AA+	Aaa	AA+	50,000,000.00	2.7500	4.6104	49,218,750.00	669,996.04	519,361.41	49,888,746.04	49,842,773.50	(45,972.54)
	JRY N/B / C		01202000				50 000 000 00	0.2500	0.2405			10 500 55	40,000,000,40		(475,400,00)
1106792	3/18/21	03/15/2024	91282CBR1		Aaa	AA+	50,000,000.00	0.2500	0.3485	49,853,515.63	136,566.86	37,087.91	49,990,082.49	49,516,601.50	(473,480.99)
1108210	3/30/21	03/15/2024	91282CBR1		Aaa	AA+	50,000,000.00	0.2500	0.3350	49,875,000.00	116,443.11	37,087.91	49,991,443.11	49,516,601.50	(474,841.61)
US TREASU	JRY N/B / C	DEUTSCHE													
1108211	3/30/21	03/15/2024	91282CBR1	1 AA+	Aaa	AA+	50,000,000.00	0.2500	0.3350	49,875,000.00	116,443.11	37,087.91	49,991,443.11	49,516,601.50	(474,841.61)
US TREASU	JRY N/B / M	MORGAN STAI	NLEY_1												
1115356	5/20/21	03/15/2024	91282CBR1	I AA+	Aaa	AA+	50,000,000.00	0.2500	0.2820	49,955,078.13	41,694.47	37,087.91	49,996,772.60	49,516,601.50	(480,171.10)
	JRY N/B / C		01202000		4.00		50 000 000 00	0.2500	0 2280		102 696 76	16 140 11	40.095.400.26	40 100 275 00	(076 124 26)
1115357	5/20/21	05/15/2024	91282CCC3	3 AA+	Aaa	AA+	50,000,000.00	0.2500	0.3289	49,882,812.50	102,686.76	16,140.11	49,985,499.26	49,109,375.00	(876,124.26)
1116286	5/27/21	05/15/2024	91282CCC3	3 AA+	Aaa	AA+	50,000,000.00	0.2500	0.3109	49,910,156.25	78,654.72	16,140.11	49,988,810.97	49,109,375.00	(879,435.97)
US TREASU	JRY N/B / J	IP MORGAN C	HASE & CO												
1136679	8/16/21	05/15/2024	91282CCC3	3 AA+	Aaa	AA+	50,000,000.00	0.2500	0.3587	49,851,562.50	128,458.37	16,140.11	49,980,020.87	49,109,375.00	(870,645.87)
US TREASU	JRY N/B / M	MORGAN STAI	NLEY												
1225214	6/15/23	09/15/2024	91282CCX7	7 AA+	Aaa	AA+	50,000,000.00	0.3750	5.2050	47,113,281.25	1,260,575.87	55,631.87	48,373,857.12	48,428,711.00	54,853.88
		TN FINANCIA			4.00		F0 000 000 C0	0.2750	F 3769	47 140 575 05	1 175 005 00	FF (3) (5)	10 315 310 23	40 400 744 60	113 000 55
1228137	7/5/23	09/15/2024	91282CCX7	AA+	Aaa	AA+	50,000,000.00	0.3750	5.3768	47,140,625.00	1,175,085.62	55,631.87	48,315,710.62	48,428,711.00	113,000.38
1228329	7/6/23	10/15/2024	91282CDB4	4 AA+	Aaa	AA+	50,000,000.00	0.6250	5.3527	47,121,093.75	1,103,477.98	66,598.36	48,224,571.73	48,362,304.50	137,732.77
		DAIWA CAPIT											·, ,· ··-		- ,
1228330	7/6/23	11/15/2024	91282CDH1		Aaa	AA+	50,000,000.00	0.7500	5.3313	47,035,156.25	1,065,676.77	48,420.33	48,100,833.02	48,260,742.00	159,908.98
US TREASU	JRY N/B / D	DAIWA CAPIT	AL MARKET	s											38

Run Date: 03-Jan-2024 02:18:40 PM

Print Date: 03-Jan-2024

As at date: 03-Jan-2024 48784

## Investment Inventory with Market Value by Entity & Instrument

Page 17 of 20 User: SNong

#### As of 31-Dec-2023

\* Market values provided by Bloomberg & Northern Trust

Deal No.	Settle Date	Maturity Date	CUSIP	S&P	Моо	dys Fitch	Face Value	Coupon	Purchase Yield	Capital	Capital Accrual	Interest Accrual	Book Value	Market Value *	Unrealized Gain/(Loss)
Issuer / E	Broker														
UNITE	D STATES	S DOLLAR													
Extend	led Fund														
U. S. TRI	EASURIES														
TREAS	SURY BOND	)													
1233577	8/15/23	11/15/2024	91282CDH1	AA+	Aaa	AA+	50,000,000.00	0.7500	5.3361	47,261,718.75	831,050.42	48,420.33	48,092,769.17	48,260,742.00	167,972.83
US TREAS	SURY N/B / I	DAIWA CAPITA	AL MARKET	s											
1248618	12/4/23	05/15/2025	912828XB1	AA+	Aaa	AA+	50,000,000.00	2.1250	4.8836	48,093,750.00	101,089.02	81,730.77	48,194,839.02	48,417,969.00	223,129.98
		BARCLAYS CAP													
1248617	12/4/23	07/15/2025	91282CEY3		Aaa	AA+	50,000,000.00	3.0000	4.7343	48,666,015.63	63,415.22	114,130.43	48,729,430.85	48,925,781.50	196,350.65
1248619	12/4/23	Mizuho Securit 08/15/2025	91282CFE6		Aaa	AA+	50,000,000.00	3.1250	4.6927	48,732,421.88	57,245.46	118,885.87	48,789,667.34	49,016,601.50	226,934.16
		MORGAN STAN			100	,	50,000,000100	511250	10527	10,7 52,121100	57,215110	110,000107		15/010/001100	220,00 1110
1248654	12/5/23	08/15/2025	91282CFE6	AA+	Aaa	AA+	50,000,000.00	3.1250	4.7395	48,697,265.63	56,823.63	114,639.95	48,754,089.26	49,016,601.50	262,512.24
US TREAS	URY N/B / I	MORGAN STAN	ILEY												
1248655	12/5/23	09/15/2025	91282CFK2	AA+	Aaa	AA+	50,000,000.00	3.5000	4.7227	48,966,796.88	42,917.67	129,807.69	49,009,714.55	49,277,344.00	267,629.45
US TREAS	SURY N/B / I	MORGAN STAN	ILEY												
1249205	12/7/23	10/15/2025	91282CFP1	AA+	Aaa	AA+	50,000,000.00	4.2500	4.6360	49,658,203.13	12,603.13	145,150.27	49,670,806.26	49,921,875.00	251,068.74
		JEFFERIES & C													
1249206	12/7/23	01/15/2026	91282CGE5		Aaa	AA+	50,000,000.00	3.8750	4.5337	49,343,750.00	21,306.82	131,623.64	49,365,056.82	49,636,719.00	271,662.18
							50 000 000 00	2 7500	4.4226	10 242 107 50	21 172 00	122.050.02	40 262 260 20		202 514 62
1249263	12/8/23	04/15/2026	91282CGV7	AA+	Aaa	AA+	50,000,000.00	3.7500	4.4336	49,242,187.50	21,172.88	122,950.82	49,263,360.38	49,546,875.00	283,514.62
1249450	12/11/23	05/15/2026	912828R36	AA+	Aaa	AA+	50,000,000.00	1.6250	4.5166	46,708,984.38	78,003.76	46,875.00	46,786,988.14	47,201,172.00	414,183.86
		ID SECURITIE					,,							,,	
1249451	12/11/23	06/15/2026	91282CHH7	AA+	Aaa	AA+	50,000,000.00	4.1250	4.5006	49,558,593.75	10,108.54	95,799.18	49,568,702.29	50,007,812.50	439,110.21
US TREAS	URY N/B / I	DAIWA CAPITA	AL MARKET	s											
1247294	11/22/23	02/15/2028	9128283W8	B AA+	Aaa	AA+	50,000,000.00	2.7500	4.4653	46,724,609.38	84,744.91	149,456.52	46,809,354.29	47,806,640.50	997,286.21
US TREAS	SURY N/B / I	MORGAN STAN	ILEY												
1247300	11/22/23	05/15/2028	9128284N7	AA+	Aaa	AA+	50,000,000.00	2.8750	4.4572	46,818,359.38	77,790.72	157,967.03	46,896,150.10	47,964,844.00	1,068,693.90
		Mizuho Securit													
1247907	11/29/23	11/15/2028	9128285M8	3 AA+	Aaa	AA+	50,000,000.00	3.1250	4.4192	47,144,531.25	51,974.89	141,655.22	47,196,506.14	48,322,265.50	1,125,759.36
	for TREASUR						1,300,000,000.00	1.8702	3.5864	1,262,449,218.80	7,506,006.75	2,541,508.53	1,269,955,225.55	1,272,041,016.00	2,085,790.45
	SURY BOND														
					4-		F0 000 000 00	2 5000	0.2004	53 464 575 55	(2.200.000.50)	F32 007 00	50.007.077.44	10 000 010 5-	(107 B06 6 **
1142901	9/30/21	01/31/2024	9128285Z9	AA+	Aaa	AA+	50,000,000.00	2.5000	0.3604	52,484,375.00	(2,396,999.56)	523,097.83	50,087,375.44	49,889,648.50	(197,726.94)
US TREAS	9/30/21	<b>10 SECURITIE</b> 01/31/2024	<b>S</b> 9128285Z9	AA+	Aaa	AA+	50,000,000.00	2.5000	0.3571	52,488,281.25	(2,400,768.43)	523,097.83	50,087,512.82	49,889,648.50	39 (197,864.32)
1142902	9/30/21	01/31/2024	912828529	AA+	Add	AA+	50,000,000.00	2.5000	0.35/1	52,468,281.25	(2,400,/08.43)	523,097.83	50,087,512.82	49,889,648.50	(197,864.32)

						,	JKANGE			ASURER-1		LIOK			
Run Date:		2024 02:18:40 8	РМ			I	nvestment	: Invent	tory with	Market Value	by Entity & In	nstrument			
Print Date:	03-Jan-2													Page 18	
As at date:	03-Jan-2	2024							As of 31	-Dec-2023				User:	SNong
4	8784												* Market values pro	wided by Bloomberg & Nor	thern Trust
Deal No.	Settle Date	Maturity Date	CUSIP	S&P	Моос	lys Fitch	Face Value	Coupon	Purchase Yield	Capital	Capital Accrual	Interest Accrual	Book Value	Market Value *	Unrealized Gain/(Loss)
Issuer / Br	roker														
UNITED	STATE	S DOLLAR	1												
<u>Extende</u>	ed Fund														
U. S. TRE	ASURIES														
TREAS		D - ME													
US TREASL	JRY N/B / B	BNY Mellon Ca	apital Marko	et											
1142900	9/30/21	07/31/2024	912828Y87	7 AA+	Aaa	AA+	50,000,000.00	1.7500	0.4774	51,789,062.50	(1,422,607.19)	366,168.48	50,366,455.31	49,054,687.50	(1,311,767.81)
US TREASU	JRY N/B / F	FTN FINANCIA	AL.												
1228133	7/5/23	09/30/2024	912828YH7	7 AA+	Aaa	AA+	50,000,000.00	1.5000	5.3569	47,718,750.00	906,456.95	190,573.77	48,625,206.95	48,750,000.00	124,793.05
		BANK OF AME													
1142897	9/30/21	10/31/2024	912828YM6	6 AA+	Aaa	AA+	50,000,000.00	1.5000	0.5496	51,451,171.88	(1,059,728.89)	127,747.25	50,391,442.99	48,654,297.00	(1,737,145.99)
		BARCLAYS CA		c			50.000.000.00	1 5000	5 2214	47 501 705 00	002 404 07	127 747 25	40 404 277 05	40 (54 207 00	170.010.05
1228328	7/6/23	10/31/2024	912828YM6	6 AA+	Aaa	AA+	50,000,000.00	1.5000	5.3311	47,591,796.88	892,481.07	127,747.25	48,484,277.95	48,654,297.00	170,019.05
1157928	JKY N/В/1 1/27/22	02/28/2025	912828ZC7	7 AA+	Ааа	AA+	50,000,000.00	1.1250	1.4116	49,568,359.38	269,392.73	190,075.55	49,837,752.11	48,034,179.50	(1,803,572.61)
		MORGAN STAI			, 60		50,000,000,000	111200	11110	13/200/223120	2007002000	190,075,555	13/03/// 52/11	10,00 (17,5100	(1,000,07,2,017)
1106790	3/18/21	03/31/2025	912828ZF0	D AA+	Aaa	AA+	50,000,000.00	0.5000	0.6542	49,693,359.38	211,985.61	63,524.59	49,905,344.99	47,550,781.50	(2,354,563.49)
US TREASL	JRY N/B / E	BNP PARIBAS													
1108213	3/30/21	03/31/2025	912828ZF0	D AA+	Aaa	AA+	50,000,000.00	0.5000	0.6505	49,703,125.00	204,482.30	63,524.59	49,907,607.30	47,550,781.50	(2,356,825.80)
US TREASU	JRY N/B / I	DEUTSCHE													
1113751	5/10/21	04/30/2025	912828ZL7	7 AA+	Aaa	AA+	50,000,000.00	0.3750	0.5232	49,708,984.38	193,743.00	31,936.81	49,902,727.38	47,333,008.00	(2,569,719.38)
US TREASU	JRY N/B / I	MORGAN STAI	NLEY _1												
1115882	5/25/21	04/30/2025	912828ZL7	7 AA+	Aaa	AA+	50,000,000.00	0.3750	0.5449	49,669,921.88	218,596.30	31,936.81	49,888,518.18	47,333,008.00	(2,555,510.18)
US TREASL															
1113752	5/10/21	06/30/2025	912828ZW		Aaa	AA+	50,000,000.00	0.2500	0.5692	49,347,656.25	416,775.17	343.41	49,764,431.42	46,974,609.50	(2,789,821.92)
US TREASU	JRY N/B / E 5/21/21	06/30/2025	912828ZW		Ааа	AA+	50,000,000.00	0.2500	0.6095	49,271,484.38	463,512.60	343.41	49,734,996.98	46,974,609.50	(2,760,387.48)
		MORGAN STAI		J 747	Add		50,000,000.00	0.2500	0.0095	-5,271,707.50	-05,512.00	575.71		40,974,009.30	(2,700,507.40)
1113753	5/10/21	07/31/2025	91282CAB7	7 AA+	Aaa	AA+	50,000,000.00	0.2500	0.5892	49,292,968.75	442,639.14	52,309.78	49,735,607.89	46,838,867.00	(2,896,740.89)
		CITIGROUP G													
1116055	5/26/21	07/31/2025	91282CAB7		Aaa	AA+	50,000,000.00	0.2500	0.5909	49,296,875.00	437,438.61	52,309.78	49,734,313.61	46,838,867.00	(2,895,446.61)
US TREASU	JRY N/B / I	DAIWA CAPIT	AL MARKET	rs											
1248973	12/6/23	07/31/2025	912828Y79	9 AA+	Aaa	AA+	50,000,000.00	2.8750	4.7169	48,550,781.25	62,487.04	101,562.50	48,613,268.29	48,819,336.00	206,067.71
US TREASU	JRY N/B / I	BANK OF AME	RICA												
1113754	5/10/21	08/31/2025	91282CAJ0	0 AA+	Aaa	AA+	50,000,000.00	0.2500	0.6145	49,226,562.50	474,676.38	42,239.01	49,701,238.88	46,699,219.00	(3,002,019.88)
US TREASU	JRY N/B / I	DEUTSCHE													
1113755	5/10/21	08/31/2025	91282CAJ0	D AA+	Aaa	AA+	50,000,000.00	0.2500	0.6145	49,226,562.50	474,676.38	42,239.01	49,701,238.88	46,699,219.00	(3,002,019.88)
US TREASU	JRY N/B / I	MORGAN STAI	NLEY_1												40

Run Date: 03-Jan-2024 02:18:40 PM

Print Date: 03-Jan-2024

As at date: 03-Jan-2024 48784

#### Investment Inventory with Market Value by Entity & Instrument

Page 19 of 20 User: SNong

#### As of 31-Dec-2023

\* Market values provided by Bloomberg & Northern Trust

Issuer / Brol		Date	CUSIP	S&P	Mood	lys Fitch	Face Value	Coupon	Purchase Yield	Capital	Capital Accrual	Interest Accrual	Book Value	Market Value *	Unrealized Gain/(Loss)
	ker														
UNITED	STATES	5 DOLLAR													
Extended	d Fund														
U. S. TREAS	SURIES														
TREASU		- ME													
1116050	5/26/21	09/30/2025	91282CAM3	AA+	Aaa	AA+	50,000,000.00	0.2500	0.6323	49,181,640.63	489,572.67	31,762.30	49,671,213.30	46,580,078.00	(3,091,135.30)
JS TREASUR	RY N/B / B	NP PARIBAS													
1116051	5/26/21	09/30/2025	91282CAM3	AA+	Aaa	AA+	50,000,000.00	0.2500	0.6323	49,181,640.63	489,572.67	31,762.30	49,671,213.30	46,580,078.00	(3,091,135.30)
US TREASUR															
	5/26/21	09/30/2025	91282CAM3	AA+	Aaa	AA+	50,000,000.00	0.2500	0.6332	49,179,687.50	490,741.11	31,762.30	49,670,428.61	46,580,078.00	(3,090,350.61)
	RY N/B / N 7/23/21	10RGAN STAN 09/30/2025	91282CAM3		Aaa	AA+	50,000,000.00	0.2500	0.6018	49,273,437.50	423,590.69	31,762.30	40 607 028 10	46,580,078.00	(3,116,950.19)
US TREASUR			91282CAM3	AAT	Add	ААТ	50,000,000.00	0.2300	0.0018	49,273,437.30	423,390.09	51,702.50	49,697,028.19	40,300,078.00	(3,110,930.19)
	5/26/21	10/31/2025	91282CAT8	AA+	Aaa	AA+	50,000,000.00	0.2500	0.6605	49,105,468.75	524,894.80	21,291.21	49,630,363.55	46,462,890.50	(3,167,473.05)
US TREASUR	RY N/B / C	EUTSCHE													
1116054	5/26/21	10/31/2025	91282CAT8	AA+	Aaa	AA+	50,000,000.00	0.2500	0.6605	49,105,468.75	524,894.80	21,291.21	49,630,363.55	46,462,890.50	(3,167,473.05)
US TREASUP	RY N/B / M	IORGAN STAN	NLEY _1												
1116285	5/27/21	12/31/2025	91282CBC4	AA+	Aaa	AA+	50,000,000.00	0.3750	0.7266	49,207,031.25	448,199.73	515.11	49,655,230.98	46,353,515.50	(3,301,715.48)
US TREASUR	RY N/B / C	TTIGROUP GL	LOBAL MARI	KETS											
	6/10/21	01/31/2026	91282CBH3	AA+	Aaa	AA+	50,000,000.00	0.3750	0.6825	49,298,828.13	386,554.07	78,464.67	49,685,382.20	46,207,031.50	(3,478,350.70)
US TREASUR															
	6/30/21	01/31/2026	91282CBH3		Aaa	AA+	50,000,000.00	0.3750	0.8080	49,027,343.75	531,014.60	78,464.67	49,558,358.35	46,207,031.50	(3,351,326.85)
	12/7/23	1izuho Securit 03/31/2026	9128286L9		Ааа	AA+	100,000,000.00	2.2500	4.4309	95,250,000.00	140,532.54	153,688.52	95,390,532.54	95,968,750.00	578,217.46
		IORGAN STAN			Add		100,000,000.00	2.2500	1.1505	55,250,000.00	10,552.51	135,000.32	55,556,552.51	55,500,750.00	576,217.10
	12/8/23	04/30/2026	912828654	AA+	Aaa	AA+	100,000,000.00	2.3750	4.4231	95,390,625.00	126,573.23	156,593.41	95,517,198.23	96,128,906.00	611,707.77
US TREASUF	RY N/B / N	ORGAN STAN	NLEY												
1250187 1	12/14/23	06/30/2026	9128287B0	AA+	Aaa	AA+	50,000,000.00	1.8750	4.4455	46,937,500.00	59,338.00	2,575.55	46,996,838.00	47,435,547.00	438,709.00
US TREASUP	RY N/B / M	IORGAN STAN	NLEY												
1249652 1	12/12/23	07/31/2026	912828Y95	AA+	Aaa	AA+	50,000,000.00	1.8750	4.5408	46,722,656.25	68,136.04	50,951.09	46,790,792.29	47,324,219.00	533,426.71
US TREASUR	RY N/B / J	P MORGAN CH	HASE & CO												
	12/14/23	07/31/2026	912828Y95	AA+	Aaa	AA+	50,000,000.00	1.8750	4.4584	46,826,171.88	59,509.28	45,855.98	46,885,681.16	47,324,219.00	438,537.84
		EFFERIES & C					F0 000 000 07	1 2750	4 4220	46 433 643 53	70.244 55	22.007.25	46 202 654 65		100 750 15
	12/14/23	08/31/2026	912828YD6		Aaa	AA+	50,000,000.00	1.3750	4.4330	46,132,812.50	70,241.55	33,997.25	46,203,054.05	46,632,812.50	429,758.45
	9/20/23	07/31/2028	91282CCR0		Aaa	AA+	50,000,000.00	1.0000	4.5231	42,388,671.88	441,422.75	139,945.65	42,830,094.63	43,986,328.00	1,156,233.37
		EFFERIES & C		001	700		50,000,000.00	1.0000		.2,300,07 1.00	111,122.75	100,010.00	12,030,031.03	13,300,320.00	1,150,255.57
	9/20/23	08/31/2028	91282CCV1	AA+	Aaa	AA+	50,000,000.00	1.1250	4.5246	42,542,968.75	425,054.91	159,168.96	42,968,023.66	44,158,203.00	41 1,190,179.34

Run Date:		2024 02:18:40 F	M			Investme	nt Invent	tory wit	h Market Value	by Entity & Iı	nstrument				
Print Date:	03-Jan-												Page 20 o	of 20	
As at date:	03-Jan-3	2024						As of	31-Dec-2023				User:	SNong	
4	18784								51 DCC 2025			* Market values	provided by Bloomberg & Nort	hern Trust	
Deal No.	Settle Date	Maturity Date	CUSIP	S&P	Moodys	Face Fitch Value	Coupon	Purchase Yield	Capital	Capital Accrual	Interest Accrual	Book Value	Market Value *	Unrealized Gain/(Loss)	
Issuer / B	issuer / Broker UNITED STATES DOLLAR														
UNITED STATES DOLLAR															
Extended Fund															
U. S. TRE	ASURIES														
TREAS	URY BONI	D - ME													
US TREAS	URY N/B /	MORGAN STAI	NLEY												
1247906	11/29/23	10/31/2028	91282CDF5	AA+	Aaa A	A+ 50,000,000.0	00 1.3750	4.4251	43,322,265.63	122,561.31	62,328.30	43,444,826.94	44,515,625.00	1,070,798.06	
Subtotal f	or TREASUR	Y BOND - ME	:			1,900,000,000.	00 1.0757	2.0952	1,844,154,296.94	4,211,643.96	3,662,958.44	1,848,365,940.90	1,794,027,345.00	(54,338,595.90)	
Subtotal f	or U. S. TRE	ASURIES:				3,450,000,000.	00 1.2971	2.8777	3,351,813,847.68	11,717,650.71	7,139,660.03	3,363,531,498.39	3,312,083,153.50	(51,448,344.89)	
Total Exte	nded Fund	:				16,525,840,406.3	30 3.2248	4.4471	16,341,928,871.30	11,346,703.94	174,444,063.52	16,423,717,644.70	16,458,845,898.14	35,128,253.43	
Net Asse	t Value (N	AV):												1.002139	
То	otal Inves	tments:				16,525,840,406.30	3.2248	4.4471	16,341,928,871.30	11,346,703.94	174,444,063.52	16,423,717,644.70	16,458,845,898.14	35,128,253.43	

#### **Report Parameters**

Query: Daily Inventory OCTP Settlement Date: not greater than 31 Dec 2023 Entity Name: one of Extended Fund Account Name: one of LAIF - EXTENDED FUND, OC Treasurer Extended Fund, OC Treasurer X FUND MMF Account Number: not one of AIM# 51124, WFB-LAW LIBRARY, TEMPFUND283, GS283, AIM#51104-JWA, MORGAN 283, AIM# 51126, AIM# 51123, AIM# 51121, AIM# 51120, AIM# 51129, AIM# 51127, AIM# 51128, GS FIN TAX FREE-LAD04, GS FIN SQ TX FREE-LAD00, 279138, 4167740661, 26-95598, 4000017830, 276343, 26-95597, 26-95550, 276340

Run Date: 03-Jan-2024 02:20:11 PM

Print Date: 03-Jan-2024

As at date: 03-Jan-2024

#### Investment Inventory with Market Value by Entity & Instrument Non-Pooled Investments

Page 1 of 5

User: SNong

As at date	e: 03-Jan-	2024							As of 3	1-Dec-2023				User:	SNong
4	8788												* Market values p	provided by Bloomberg & No	orthern Trust
Deal No.	Settle Date	Maturity Date	CUSIP	S&P	Mood	ys Fitch	Face Value	Coupon	Purchase Yield	Capital	Capital Accrual	Interest Accrual	Book Value	Market Value *	Unrealized Gain/(Loss)
Issuer /	Broker														
UNITE	ED STATE	S DOLLAF	ł												
100-P	ension P	repaymen	t-CEO												
	REASURIES														
		DAIWA CAPIT	AL MARKET	rs											
1205479	1/24/23	6/15/24	91282CCG4		Aaa	AA+	50,000,000.00	0.2500	4.5170	47,156,250.00	1,914,493.11	5,806.01	49,070,743.11	48,904,297.00	(166,446.11)
US TREA	SURY N/B /	DAIWA CAPIT		rs											
1205594	1/24/23	6/15/24	91282CCG4	4 AA+	Aaa	AA+	50,000,000.00	0.2500	4.5170	47,156,250.00	1,914,493.11	5,806.01	49,070,743.11	48,904,297.00	(166,446.11)
US TREA	SURY N/B /	DAIWA CAPIT	AL MARKE	rs											
1205595	1/24/23	6/15/24	91282CCG4	4 AA+	Aaa	AA+	50,000,000.00	0.2500	4.5170	47,156,250.00	1,914,493.11	5,806.01	49,070,743.11	48,904,297.00	(166,446.11)
US TREA	SURY N/B /	DAIWA CAPIT	AL MARKE	rs											
1205596	1/24/23	6/15/24	91282CCG4	4 AA+	Aaa	AA+	50,000,000.00	0.2500	4.5170	47,156,250.00	1,914,493.11	5,806.01	49,070,743.11	48,904,297.00	(166,446.11)
		DAIWA CAPIT													
1205597	1/24/23	6/15/24	91282CCG		Aaa	AA+	50,000,000.00	0.2500	4.5170	47,156,250.00	1,914,493.11	5,806.01	49,070,743.11	48,904,297.00	(166,446.11)
US TREA 1205598	1/24/23	6/15/24	91282CCG		Aaa	AA+	50,000,000.00	0.2500	4.5170	47,156,250.00	1,914,493.11	5,806.01	49,070,743.11	48,904,297.00	(166,446.11)
		DAIWA CAPIT			Add	201 <sup>+</sup>	50,000,000.00	0.2500	4.5170	47,130,230.00	1,917,795.11	5,000.01	49,070,745.11	40,904,297.00	(100,440.11)
1205599	1/24/23	6/15/24	91282CCG		Aaa	AA+	50,000,000.00	0.2500	4.5170	47,156,250.00	1,914,493.11	5,806.01	49,070,743.11	48,904,297.00	(166,446.11)
		DAIWA CAPIT					,,			, ,	, , ,	.,		-,,	( · · / · · /
1205600	1/24/23	6/15/24	91282CCG4		Aaa	AA+	50,000,000.00	0.2500	4.5170	47,156,250.00	1,914,493.11	5,806.01	49,070,743.11	48,904,297.00	(166,446.11)
US TREA	SURY N/B /	DAIWA CAPIT		rs											
1205601	1/24/23	6/15/24	91282CCG4	4 AA+	Aaa	AA+	50,000,000.00	0.2500	4.5170	47,156,250.00	1,914,493.11	5,806.01	49,070,743.11	48,904,297.00	(166,446.11)
US TREA	SURY N/B /	DAIWA CAPIT		rs											
1205602	1/24/23	6/15/24	91282CCG4	4 AA+	Aaa	AA+	50,000,000.00	0.2500	4.5170	47,156,250.00	1,914,493.11	5,806.01	49,070,743.11	48,904,297.00	(166,446.11)
US TREA	SURY N/B /	DAIWA CAPIT	AL MARKE	rs											
1205603	1/24/23	6/15/24	91282CCG	4 AA+	Aaa	AA+	29,000,000.00	0.2500	4.5170	27,350,625.00	1,110,406.00	3,367.49	28,461,031.00	28,364,492.26	(96,538.74)
Subtotal	for TREASU	RY BOND:					529,000,000.00	0.2500	4.5170	498,913,125.00	20,255,337.10	61,427.59	519,168,462.10	517,407,462.26	(1,760,999.84)
Subtotal	for U. S. TRE	ASURIES:					529,000,000.00	0.2500	4.5170	498,913,125.00	20,255,337.10	61,427.59	519,168,462.10	517,407,462.26	(1,760,999.84)
Total 10	0-Pension Pr	epayment-CE	0:				529,000,000.00	0.2500	4.5170	498,913,125.00	20,255,337.10	61,427.59	519,168,462.10	517,407,462.26	(1,760,999.84)
Net Ass	et Value (N	AV):												_	0.996608
<u>650-C</u>	CCD SER	IES 2017	<u>E</u>												
FUNDS															
		. TREASURY P	ORTFOLIO												
		1/1/23		AAAm	n NR	NR	320,760.28		5.2246	320,760.28			320,760.28	320,760.28	0.00
Subtotal	for FUNDS:						320,760.28		5.2246	320,760.28			320,760.28	320,760.28	43 0.00

Run Date: 03-Jan-2024 02:20:11 PM

Print Date: 03-Jan-2024

As at date: 03-Jan-2024

## Investment Inventory with Market Value by Entity & Instrument

Non-Pooled Investments As of 31-Dec-2023 Page 2 of 5

\* Market values provided by Bloomberg & Northern Trust

User: SNong

#### 48788

Settle Purchase Dea Maturity Face Capital Market Unrealized Interest CUSIP S&P Moodys Fitch Capital Coupon Date Date Yield Value **Book Value** Value \* Gain/(Loss) No. Accrual Accrual Issuer / Broker **UNITED STATES DOLLAR** 650-CCCD SERIES 2017E **GOVERNMENT AGENCY** DISCOUNT NOTES FHLB DISC CORP / FTN FINANCIAL 313384UV9 A-1+ P-1 3,200,000.00 5.2400 3,153,422.22 6,520.89 3,159,943.11 1250556 12/18/23 3/27/24 NR 0.00 3,159,139.10 (804.01) Subtotal for DISCOUNT NOTES: 3,153,422.22 0.00 6,520.89 3,159,943.11 3,159,139.10 (804.01) 3,200,000.00 0.0000 5.2400 GOVT AGENCY-FIX-30/360 FED HM LN BK BD / DEUTSCHE 7/18/18 6/11/27 3130AEFG0 AA+ NR 385,000.00 3.1250 3.1846 383,225.15 1,087.74 668.40 384,312.89 374,129.53 (10,183.37) 967776 Aaa FED FARM CR BK / FTN FINANCIAL 6/15/27 3133EEW89 AA+ 225,000.00 3.1250 2.9561 227,778.98 (1,624.71) 312.50 226,154.27 217,994.63 (8,159.65) 1001372 2/20/19 AA+ Aaa FED FARM CR BK / MORGAN STANLEY 1 1015241 5/16/19 11/12/27 3133EH6M0 AA+ Aaa AA+ 94,000.00 2.8000 2.6533 95,041.52 (567.45) 358.24 94,474.07 89,855.54 (4,618.53) FED HM LN BK BD / CITIGROUP GLOBAL MARKETS 981587 10/12/18 12/10/27 3130AD7C0 AA+ Aaa NR 180,000.00 2.7500 3.4669 169,941.34 5,730.81 288.75 175,672.15 171,448.20 (4,223.95) FED FARM CR BK / FTN FINANCIAL 3133EH3S0 1026648 7/30/19 12/20/27 AA+ Aaa AA+ 137,000.00 2.7300 2.2650 141,840.21 (2,549.93) 114.28 139,290,28 129,997.93 (9,292.35) FED FARM CR BK / MORGAN STANLEY \_1 12/28/27 45,000.00 5.2500 2.8900 53,177.40 (4,457.58) 19.69 48,719.82 46,783.80 3/19/19 31331YLB4 (1,936.02) 1005676 AA+ Aaa AA+ FED FARM CR BK / DEUTSCHE 3133EH7H0 2,000,000.00 2.8750 2.8890 1,997,580.00 1,440.57 26,034.72 1,999,020.57 1,913,180.00 (85,840.57) 938650 1/18/18 1/18/28 AA+ Aaa AA+ FED HM LN BK BD / CASTLE OAK SECURITIES 987151 11/16/18 11/16/28 3130AFFX0 NR 85,000.00 3.2500 3.3680 84,154.25 433.45 345.31 84,587.70 82,673.55 (1,914.15) AA+ Aaa FANNIE MAE / TD SECURITIES 31359MEU3 AA+ 2,002,678.50 11,979.17 1,737,348.69 1,663,627.50 935871 12/29/17 5/15/29 Aaa AA+ 1,500,000.00 6.2500 2.7914 (265,329.81) (73,721.19) FED FARM CR BK / BANK OF AMERICA 3133EH5V1 2.9971 936269 1/3/18 1/3/30 AA+ Aaa AA+ 2.000.000.00 2,9800 1,996,580.00 1,708.42 29,468,89 1.998.288.42 1,861,410.00 (136,878.42) FREDDIE MAC / BARCLAYS CAPITAL 941166 2/2/18 3/15/31 3134A4AA2 AA+ Aaa AA+ 1,500,000.00 6.7500 3.0912 2,088,162.00 (265,127.44) 29,812.50 1,823,034.56 1,750,042.50 (72,992.06) FREDDIE MAC / Mizuho Securities USA Inc 945319 3/1/18 7/15/32 3134A4KX1 AA+ Aaa AA+ 2,000,000.00 6.2500 3.2042 2,697,120.00 (282,943.95) 57,638.89 2,414,176.05 2,321,150.00 (93,026.05) FED FARM CR BK / MORGAN STANLEY 948858 3/22/18 7/19/32 3133EA5P9 AA+ Aaa AA+ 255,000.00 3.0500 3.3488 246,378.45 3,475.70 3,499.88 249,854.15 231,468.60 (18,385.55) FED FARM CR BK / MORGAN STANLEY 948857 3/22/18 11/8/32 3133EA7G7 147,000.00 3.1200 3.3373 143,323.53 1,451.46 675.22 144,774.99 133,420.14 (11,354.85) AA+ Aaa AA+ 44 FED FARM CR BK / MORGAN STANLEY

Run Date: 03-Jan-2024 02:20:11 PM

Print Date: 03-Jan-2024

As at date: 03-Jan-2024

#### **Investment Inventory with Market Value by Entity & Instrument**

Non-Pooled Investments

As of 31-Dec-2023

Page 3 of 5

User: SNong

\* Market values provided by Bloomberg & Northern Trust

Deal No.	Settle Date	Maturity Date	CUSIP	S&P	Моо	dys Fitch	Face Value	Coupon	Purchase Yield	Capital	Capital Accrual	Interest Accrual	Book Value	Market Value *	Unrealized Gain/(Loss)
Issuer / B	roker														
UNITE	O STATES	S DOLLAR													
<u>650-CC</u>		ES 2017E	<u>.</u>												
GOVERN	MENT AGE	NCY													
GOVT	AGENCY-F	IX-30/360													
948855	3/22/18	3/23/33	3133EEUG3	AA+	Aaa	AA+	500,000.00	3.3500	3.3496	500,023.74	(9.14)	4,559.72	500,014.60	460,617.50	(39,397.10)
FED FARM	CR BK / MO	ORGAN STANL	EY												
948856	3/22/18	12/27/33	3133EDCX8	AA+	Aaa	AA+	263,000.00	4.4400	3.3596	297,542.42	(12,654.39)	129.75	284,888.03	264,345.25	(20,542.79)
		N FINANCIAL													
945505	3/2/18	2/13/34	3133EJCP2		Aaa	AA+	2,000,000.00	3.3300	3.4801	1,963,460.00	13,359.60	25,530.00	1,976,819.60	1,824,710.00	(152,109.60)
947691	3/15/18	11/2/35	31331KN89		Aaa	AA+	2,000,000.00	3.9100	3.3519	2,147,620.00	(48,516.67)	12,816.11	2,099,103.33	1,885,480.00	(213,623.33)
				,,,,,,,,,,,,,,,,,,,,,,,,,,,,,,,,,,,,,,,				5.5100							
		ENCY-FIX-30/					15,316,000.00	4.2975	3.1381	17,235,627.49	(855,093.32)	204,252.02	16,380,534.17	15,422,334.66	(958,199.52)
		MENT AGENCY	:				18,516,000.00	3.5548	3.5013	20,389,049.71	(855,093.32)	210,772.91	19,540,477.28	18,581,473.76	(959,003.53)
		) CITIGROUP GI		VETC											
947405	3/14/18	2/15/36	912810FT0		Aaa	AA+	1,500,000.00	4.5000	2.9081	1,831,699.22	(107,357.67)	25,495.92	1,724,341.55	1,602,304.70	(122,036.85)
Subtotal f	or TREASUR						1,500,000.00	4.5000	2.9081	1,831,699.22	(107,357.67)	25,495.92	1,724,341.55	1,602,304.70	(122,036.85)
	URY BONE						1,500,000.00	4.5000	2.9081	_,	(	,		_,,	(,,
		MORGAN STAN	ILEY												
942094	2/8/18	2/15/27	912828V98	AA+	Aaa	AA+	2,000,000.00	2.2500	2.8307	1,908,125.00	60,050.66	16,997.28	1,968,175.66	1,899,375.00	(68,800.66)
Subtotal f	or TREASUR	Y BOND - ME:					2,000,000.00	2.2500	2.8307	1,908,125.00	60,050.66	16,997.28	1,968,175.66	1,899,375.00	(68,800.66)
Subtotal f	or U. S. TRE	ASURIES:					3,500,000.00	3.2143	2.8639	3,739,824.22	(47,307.01)	42,493.20	3,692,517.21	3,501,679.70	(190,837.51)
Total 650	CCCD SERI	ES 2017E :					22,336,760.28	3.5006	3.4262	24,449,634.21	(902,400.33)	253,266.11	23,553,754.77	22,403,913.73	(1,149,841.04)
Net Asse	t Value (N	AV):													0.951182
650-Fo	untain V	alley SD4	0												
GOVERN	MENT AGE	NCY													
		IX-30/360													
		AN STANLEY	1												
1001371	2/20/19	2/5/24	3135G0V34	AA+	Aaa	AA+	3,510,000.00	2.5000	2.5704	3,498,557.40	11,224.65	35,587.50	3,509,782.05	3,500,523.00	(9,259.05)
FED FARM	CR BK / MO	ORGAN STANL	EY _1												
1019609	6/14/19	6/3/24	3133EKNX0	AA+	Aaa	AA+	3,465,000.00	2.1600	1.9601	3,497,640.30	(29,867.06)	5,821.20	3,467,773.24	3,420,232.20	(47,541.04)
		Securities US													
1053766	1/21/20	1/7/25	3135G0X24	AA+	Aaa	AA+	3,300,000.00	1.6250	1.6351	3,298,416.00	1,259.40	25,918.75	3,299,675.40	3,198,178.50	(101,496.90)
FANNIE M	AE / MORG	AN STANLEY _	1												

#### 48788

Run Date: 03-Jan-2024 02:20:11 PM

Print Date: 03-Jan-2024

As at date: 03-Jan-2024 48788

## Investment Inventory with Market Value by Entity & Instrument

Non-Pooled Investments

As of 31-Dec-2023

Page 4 of 5 User: SNong

#### ----

\* Market values provided by Bloomberg & Northern Trust

Deal No.	Settle Date	Maturity Date	CUSIP	S&P	Mood	ys Fitch	Face Value	Coupon	Purchase Yield	Capital	Capital Accrual	Interest Accrual	Book Value	Market Value *	Unrealized Gain/(Loss)
Issuer / B	roker														
UNITED	STATES	5 DOLLAR	2												
<u>650-Fo</u>	untain V	alley SD4	<u>10</u>												
GOVERN	MENT AGE	NCY													
GOVT	AGENCY-F	IX-30/360													
1077257	7/29/20	6/17/25	3135G04Z3	AA+	Aaa	AA+	3,500,000.00	0.5000	0.4363	3,510,760.09	(7,540.63)	680.56	3,503,219.46	3,304,700.00	(198,519.46)
FANNIE M	AE / TD SEC	URITIES													
1217026	4/18/23	9/24/26	3135G0Q22	AA+	Aaa	AA+	3,500,000.00	1.8750	3.9225	3,271,857.16	46,699.14	17,682.29	3,318,556.30	3,302,775.00	(15,781.30)
Subtotal fe	or GOVT AG	ENCY-FIX-30	/360:				17,275,000.00	1.7328	2.1109	17,077,230.95	21,775.50	85,690.30	17,099,006.45	16,726,408.70	(372,597.75)
Subtotal f	or GOVERNM	IENT AGENC	<i>(</i> :				17,275,000.00	1.7328	2.1109	17,077,230.95	21,775.50	85,690.30	17,099,006.45	16,726,408.70	(372,597.75)
U. S. TRE	ASURIES														
TREAS	URY BOND	)													
US TREAS	JRY N/B / J	EFFERIES &	COMPANY												
1228516	7/7/23	8/15/27	9128282R0	AA+	Aaa	AA+	3,500,000.00	2.2500	4.5177	3,205,371.09	34,962.63	29,745.24	3,240,333.72	3,301,621.09	61,287.37
Subtotal fo	or TREASUR	Y BOND:					3,500,000.00	2.2500	4.5177	3,205,371.09	34,962.63	29,745.24	3,240,333.72	3,301,621.09	61,287.37
TREAS	URY BOND	) - ME													
US TREAS	JRY N/B / B	BANK OF AME	RICA												
1224311	6/9/23	2/28/25	91282CGN5	AA+	Aaa	AA+	3,400,000.00	4.6250	4.7616	3,392,164.06	2,562.23	53,136.68	3,394,726.29	3,398,406.25	3,679.96
US TREAS	JRY N/B / D	DEUTSCHE													
1100898	2/1/21	1/31/26	91282CBH3	AA+	Aaa	AA+	3,500,000.00	0.3750	0.4193	3,492,343.75	4,463.70	5,492.53	3,496,807.45	3,234,492.21	(262,315.25)
US TREAS	JRY N/B / B	BARCLAYS CA	PITAL												
1113406	5/6/21	4/30/26	91282CBW0	AA+	Aaa	AA+	3,500,000.00	0.7500	0.7965	3,492,070.31	4,226.26	4,471.15	3,496,296.57	3,239,140.63	(257,155.95)
		SANK OF AME													
1214697	3/31/23	3/31/27	912828ZE3	AA+	Aaa	AA+	3,500,000.00	0.6250	3.8080	3,090,253.91	77,405.83	5,558.40	3,167,659.74	3,147,128.92	(20,530.83)
Subtotal fo	or TREASUR	Y BOND - ME	:				13,900,000.00	1.5719	2.4297	13,466,832.03	88,658.02	68,658.76	13,555,490.05	13,019,168.00	(536,322.06)
Subtotal f	or U. S. TRE	ASURIES:					17,400,000.00	1.7083	2.8497	16,672,203.12	123,620.65	98,404.00	16,795,823.77	16,320,789.08	(475,034.69)
Total 650-	Fountain Va	lley SD40 :					34,675,000.00	1.7205	2.4816	33,749,434.07	145,396.15	184,094.30	33,894,830.22	33,047,197.78	(847,632.44)
Net Asse	t Value (N	AV):													0.974992
то	otal Invest	ments:				586,0	011,760.28	0.4593	4.3550	557,112,193.28	19,498,332.92	498,788.00	576,617,047.09	572,858,573.77	(3,758,473.32)

**Report Parameters** 

Run Date: 03-Jan-2024 02:20:11 PM

Print Date: 03-Jan-2024

As at date: 03-Jan-2024

#### Investment Inventory with Market Value by Entity & Instrument Non-Pooled Investments

Page 5 of 5

User: SNong

48788

As of 31-Dec-2023

\* Market values provided by Bloomberg & Northern Trust

Deal No.	Settle Date	Maturity Date	CUSIP	S&P	Moodys Fite	Face ch Value	Coupon	Purchase Yield	Capital	Capital Accrual	Interest Accrual	Book Value	Market Value *	Unrealized Gain/(Loss)
-------------	----------------	------------------	-------	-----	-------------	------------------	--------	-------------------	---------	--------------------	---------------------	------------	-------------------	---------------------------

#### Issuer / Broker

Query: Daily Inventory SI

Settlement Date: not greater than 31 Dec 2023

Entity Name: one of 650-CCCD SERIES 2017E, 650-Fountain Valley SD40, 100-Pension Prepayment-CEO

Instrument Type: not one of NT TREASURY SWEEP - GF100, NT TREASURY SWEEP - JWA

Account Name: not one of BLACKROCK TEMPFUND - JWA MMF, BLACKROCK TEMPFUND-COUNTY MMF, BLACKROCK TEMPFUND-EDUCATIONAL

MMF, GOLDMAN SACHS - COUNTY MMF, GOLDMAN SACHS - EDUCATIONAL MMF, GS FIN SQ TX FREE-LAD00, GS FIN TAX FREE-GF 100,

MORGAN STANLEY GOVT 8302-COUNTY MMF, MORGAN STANLEY GOVT 8302-EDUCATIONAL M

Entity: not one of 112-County Infrastructure, 161-Law Library, 480-Ladera CFD 99-1 Const, 482-SpcI Mello Roos Res,

483-Rancho Margarita CFD, 494-Aliso Viejo 88-1 DS, 497-Lomas Laguna 88-2 C, 510-Baker Rnch 87-6 Const, 514-Sta Teresita

87-9 Con, 529-Ladera CFD 04-1 Const, County Money Mkt Fnd, Educational Mone, Extended Fund, 283-John Wayne Airport

#### COUNTY OF ORANGE CEO FINANCE DEPARTMENT INVENTORY OF INVESTMENTS WITH TRUSTEES SUMMARY BY INVESTMENT TYPE 12/31/2023

		INTEREST			1	ACCRUED
DESCRIPTION	CUSIP #	RATE	BOOK VALUE	MARKET VALUE	!	INTEREST
MONEY MARKET FUNDS						
FIRST AMERICAN GOVT OBLIGATION FUND CL Z	31846V567	5.25%	\$ 136,465,490.72	\$ 136,465,490.72	\$	522,317.30
FED GOVT OBLI FD-IS	60934N104	5.23%	1,531.75	1,531.75		6.79
SUB-TOTAL MONEY MARKET FUNDS			136,467,022.47	136,467,022.47		522,324.09
TOTAL OF INVESTMENTS WITH TRUSTEES			\$ 136,467,022.47	\$ 136,467,022.47	\$	522,324.09

-

-

-

#### COUNTY OF ORANGE CEO FINANCE DEPARTMENT INVENTORY OF INVESTMENTS WITH TRUSTEES 12/31/2023

							INTEREST					/	ACCRUED
BOND DESCRIPTION	TRUSTEE	CUSIP #	MOODY'S	<u>S &amp; P</u>	<u>FITCH</u>	*	RATE	E	BOOK VALUE	N	IARKET VALUE	I	NTEREST
FIRST AMERICAN GOVT OBLIGATION FU	ND CL Z (MONEY M	ARKET)	Aaa-mf	AAAm	AAAmmf	-	5.25%						
2014 SOCPFA SERIES B	U.S. BANK	31846V567						\$	415,922.08	\$	415,922.08	\$	1,849.02
2016-1 VILLAGE OF ESENCIA	U.S. BANK	31846V567							12,305,573.47		12,305,573.47		47,401.39
2017-1 NEWPORT COAST	U.S. BANK	31846V567							951,985.02		951,985.02		4,232.15
2017-1 VILLAGE OF ESENCIA IA1	U.S. BANK	31846V567							10,106,414.73		10,106,414.73		38,791.91
2017-1 VILLAGE OF ESENCIA IA2	U.S. BANK	31846V567							2,374,194.30		2,374,194.30		8,764.10
2018 SOCPFA SERIES A	U.S. BANK	31846V567							29,815.46		29,815.46		132.56
NEWPORT COAST - Group 4	U.S. BANK	31846V567							456,083.16		456,083.16		2,027.57
OBLIGATION NOTES	U.S. BANK	31846V567							319,825.69		319,825.69		333.28
2022 SOCPFA Sheriff's Building	U.S. BANK	31846V567							3,966.07		3,966.07		17.63
CFD 2021-1 Rienda	U.S. BANK	31846V567							40,776,255.54		40,776,255.54		171,852.01
2023 SOCPFA SERIES A	U.S. BANK	31846V567							2,700,886.53		2,700,886.53		12,007.08
** CFD 2023-1 Rienda	U.S. BANK	31846V567							66,024,568.67		66,024,568.67		234,908.60
FED GOVT OBLI FD-IS (MONEY MARKET)			Aaa-mf	AAAm	AAAmmf		5.23%						
2016 CUF LEASE REVENUE BONDS		60934N104		,	,		0.20%		1,531.75		1,531.75		6.79
TOTAL OF INVESTMENTS WITH TRUSTER	ES							\$	136,467,022.47	\$	136,467,022.47	\$	522,324.09

\* Ratings are based on availability of the report \*\* CFD 2023-1 Rienda was issued in December 2023

#### Orange County Treasurer-Tax Collector Temporary Transfers to School Districts\*\* Fiscal Years 2011/2012 through 2023/2024

Temporary Transfer-from OCEIP	Transfer Date Maturity	Int Rate*	<b>Original Amount</b>		Principal Paydown	Principal Outstanding
Anaheim Union High	4/30/2012 10/31/2012	0.560%	\$ 55,000,000	Educational Money Market Fund	\$ 55,000,000	-
Anaheim Union High	10/10/2012 1/31/2013	0.440%	15,000,000	Educational Money Market Fund	15,000,000	-
Anaheim Union High	2/28/2013 8/31/2013	0.380%	47,000,000	Educational Money Market Fund	47,000,000	-
Anaheim Union High	4/28/2014 7/31/2014	0.470%	26,000,000	Educational Money Market Fund	26,000,000	-
Anaheim Union High	10/23/2015 12/31/2015	0.760%	17,000,000	Educational Money Market Fund	17,000,000	-
Anaheim Union High	8/23/2016 12/31/2016	0.780%	15,000,000	Educational Money Market Fund	15,000,000	-
Anaheim City	4/29/2013 8/31/2013	0.380%	14,700,000	Educational Money Market Fund	14,700,000	-
Anaheim City	9/9/2013 12/31/2013	0.340%	12,000,000	Educational Money Market Fund	12,000,000	-
Anaheim City	4/28/2014 7/31/2014	0.470%	12,000,000	Educational Money Market Fund	12,000,000	-
Anaheim City	8/1/2014 12/31/2014	0.460%	12,000,000	Educational Money Market Fund	12,000,000	-
Anaheim City	8/3/2015 12/31/2015	0.760%	10,000,000	Educational Money Market Fund	10,000,000	-
Brea Olinda	4/30/2012 10/31/2012	0.560%	3,000,000	Educational Money Market Fund	3,000,000	-
Capistrano Unified	4/29/2013 7/31/2013	0.360%	15,000,000	Educational Money Market Fund	15,000,000	-
Capistrano Unified	8/9/2013 12/31/2013	0.340%	55,000,000	Educational Money Market Fund	55,000,000	-
Capistrano Unified	10/1/2014 12/31/2014	0.460%	25,000,000	Educational Money Market Fund	25,000,000	-
Capistrano Unified	10/9/2015 4/30/2016	0.800%	40,000,000	Educational Money Market Fund	40,000,000	-
Capistrano Unified	8/8/2016 1/31/2017	0.780%	60,000,000	Educational Money Market Fund	60,000,000	-
Capistrano Unified	10/10/2017 1/31/2018	1.340%	60,000,000	Educational Money Market Fund	60,000,000	-
Capistrano Unified	9/28/2018 1/31/2019	2.238%	40,000,000	Educational Money Market Fund	40,000,000	-
Capistrano Unified	9/27/2019 1/31/2020	2.130%	40,000,000	Educational Money Market Fund	40,000,000	-
Capistrano Unified	9/24/2020 1/29/2021	0.926%	40,000,000	Educational Money Market Fund	40,000,000	-
Capistrano Unified	10/7/2021 1/31/2022	0.571%	25,000,000	Educational Money Market Fund	25,000,000	-
Capistrano Unified	10/5/2022 1/31/2023	3.042%	25,000,000	Educational Money Market Fund	25,000,000	-
Fullerton Joint Union High	4/30/2012 10/31/2012	0.560%	15,000,000	Educational Money Market Fund	15,000,000	-
Fullerton Joint Union High	4/29/2013 8/31/2013	0.380%	15,000,000	Educational Money Market Fund	15,000,000	-
La Habra City	4/30/2012 10/31/2012	0.560%	4,000,000	Educational Money Market Fund	4,000,000	-
La Habra City	4/10/2013 8/31/2013	0.380%	4,000,000	Educational Money Market Fund	4,000,000	-
La Habra City	4/28/2014 7/31/2014	0.470%	2,000,000	Educational Money Market Fund	2,000,000	-
La Habra City	3/15/2021 10/31/2021	0.680%	10,000,000	Educational Money Market Fund	10,000,000	-
Ocean View	4/29/2013 8/31/2013	0.380%	3,000,000	Educational Money Market Fund	3,000,000	-
Placentia Yorba-Linda	10/10/2012 1/31/2013	0.440%	20,000,000	Educational Money Market Fund	20,000,000	-
Placentia Yorba-Linda	2/28/2013 8/31/2013	0.380%	40,000,000	Educational Money Market Fund	40,000,000	-
Santa Ana Unified	4/30/2012 10/31/2012	0.560%	70,000,000	Educational Money Market Fund	70,000,000	-
Santa Ana Unified	4/15/2013 8/31/2013	0.380%	45,000,000	Educational Money Market Fund	45,000,000	-
Santa Ana Unified	4/28/2014 7/31/2014	0.470%	35,000,000	Educational Money Market Fund	35,000,000	-
Savanna School District	11/2/2015 1/6/2016	0.760%	1,000,000	Educational Money Market Fund	1,000,000	-
Total Temporary Transfers			\$ 927,700,000	-	\$ 927,700,000	<u> </u>

\* Int Rate is the Educational Investment Pool monthly apportionment gross yield for the last active month plus 15 basis points.

\*\* Temporary Transfers are authorized by California Constitution Article XVI Section 6, and OC Board of Supervisors Resolution 19-018

These transactions are reported in the County's books as Due to/From other Governmental Entities within the School Fund #650.

# County of Orange Treasurer-Tax Collector's Office Detail Transaction Report

Page 1 of 8

User: EA

Deal	Issuer	Broker	Inst Type	Maturity Date	Trans Date	Trans Type	Coupon/ Yield(%)	Par Value	Cost	Purchased Interest	(Interest) Amort / (Accret) (Gain) / Loss	Settlement
Fund:	E	xtended Fund										
	076 FED FARM CR BK	/DAIWA CAPITAL MARKETS	AGNF1				0.5000 / 0.5732					
				12/1/2023	12/1/2023	INT		0.00	0.00	0.00	(125,000.00)	125,000.00
				12/1/2023	12/1/2023	MAT		(50,000,000.00)	(49,927,500.00)	0.00	(72,500.00)	50,000,000.00
11510	077 FED FARM CR BK	/DAIWA CAPITAL MARKETS	AGNF1				0.5000 / 0.5732					
				12/1/2023	12/1/2023	INT		0.00	0.00	0.00	(125,000.00)	125,000.00
				12/1/2023	12/1/2023	MAT		(50,000,000.00)	(49,927,500.00)	0.00	(72,500.00)	50,000,000.00
10941	60 FREDDIE MAC	/GREAT PACIFIC SECURITIES	AGNF1				0.2500 / 0.2832					
				12/4/2023	12/4/2023	INT		0.00	0.00	0.00	(37,500.00)	37,500.00
				12/4/2023	12/4/2023	MAT		(30,000,000.00)	(29,970,300.00)	0.00	(29,700.00)	30,000,000.00
10941	61 FREDDIE MAC	/CITIGROUP GLOBAL MARKETS	AGNF1				0.2500 / 0.2832					
				12/4/2023	12/4/2023	INT		0.00	0.00	0.00	(37,500.00)	37,500.00
				12/4/2023	12/4/2023	MAT		(30,000,000.00)	(29,970,300.00)	0.00	(29,700.00)	30,000,000.00
12203	899 FED HM LN BK BD	/RBC	AGNF1				4.7400 / 4.7431					
				6/4/2024	12/4/2023	INT		0.00	0.00	0.00	(1,185,000.00)	1,185,000.00
12486	516 US TREASURY N/B	/CITIGROUP GLOBAL MARKETS	TBILL				5.1535 / 5.2558					
				4/18/2024	12/4/2023	PURC		50,000,000.00	49,026,561.10	0.00	0.00	(49,026,561.11)
12486	517 US TREASURY N/B	/BARCLAYS CAPITAL	TRBDI				3.0000 / 4.7343					
				7/15/2025	12/4/2023	PURC		50,000,000.00	48,666,015.65	578,804.33	0.00	(49,244,819.98)
12486	518 US TREASURY N/B	/DAIWA CAPITAL MARKETS	TRBDI				2.1250 / 4.8836					
				5/15/2025	12/4/2023	PURC		50,000,000.00	48,093,750.00	55,460.16	0.00	(48,149,210.16)
12486	519US TREASURY N/B	/Mizuho Securities USA Inc	TRBDI				3.1250 / 4.6927					
				8/15/2025	12/4/2023	PURC		50,000,000.00	48,732,421.90	471,297.53	0.00	(49,203,719.43)
12486	553 US TREASURY N/B	/JEFFERIES & COMPANY	TBILL				5.1630 / 5.2649					
				4/18/2024	12/5/2023	PURC		50,000,000.00	49,031,937.50	0.00	0.00	(49,031,937.50)

# County of Orange Treasurer-Tax Collector's Office Detail Transaction Report

Page 2 of 8 User: EA

Deal Issuer	Broker	Inst Type	Maturity Date	Trans Date	Trans Type	Coupon/ Yield(%)	Par Value	Cost	Purchased Interest	(Interest) Amort / (Accret) (Gain) / Loss	Settlement
Fund: E	xtended Fund										
1248654 US TREASURY N/B	/MORGAN STANLEY	TRBDI	8/15/2025	12/5/2023	PURC	3.1250 / 4.7395	50,000,000.00	48,697,265.65	475,543.46	0.00	(49,172,809.11)
1248655 US TREASURY N/B	/MORGAN STANLEY	TRBDI				3.5000 / 4.7227			,		
1248810 US TREASURY N/B	/DEUTSCHE	TBILL	9/15/2025	12/5/2023	PURC	5.1400 / 5.2403	50,000,000.00	48,966,796.90	389,423.06	0.00	(49,356,219.96)
1248973 US TREASURY N/B	/DAIWA CAPITAL MARKETS	TRBDME		12/6/2023	PURC	2.8750 / 4.7169	50,000,000.00	49,043,388.90	0.00	0.00	(49,043,388.89)
1249205 US TREASURY N/B	/MORGAN STANLEY	TRBDI	7/31/2025	12/6/2023	PURC	4.2500 / 4.6360	50,000,000.00	48,550,781.25	500,000.00	0.00	(49,050,781.25)
1249206 US TREASURY N/B	/JEFFERIES & COMPANY	TRBDI	10/15/2025	12/7/2023	PURC	3.8750 / 4.5337	50,000,000.00	49,658,203.15	307,718.56	0.00	(49,965,921.71)
1249209 US TREASURY N/B	/Mizuho Securities USA Inc	TRBDME	1/15/2026	12/7/2023	PURC	2.2500 / 4.4309	50,000,000.00	49,343,750.00	763,417.12	0.00	(50,107,167.12)
1249210 US TREASURY N/B	/DEUTSCHE	TBILL	3/31/2026	12/7/2023	PURC	5.1200 / 5.2187	100,000,000.00	95,250,000.00	418,032.80	0.00	(95,668,032.80)
1249263 US TREASURY N/B	/CITIGROUP GLOBAL MARKETS	TRBDI	4/18/2024	12/7/2023	PURC	3.7500 / 4.4336	100,000,000.00	98,108,444.40	0.00	0.00	(98,108,444.44)
1249266 US TREASURY N/B	/MORGAN STANLEY	TRBDME	4/15/2026	12/8/2023	PURC	2.3750 / 4.4231	50,000,000.00	49,242,187.50	276,639.34	0.00	(49,518,826.84)
1071327 FED FARM CR BK	/DAIWA CAPITAL	AGNF1	4/30/2026	12/8/2023	PURC	0.3750 / 0.3880	100,000,000.00	95,390,625.00	247,939.56	0.00	(95,638,564.56)
1216617 FED FARM CR BK	MARKETS /DAIWA	AGNF1	6/10/2024	12/10/2023	INT	4.5500 / 4.5549	0.00	0.00	0.00	(28,125.00)	28,125.00
	CAPITAL MARKETS		6/10/2024	12/10/2023	INT		0.00	0.00	0.00	(1,137,500.00)	1,137,500.00

# County of Orange Treasurer-Tax Collector's Office Detail Transaction Report

Page 3 of 8 User: EA

Deal Issuer	Broker	Inst Type	Maturity Date	Trans Date	Trans Type	Coupon/ Yield(%)	Par Value	Cost	Purchased Interest	(Interest) Amort / (Accret) (Gain) / Loss	Settlement
Fund: E	xtended Fund										
1249450 US TREASURY N/B	/MORGAN STANLEY	TRBDI				1.6250 / 4.5166					
			5/15/2026	12/11/2023	PURC		50,000,000.00	46,708,984.40	58,035.69	0.00	(46,767,020.09)
1249451 US TREASURY N/B	/TD SECURITIES	TRBDI			DUD 0	4.1250 / 4.5006					
1249452 FHLB DISC CORP	/BNY Mellon Capital Market	AGDN	6/15/2026	12/11/2023	PURC	5.2050 / 5.3039	50,000,000.00	49,558,593.75	1,008,709.02	0.00	(50,567,302.77)
	Cupitar Market		4/18/2024	12/11/2023	PURC		50,000,000.00	49,067,437.50	0.00	0.00	(49,067,437.50)
1249453 FHLB DISC CORP	/BNY Mellon Capital Market	AGDN				5.2050 / 5.3039					
1249651 FHLB DISC CORP	/BANK OF AMERICA	AGDN	4/18/2024	12/11/2023	PURC	5.2050 / 5.3031	50,000,000.00	49,067,437.50	0.00	0.00	(49,067,437.50)
			4/18/2024	12/12/2023	PURC		50,000,000.00	49,074,666.65	0.00	0.00	(49,074,666.67)
1249652 US TREASURY N/B	/MORGAN STANLEY	TRBDME				1.8750 / 4.5408					
	/RBC	AGNF1	7/31/2026	12/12/2023	PURC	5.3200 / 5.3268	50,000,000.00	46,722,656.25	341,372.28	0.00	(47,064,028.53)
1235259 FED HM LN BK BD	/KBC	AGNET	12/13/2024	12/13/2023	INT	5.5200 / 5.5208	0.00	0.00	0.00	(775,833.33)	775,833.33
1217376 FED FARM CR BK	/UBS FINANCIAL SERVICES	AGNF1	12/13/2024	12/15/2025	1111	4.7600 / 4.7653	0.00	0.00	0.00	(113,633.53)	113,055.55
1217377 FED FARM CR BK	/UBS FINANCIAL	AGNF1	6/14/2024	12/14/2023	INT	4.7600 / 4.7653	0.00	0.00	0.00	(1,190,000.00)	1,190,000.00
	SERVICES		6/14/2024	12/14/2023	INT		0.00	0.00	0.00	(1,190,000.00)	1,190,000.00
1250187 US TREASURY N/B	/MORGAN STANLEY	TRBDME				1.8750 / 4.4455					
1250188 US TREASURY N/B	/JP MORGAN CHASE & CO	TRBDME	6/30/2026	12/14/2023	PURC	1.8750 / 4.4584	50,000,000.00	46,937,500.00	425,441.58	0.00	(47,362,941.58)
1250189 US TREASURY N/B	/JEFFERIES &	TRBDME		12/14/2023	PURC	1.3750 / 4.4330	50,000,000.00	46,826,171.90	346,467.37	0.00	(47,172,639.27)
	COMPANY		8/31/2026	12/14/2023	PURC		50,000,000.00	46,132,812.50	198,317.31	0.00	(46,331,129.81)
1249451 US TREASURY N/B	/TD SECURITIES	TRBDI	6/15/2026	12/15/2022	DIT	4.1250 / 4.5006	0.00	0.00	0.00	(1.021.250.00)	1 021 250 00
1250347 FED HM LN BK BD	/CASTLE OAK SECURITIES	AGNF1	0/15/2026	12/15/2023	INT	4.6150 / 4.6173	0.00	0.00	0.00	(1,031,250.00)	1,031,250.00
			5/19/2025	12/15/2023	PURC		50,000,000.00	50,000,000.00	0.00	0.00	53 <sup>(50,000,000.00)</sup>
Query: Daily Transaction Report											

# County of Orange Treasurer-Tax Collector's Office Detail Transaction Report

Page 4 of 8 User: EA

Deal	Issuer	Broker	Inst Type	Maturity Date	Trans Date	Trans Type	Coupon/ Yield(%)	Par Value	Cost	Purchased Interest	(Interest) Amort / (Accret) (Gain) / Loss	Settlement
Fund:	E	xtended Fund										
	39 FED HM LN BK BD	/GREAT PACIFIC SECURITIES	AGNF1				0.6300 / 0.6300					
12242	18 FED FARM CR BK	/FTN FINANCIAL	AGNF1	6/16/2025	12/16/2023	INT	5.2400 / 5.2384	0.00	0.00	0.00	(78,750.00)	78,750.00
12245	181 ED FARM CR DR	AT IN FINANCIAL	AGNIT	6/17/2024	12/17/2023	INT	5.2400 / 5.2504	0.00	0.00	0.00	(1,368,222.22)	1,368,222.22
123520	60 FED HM LN BK BD	/GREAT PACIFIC SECURITIES	AGNF1				5.3100 / 5.3166					, <i>,</i>
				12/17/2024	12/17/2023	INT		0.00	0.00	0.00	(803,875.00)	803,875.00
125053	57 FED HM LN BK BD	/UBS FINANCIAL SERVICES	AGNF1	5/12/2025	12/18/2022	DUDC	4.6500 / 4.6531	50,000,000,00	50,000,000,00	0.00	0.00	(50,000,000,00)
125059	92 FED HM LN BK BD	/GREAT PACIFIC SECURITIES	AGNF1	5/12/2025	12/18/2023	PURC	4.6550 / 4.6558	50,000,000.00	50,000,000.00	0.00	0.00	(50,000,000.00)
125059	96 FED HM LN BK BD	/GREAT PACIFIC	AGNF1	6/10/2025	12/19/2023	PURC	4.6550 / 4.6558	50,000,000.00	50,000,000.00	0.00	0.00	(50,000,000.00)
		SECURITIES		6/10/2025	12/19/2023	PURC		50,000,000.00	50,000,000.00	0.00	0.00	(50,000,000.00)
125059	97 FED HM LN BK BD	/BNY Mellon Capital Market	AGNF1				4.6700 / 4.6724					
125060	00 FED HM LN BK BD	/BNY Mellon	AGNF1	5/23/2025	12/19/2023	PURC	4.6700 / 4.6724	50,000,000.00	50,000,000.00	0.00	0.00	(50,000,000.00)
		Capital Market		5/23/2025	12/19/2023	PURC		50,000,000.00	50,000,000.00	0.00	0.00	(50,000,000.00)
125072	22 FED HM LN BK BD	/GREAT PACIFIC SECURITIES	AGNF1				4.6550 / 4.6559					
10050				6/9/2025	12/19/2023	PURC	5 2050	50,000,000.00	50,000,000.00	0.00	0.00	(50,000,000.00)
12352	19 FED HM LN BK BD	/MORGAN STANLEY	AGNF1	12/20/2024	12/20/2023	INT	5.2950 / 5.3013	0.00	0.00	0.00	(845,729.17)	845,729.17
125094	47 FED HM LN BK BD	/FTN FINANCIAL	AGNF1	12/20/2024	12/20/2023	1181	4.6700 / 4.6732	0.00	0.00	0.00	(845,725.17)	043,/27.1/
				5/12/2025	12/20/2023	PURC		50,000,000.00	50,000,000.00	0.00	0.00	(50,000,000.00)
125094	48 FED HM LN BK BD	/CITIGROUP GLOBAL MARKETS	AGNF1				4.6500 / 4.6513					
				6/6/2025	12/20/2023	PURC		50,000,000.00	50,000,000.00	0.00	0.00	(50,000,000.00)
125094	49 FED HM LN BK BD	/CITIGROUP GLOBAL MARKETS	AGNF1				4.6500 / 4.6513					
				6/6/2025	12/20/2023	PURC		50,000,000.00	50,000,000.00	0.00	0.00	(50,000,000.00) 54

# County of Orange Treasurer-Tax Collector's Office Detail Transaction Report

Page 5 of 8

User: EA

Deal Issuer	Broker	Inst Type	Maturity Date	Trans Date	Trans Type	Coupon/ Yield(%)	Par Value	Cost	Purchased Interest	(Interest) Amort / (Accret) (Gain) / Loss	Settlement
Fund: E	xtended Fund									\$	
1216984 FED HM LN BK BD	/UBS FINANCIAL SERVICES	AGNF1	(121/2024	10/01/0000	DIT	4.6700 / 4.6754	0.00	0.00	0.00	(1.1.67.500.00)	1 1 (7 500 00
1216985 FED HM LN BK BD	/UBS FINANCIAL SERVICES	AGNF1	6/21/2024	12/21/2023	INT	4.6700 / 4.6754	0.00	0.00	0.00	(1,167,500.00)	1,167,500.00
1243584 US TREASURY N/B	/Mizuho Securities	TBILL	6/21/2024	12/21/2023	INT	5.3000 / 5.3441	0.00	0.00	0.00	(1,167,500.00)	1,167,500.00
1243979 US TREASURY N/B	USA Inc /JEFFERIES &	TBILL	12/21/2023	12/21/2023	MAT	5.2900 / 5.3307	(50,000,000.00)	(49,587,777.78)	0.00	(412,222.22)	50,000,000.00
1245004 FHLB DISC CORP	COMPANY /CASTLE OAK	AGDN	12/21/2023	12/21/2023	MAT	5.2850 / 5.3201	(50,000,000.00)	(49,617,944.45)	0.00	(382,055.55)	50,000,000.00
1245004111LB Dise cold	SECURITIES	AGDIV	12/21/2023	12/21/2023	MAT	5.2650 / 5.5201	(50,000,000.00)	(49,669,687.50)	0.00	(330,312.50)	50,000,000.00
1245005 FHLB DISC CORP	/CASTLE OAK SECURITIES	AGDN	12/21/2023	12/21/2023	MAT	5.2850 / 5.3201	(50,000,000.00)	(49,669,687.50)	0.00	(330,312.50)	50.000.000.00
1245168 US TREASURY N/B	/JEFFERIES & COMPANY	TBILL	12/21/2025	12/21/2025	1017 11	5.2810 / 5.3153	(30,000,000.00)	(+7,007,007.50)	0.00	(550,512.50)	50,000,000.00
1245440 US TREASURY N/B	/Mizuho Securities USA Inc	TBILL	12/21/2023	12/21/2023	MAT	5.2800 / 5.3135	(50,000,000.00)	(49,677,272.20)	0.00	(322,727.80)	50,000,000.00
1246117 US TREASURY N/B	/DEUTSCHE	TBILL	12/21/2023	12/21/2023	MAT	5.2825 / 5.3113	(50,000,000.00)	(49,684,666.67)	0.00	(315,333.33)	50,000,000.00
1246551 US TREASURY N/B	/BNY Mellon	TBILL	12/21/2023	12/21/2023	MAT	5.2775 / 5.3047	(50,000,000.00)	(49,728,538.20)	0.00	(271,461.80)	50,000,000.00
1247301 US TREASURY N/B	Capital Market /BNY Mellon	TBILL	12/21/2023	12/21/2023	MAT	5.2820 / 5.3046	(50,000,000.00)	(49,743,454.86)	0.00	(256,545.14)	50,000,000.00
	Capital Market	TDU I	12/21/2023	12/21/2023	MAT	5 2700 / 5 2878	(50,000,000.00)	(49,787,252.78)	0.00	(212,747.22)	50,000,000.00
1247678 US TREASURY N/B	/DAIWA CAPITAL MARKETS	TBILL				5.2700 / 5.2878					
1244640 FHLB DISC CORP	/MORGAN	AGDN	12/21/2023	12/21/2023	MAT	5.3100 / 5.3495	(50,000,000.00)	(49,831,652.78)	0.00	(168,347.22)	50,000,000.00
Quary Daily Transaction Danart	STANLEY		12/22/2023	12/22/2023	MAT		(50,000,000.00)	(49,631,250.00)	0.00	(368,750.00)	50,000,000.00 55

# County of Orange Treasurer-Tax Collector's Office Detail Transaction Report

Page 6 of 8

User: EA

Deal Issuer	Broker	Inst Type	Maturity Date	Trans Date	Trans Type	Coupon/ Yield(%)	Par Value	Cost	Purchased Interest	(Interest) Amort / (Accret) (Gain) / Loss	Settlement
Fund: E	xtended Fund										
1244641 FHLB DISC CORP	/DAIWA CAPITAL MARKETS	AGDN				5.3150 / 5.3545					
			12/22/2023	12/22/2023	MAT		(44,501,000.00)	(44,172,496.09)	0.00	(328,503.91)	44,501,000.00
1226385 FED HM LN BK BD	/FTN FINANCIAL	AGNF1				5.2600 / 5.2658					
			8/12/2024	12/23/2023	INT		0.00	0.00	0.00	(1,315,000.00)	1,315,000.00
1220554 FED HM LN BK BD	/RBC	AGNF1	(125/2024	10/05/0000	DIT	4.6200 / 4.6245	0.00	0.00	0.00	(1.155.000.00)	1 155 000 00
1227163 FED HM LN BK BD	/FTN FINANCIAL	AGNF1	6/25/2024	12/25/2023	INT	5.2500 / 5.2567	0.00	0.00	0.00	(1,155,000.00)	1,155,000.00
12271031ED HWIEN BR BD	/TIN FINANCIAL	AGNIT	9/13/2024	12/28/2023	INT	5.2500 / 5.2507	0.00	0.00	0.00	(1,312,500.00)	1,312,500.00
1085837 FREDDIE MAC	/GREAT PACIFIC SECURITIES	CALLGOV		12/20/2025		0.3000 / 0.3062	0.00	0.00	0.00	(1,512,500.00)	1,512,500.00
	SLEOKIILS		12/29/2023	12/29/2023	INT		0.00	0.00	0.00	(30,000.00)	30,000.00
			12/29/2023	12/29/2023	MAT		(20,000,000.00)	(19,996,000.00)	0.00	(4,000.00)	20,000,000.00
1086532 FREDDIE MAC	/CASTLE OAK SECURITIES	CALLGOV	/AGY			0.3000 / 0.3219					
			12/29/2023	12/29/2023	INT		0.00	0.00	0.00	(22,500.00)	22,500.00
			12/29/2023	12/29/2023	MAT		(15,000,000.00)	(14,989,440.00)	0.00	(10,560.00)	15,000,000.00
1227370 FED HM LN BK BD	/JEFFERIES & COMPANY	AGNF1				5.2250 / 5.2316					
			10/2/2024	12/29/2023	INT	5 2100	0.00	0.00	0.00	(1,306,250.00)	1,306,250.00
1227373 FED HM LN BK BD	/FTN FINANCIAL	AGNF1	10/7/2024	12/20/2022	NIT	5.2100 / 5.2164	0.00	0.00	0.00	(1 202 500 00)	1 202 500 00
1113752 US TREASURY N/B	/DEUTSCHE	TRBDME	10/ //2024	12/29/2023	INT	0.2500 / 0.5692	0.00	0.00	0.00	(1,302,500.00)	1,302,500.00
1115752 05 TREASORT IVD	/DECIDENE	IKDDML	6/30/2025	12/31/2023	INT	0.2500 / 0.5052	0.00	0.00	0.00	(62,500.00)	62,500.00
1115552 US TREASURY N/B	/BNY Mellon Capital Market	TRBDME	0,00,2020	12/01/2020		0.2500 / 0.6095	0.00	0.00	0.00	(02,00000)	
	Cupital Mainer		6/30/2025	12/31/2023	INT		0.00	0.00	0.00	(62,500.00)	62,500.00
1116285 US TREASURY N/B	/MORGAN STANLEY _1	TRBDME				0.3750 / 0.7266					
	_		12/31/2025	12/31/2023	INT		0.00	0.00	0.00	(93,750.00)	93,750.00
1250187 US TREASURY N/B	/MORGAN STANLEY	TRBDME				1.8750 / 4.4455					
			6/30/2026	12/31/2023	INT		0.00	0.00	0.00	(468,750.00)	468,750.00
				Sub Tot	al:		1,060,499,000.00	1,020,315,668.54	6,862,619.17	(23,343,813.91)	(1,003,834,473.86)
	50-Fountain Valley S										
1019609 FED FARM CR BK	/MORGAN	AGNF1				2.1600 / 1.9601					
	STANLEY_1										56

# County of Orange Treasurer-Tax Collector's Office Detail Transaction Report

Page 7 of 8

User: EA

Deal Issuer	Broker	Inst Type	Maturity Date	Trans Date	Trans Type	Coupon/ Yield(%)	Par Value	Cost	Purchased Interest	(Interest) Amort / (Accret) (Gain) / Loss	Settlement
Fund:	650-Fountain Valley S	D40									
1077257 FANNIE MAE	/MORGAN STANLEY 1	AGNF1	6/3/2024	12/3/2023	INT	0.5000 / 0.4363	0.00	0.00	0.00	(37,422.00)	37,422.00
	STANLET _1		6/17/2025	12/17/2023	INT		0.00	0.00	0.00	(8,750.00)	8,750.00
				Sub Tot	al:		0.00	0.00	0.00	(46,172.00)	46,172.00
Fund:	650-CCCD SERIES 2	017E									
981587 FED HM LN BK BD	/CITIGROUP GLOBAL MARKETS	AGNF1				2.7500 / 3.4669					
967776 FED HM LN BK BD	/DEUTSCHE	AGNF1	12/10/2027	12/10/2023	INT	3.1250 / 3.1846	0.00	0.00	0.00	(2,475.00)	2,475.00
JOTTOTED HM EN BK BD	/DE013CHE	AGNT	6/11/2027	12/11/2023	INT	5.1250 / 5.1840	0.00	0.00	0.00	(6,015.63)	6,015.63
1001372 FED FARM CR BK	/FTN FINANCIAL	AGNF1				3.1250 / 2.9561					
			6/15/2027	12/15/2023	INT	5 2050	0.00	0.00	0.00	(3,515.63)	3,515.63
1238073 FHLB DISC CORP	/FTN FINANCIAL	AGDN	12/18/2023	12/18/2023	MAT	5.3050 / 5.3795	(2,900,000.00)	(2,859,829.36)	0.00	(40,170.64)	2,900,000.00
1250556 FHLB DISC CORP	/FTN FINANCIAL	AGDN				5.2400 / 5.3174	(),	())			, <i>,</i>
			3/27/2024	12/18/2023	PURC		3,200,000.00	3,153,422.22	0.00	0.00	(3,153,422.22)
1026648 FED FARM CR BK	/FTN FINANCIAL	AGNF1	12/20/2027	12/20/2023	INT	2.7300 / 2.2650	0.00	0.00	0.00	(1,870.05)	1,870.05
948856 FED FARM CR BK	/MORGAN STANLEY	AGNF1	12/20/2027	12/20/2023	INT	4.4400 / 3.3596	0.00	0.00	0.00	(1,670.05)	1,870.05
1005676 FED FARM CR BK	/MORGAN	AGNF1	12/27/2033	12/27/2023	INT	5.2500 / 2.8900	0.00	0.00	0.00	(5,838.60)	5,838.60
	STANLEY_1		12/28/2027	12/28/2023	INT		0.00	0.00	0.00	(1,181.25)	1,181.25
				Sub Tot	al:		300,000.00	293,592.86	0.00	(61,066.80)	(232,526.06)
Fund:	100-Pension Prepaym	ent-CEO									
1205479 US TREASURY N/B	/DAIWA CAPITAL MARKETS	TRBDI	6/15/2024	12/15/2022	DIT	0.2500 / 4.5170	0.00	0.00	0.00	((2,500,00))	(2.500.00
1205594 US TREASURY N/B	/DAIWA CAPITAL MARKETS	TRBDI	6/15/2024	12/15/2023	INT	0.2500 / 4.5170	0.00	0.00	0.00	(62,500.00)	62,500.00
	WITHINKLI 5		6/15/2024	12/15/2023	INT		0.00	0.00	0.00	(62,500.00)	62,500.00

# County of Orange Treasurer-Tax Collector's Office Detail Transaction Report

Page 8 of 8

User: EA

Deal Issuer	Broker	Inst Type	Maturity Date	Trans Date	Trans Type	Coupon/ Yield(%)	Par Value	Cost	Purchased Interest	(Interest) Amort / (Accret) (Gain) / Loss	Settlement
Fund: 10	0-Pension Prepay	ment-CEO									
1205595 US TREASURY N/B	/DAIWA CAPITAL MARKETS	TRBDI				0.2500 / 4.5170					
			6/15/2024	12/15/2023	INT		0.00	0.00	0.00	(62,500.00)	62,500.00
1205596 US TREASURY N/B	/DAIWA CAPITAL MARKETS	TRBDI				0.2500 / 4.5170					
			6/15/2024	12/15/2023	INT		0.00	0.00	0.00	(62,500.00)	62,500.00
1205597 US TREASURY N/B	/DAIWA CAPITAL MARKETS	TRBDI				0.2500 / 4.5170					
	MARKETS		6/15/2024	12/15/2023	INT		0.00	0.00	0.00	(62,500.00)	62,500.00
1205598 US TREASURY N/B	/DAIWA CAPITAL MARKETS	TRBDI				0.2500 / 4.5170					
	MARKETS		6/15/2024	12/15/2023	INT		0.00	0.00	0.00	(62,500.00)	62,500.00
1205599 US TREASURY N/B	/DAIWA CAPITAL MARKETS	TRBDI				0.2500 / 4.5170					
	MARKETS		6/15/2024	12/15/2023	INT		0.00	0.00	0.00	(62,500.00)	62,500.00
1205600 US TREASURY N/B	/DAIWA CAPITAL MARKETS	TRBDI				0.2500 / 4.5170					
			6/15/2024	12/15/2023	INT		0.00	0.00	0.00	(62,500.00)	62,500.00
1205601 US TREASURY N/B	/DAIWA CAPITAL MARKETS	TRBDI				0.2500 / 4.5170					
			6/15/2024	12/15/2023	INT		0.00	0.00	0.00	(62,500.00)	62,500.00
1205602 US TREASURY N/B	/DAIWA CAPITAL MARKETS	TRBDI				0.2500 / 4.5170					
	MARKETS		6/15/2024	12/15/2023	INT		0.00	0.00	0.00	(62,500.00)	62,500.00
1205603 US TREASURY N/B	/DAIWA CAPITAL MARKETS	TRBDI				0.2500 / 4.5170					
			6/15/2024	12/15/2023	INT		0.00	0.00	0.00	(36,250.00)	36,250.00
				Sub Tota	al:		0.00	0.00	0.00	(661,250.00)	661,250.00
				Grand T	otal		1,060,799,000.00	1,020,609,261.40	6,862,619.17	(24,112,302.71)	(1,003,359,577.92)

#### County of Orange Treasurer-Tax Collector's Office

#### MONEY MARKET MUTUAL FUNDS AND LAIF TRANSACTIONS REPORT

#### For 01-Dec-2023 to 31-Dec-2023

Cashflow Date	Transaction Description		Amount	Deal No.
INVESCO GOVERNI	IENT & AGENCY SHORT-TERM INVESTMENTS TRUST (Exten	nded Fund)		
12/1/2023	ACTUAL CASHFLOW		122,443,000.00	1248426
12/6/2023	ACTUAL CASHFLOW		168,115,829.86	1248974
12/11/2023	ACTUAL CASHFLOW		58,926,427.14	1249454
12/19/2023	ACTUAL CASHFLOW		(224,950,000.00)	1250587
12/20/2023	ACTUAL CASHFLOW		(155,024,270.83)	1250936
12/21/2023	ACTUAL CASHFLOW		(235,626,689.00)	1250975
12/27/2023	ACTUAL CASHFLOW		347,320,000.00	1251565
12/28/2023	ACTUAL CASHFLOW		86,842,500.00	1251767
		Sub Total Amount Per Account:	168,046,797.17	
MORGAN STANLEY	INSTITUTONAL LIQUIDITY FUNDS - GOVT (Extended Fund)			
12/4/2023	ACTUAL CASHFLOW		(73,622,310.68)	1248469
12/5/2023	ACTUAL CASHFLOW		139,869,033.43	1248647
12/7/2023	ACTUAL CASHFLOW		550,090,433.93	1249197
12/8/2023	ACTUAL CASHFLOW		(12,107,391.40)	1249248
12/12/2023	ACTUAL CASHFLOW		161,651,304.80	1249641
12/13/2023	ACTUAL CASHFLOW		120,265,833.34	1249850
12/14/2023	ACTUAL CASHFLOW		(110,896,710.66)	1250041
12/15/2023	ACTUAL CASHFLOW		(118,988,750.00)	1250214
12/18/2023	ACTUAL CASHFLOW		(39,529,152.78)	1250403
12/22/2023	ACTUAL CASHFLOW		14,281,000.00	1251133
12/26/2023	ACTUAL CASHFLOW		127,250,000.00	1251399
12/29/2023	ACTUAL CASHFLOW		(31,427,750.00)	1251917
		Sub Total Amount Per Account:	726,835,539.98	
NORTHERN INSTITU	TIONAL TREASURY PORTFOLIO			
12/11/2023	ACTUAL CASHFLOW		8,490.63	1249459
12/14/2023	ACTUAL CASHFLOW		(1,001.22)	1250043
12/15/2023	ACTUAL CASHFLOW		3,515.63	1250348
12/18/2023	ACTUAL CASHFLOW		(253,422.22)	1250553
12/20/2023	ACTUAL CASHFLOW		1,870.05	1250950
12/27/2023	ACTUAL CASHFLOW		5,838.60	1251564
12/28/2023	ACTUAL CASHFLOW		1,181.25	1251766
		Sub Total Amount Per Account:	(233,527.28)	

Total Amount: 894,648,809.87



# Andrew N. Hamilton, CPA Orange County Auditor-Controller



Review of the Treasurer's Schedule of Assets as of March 31, 2023

Audit Manager: Michael Steinhaus Auditor II: John C. Lim, CIA nternal Audit

Audit Number 2209 Report Date: December 7, 2023

60



#### OFFICE OF THE ORANGE COUNTY AUDITOR-CONTROLLER

#### ANDREW N. HAMILTON, CPA AUDITOR-CONTROLLER

DATE: December 7, 2023

TO: Honorable Board of Supervisors

FROM: Michael Steinhaus, Audit Manager

SUBJECT: Review of the Treasurer's Schedule of Assets as of March 31, 2023

Pursuant to GOV Section 26920(a), we have reviewed the Treasurer's Schedule of Assets (Schedule) as of March 31, 2023, and the related notes to the Schedule. We use the term schedule instead of statement because the Schedule only presents the assets in the County Treasury; it does not present the financial position of the County Treasury. A statement fairly presents financial position in conformity with GAAP (e.g., a statement of net position), and a schedule presents data on legally prescribed basis different from GAAP (e.g., GOV Section 26920). Our report is attached for your review.

We appreciate the assistance extended to us by the personnel of the Treasurer-Tax Collector during this engagement. If you have any questions please contact me at 714-834-6106.

Other recipients of this report:

Members, Audit Oversight Committee Jason Prole, Director of Investments Brian Winn, Investment Accounting/Compliance Manager Salvador Lopez, Chief Deputy Auditor-Controller John Lim, Auditor II Foreperson, Grand Jury Robin Stieler, Clerk of the Board of Supervisors Eide Bailly LLP, County External Auditor

#### Independent Accountant's Review Report

We have reviewed the accompanying Orange County Treasurer's Schedule of Assets (Schedule) as of March 31, 2023, and related notes to the Schedule. A review includes primarily applying analytical procedures to management's financial data and making inquiries of management. A review is substantially less in scope than an audit, the objective of which is the expression of an opinion regarding the Schedule as a whole. Accordingly, we do not express such an opinion.

#### Management's Responsibility for the Schedule

Management is responsible for the preparation and fair presentation of the Schedule in accordance with the modified cash basis of accounting; this includes determining that the modified cash basis is an acceptable basis for the preparation of the Schedule in the circumstances. Management is also responsible for the design, implementation, and maintenance of internal control relevant to the preparation and fair presentation of Schedules that are free from material misstatement, whether due to fraud or error.

#### Accountant's Responsibility

Our responsibility is to conduct the review engagement in accordance with Statements on Standards for Accounting and Review Services promulgated by the Accounting and Review Services Committee of the American Institute of Certified Public Accountants. Those standards require us to perform procedures to obtain limited assurance as a basis for reporting whether we are aware of any material modifications that should be made to the Schedule for it to be in accordance with the modified cash basis of accounting. We believe that the results of our procedures provide a reasonable basis for our conclusion.

We are required to be independent of the Orange County Treasurer and to meet our other ethical responsibilities, in accordance with the relevant ethical requirements related to our reviews.

#### Accountant's Conclusion

Based on our review, we are not aware of any material modifications that should be made to the Schedule in order for it to be in accordance with the modified cash basis of accounting.

#### **Basis of Accounting**

We draw attention to Note 1 of the Schedule, which describes the basis of accounting. The Schedule is prepared in accordance with the modified cash basis of accounting, which is a basis of accounting other than accounting principles generally accepted in the United States of America. Our conclusion is not modified with respect to this matter.

Michael Steinhaus

Michael Steinhaus Santa Ana, California December 7, 2023

## Orange County Treasurer's Schedule of Assets as of March 31, 2023 (Dollar Amounts in Thousands)

	Orange County Treasurer's Pool	-	Specific Investment Accounts	Bond Proceeds Account
Cash	\$ 46,313	\$	0	\$ 0
Investments (Fair Value)	\$ 14,166,110	\$	536,206	\$ 22,099
TOTAL	\$ 14,212,423	\$	536,206	\$ 22,099

#### Note 1 - SUMMARY OF SIGNIFICANT ACCOUNTING POLICIES

#### The Financial Reporting Entity

The Orange County Treasurer-Tax Collector (TTC) is responsible for tax collection, banking, investment, disbursement and accountability of public funds. The TTC invests the cash of the Orange County Investment Fund (OCIF), which in State law is called the County Treasury, and defined as all monies under the investment authority of the TTC. The OCIF consists of three types of Funds, pooled funds called the Orange County Treasurer's Pool (OCTP), Specific Investment Accounts and a Bond Proceeds Account that are included in the Schedule of Assets. The OCTP is managed on behalf of the pool participants that include the County, local school and community college districts, who are required by State statute to deposit funds with the TTC, and other non-mandatory local agencies and districts. The OCTP is maintained for the County and other non-County entities for the purpose of benefiting from economies of scale through pooled investment activities. The Specific Investment Accounts are governed by the IPS and the Bond Proceeds Account is governed by a bond indenture and both account types have separate agreements between the County and/or a participant's governing board to invest funds that are set up for a specific requirement and where the investment may extend beyond five years.

The State of California allows the Board of Supervisors (Board) the ability to delegate the investment authority to the TTC in accordance with Section 53607 of the California Government Code (CGC). On an annual basis, the Board delegates the investment authority to the TTC. Pursuant to CGC 27130-27137, the Board has established the Treasury Oversight Committee (TOC) to monitor and review the Investment Policy. The TOC consists of members appointed from the districts or office that they represent and four members of the public, with a majority having expertise or an academic background in public finance.

The OCTP is not registered with the Securities and Exchange Commission as an investment company and does not have any legally binding guarantees of share values. The accompanying Schedule of Assets Held by the County Treasury (Schedule) is intended to separately report cash and investments in the County Treasury as of March 31, 2023.

#### **Financial Statement Presentation**

The Schedule has been prepared using the modified cash basis, which is a comprehensive basis of accounting other than accounting principles generally accepted in the United States of America. Receipts are recognized when received by the Treasurer and disbursements are recognized when paid by the bank. Investment transactions are recorded on the settlement date, and the value of investments is stated at fair value in accordance with Governmental *Accounting Standards Board (GASB) Statement No.* 72, *Fair Value Measurement and Application.* 

#### Cash

As of March 31, 2023, the OCTP maintained accounts at Wells Fargo bank. Demand deposits of public funds at financial institutions that are not covered by the Federal Depository Insurance Corporation (FDIC) are required to be collateralized under CGC Section 53652 et. seq. and the IPS, which also prescribe the amount of collateral at market value that is required to secure these deposits. All such collateral is considered to be held by an agent of depository pursuant to CGC Section 53658. The pledge to secure deposits is administered by the California Department of Financial Protection and Innovation. Obligations pledged to secure deposits must be delivered to an institution other than the institution in which the deposit is made; however, the trust department of the same institution may hold them. Written agreements are required to provide, among other things, that the collateral securities are held separately from the assets of the custodial institution.

Collateral is required for demand deposits at 110% of all deposits not covered by FDIC Obligations of the United States and its agencies, or obligations of the State or its municipalities, school districts, and district corporations are pledged. Collateral of 150% is required if a deposit is secured by first mortgages or first trust deeds upon improved residential real property located in California. FDIC is available for demand deposits at any one financial institution up to a maximum of \$250.

#### Investments

The TTC invests in securities for the OCTP, the Specific Investment Accounts, and the Bond Proceeds Account. Investments are recorded at the settlement date. Investments held by the TTC are exposed to risks such as interest rate risk, credit risk, concentration of credit risk and custodial credit risk.

#### Interest Rate Risk

This is the risk that changes in interest rates will adversely affect the fair value of an investment. Generally, fixed income investments of longer maturities are more sensitive to changes in market interest rates. Declines in the fair value of investments are managed by limiting the length of the maturity of the securities and providing daily and ongoing liquidity in the portfolio. The Treasurer manages its exposure to interest rate risk by carefully matching incoming cash flows and maturing investments to meet expenditures and by maintaining a duration of 1.50 years or less. The duration of OCTP at March 31, 2023 is 0.53 year.

#### Credit Risk

This is the risk that an issuer or other counterparty to an investment may not fulfill its obligations or that negative perceptions of the issuer's ability to make these payments will cause the price to decline. The County is not required to disclose the credit of obligations of the U.S. government or obligations explicitly guaranteed, which as of March 31, 2023 represents 20.87% of OCTP. All U.S. Government Agencies, Money Market Mutual Funds and LAIF represent 63.04%, 14.66% and 0.51% of OCTP and have a rating of AA, AAAf and Non-rated respectively. The Specific Investment Accounts are 95.60% in U.S. Treasuries and 4.40% in U.S. Government Agencies. The Bond Proceeds Account is 16.14% in U.S. Treasuries, 81.63% in U.S. Government Agencies and 2.23% in Money Market Mutual Funds.

#### Concentration of Credit Risk

This is the risk of loss attributed to the magnitude of a government's investment in a single issuer. As of March 31, 2023, all OCIF investments were in compliance with applicable state law, bond indentures and/or the IPS single issuer limits.

#### Custodial Credit Risk

For an investment, custodial credit risk is the risk that in the event of the failure of the counterparty, the County will not be able to recover the value of its investments or collateral securities that are in possession of an outside party. The IPS does not permit investments in uninsured and unregistered securities not held by the County. The Treasurer utilizes third party Delivery Versus Payment which mitigates any custodial credit risk. Securities purchased by the Treasurer are held by third party custodians in their trust department to mitigate custodial credit risk. At year-end, in accordance with the IPS, the OCIF did not have any securities exposed to custodial credit risk, and the Treasurer did not have any securities lending at March 31, 2023.

#### Investment Strategy

The TTC's investment strategy for the OCTP is to preserve principal, provide liquidity to meet the disbursements needs and generate a yield within the parameters of prudent risk management. The cash flow needs of the OCTP participants are monitored daily to ensure that sufficient liquidity is maintained to meet the needs of participants. The TTC's basic investment strategy is to buy and hold, to a designated maturity, high quality fixed income investments.

The Specific Investments Accounts are used to account for the schedule of assets for individual investment accounts. The individual investment strategies are customized to the needs of the requesting participants.

The Bond Proceeds Account is invested according to the bond indenture and are used to account for the schedule of assets for an Educational District and is customized to the needs of the District.

The investments in the accompanying Schedule are reported at fair value. The table below summarizes the investments stated at fair value for OCTP, Specific Investment and the Bond Proceeds Accounts as of March 31, 2023:

	nge County Isurer's Pool	 Specific Investment Accounts	Bond Proceeds Account
U.S. Treasuries U.S. Government Agencies Money Market Mutual Funds Municipal Debt* Local Agency Investment Fund	\$ 2,956,029 8,930,117 2,077,281 130,442 72,241	\$ 512,639 23,567	\$ 3,567 18,039 493
	\$ 14,166,110	\$ 536,206	\$ 22,099

\*County of Orange Municipal Debt

# MONTHLY TREASURER'S INVESTMENT REPORT Distribution List

#### County of Orange Elected Officials

Honorable Don Barnes, Sheriff-Coroner Honorable Hugh Nguyen, Clerk-Recorder Honorable Claude Parrish, Assessor Honorable Todd Spitzer, District Attorney/ Public Administrator Honorable Andrew Hamilton, Auditor-Controller

#### **Treasury Oversight Committee**

Francine Scinto David Carlson Alisa Backstrom Sal Kureh Andrew Hamilton Frank Kim Al Mijares

#### **County of Orange Departments**

Assessor Auditor-Controller **Campaign Finance and Ethics Commission Child Support Services** Clerk of the Board Clerk-Recorder **County Counsel** County Executive Office District Attorney/Public Administrator Health Care Agency Human Resources Services Independent Review Internal Audit John Wayne Airport OC Community Resources **OC Public Works** OC Waste & Recycling Probation **Public Defender Registrar of Voters** Sheriff-Coroner Social Services Agency

#### **County Agencies**

Civic Center Commission First 5 Orange County, Children & Families Commission In-Home Supportive Services Orange County Public Law Library Orange County Employees Retirement System Orange County Cemetery District Orange County Housing Finance Trust Orange County Fire Authority Orange County Fire Authority Orange County Transportation Authority Santa Ana River Flood Protection Agency Transportation Corridor Agencies

#### State of California

Superior Court

#### **Orange County School Districts**

Orange County Department of Education Anaheim City School District Anaheim Union High School District **Brea-Olinda Unified School District Buena Park School District** Capistrano Unified School District Centralia School District Cypress School District Fountain Valley School District Fullerton School District Fullerton Joint Union High School District Garden Grove Unified School District Huntington Beach City School District Huntington Beach Union High School District Irvine Unified School District Laguna Beach Unified School District La Habra City School District Los Alamitos Unified School District Lowell Joint School District Magnolia School District Newport-Mesa Unified School District Ocean View School District **Orange Unified School District** Placentia-Yorba Linda Unified School District Saddleback Valley Unified School District Santa Ana Unified School District Savanna School District **Tustin Unified School District** Westminster School District

#### Orange County Community College Districts (CCD)

Coast CCD North Orange County CCD Rancho-Santiago CCD South Orange County CCD

#### **Orange County Regional Occupational Programs**

(ROP) Capistrano-Laguna Beach ROP Coastline ROP North Orange County ROP

#### Voluntary Pool Participants (date approved)

Serrano Water District (6-22-99) City of Villa Park (10-2-01) City of Tustin (5-21-02) Mesa Water District (8-9-02) Orange County Water District (3-30-04) Municipal Water District of Orange County (7-27-04) **Orange County Mosquito and Vector Control District** (11-14-06)Buena Park Library District (2-9-10) Local Agency Formation Commission (10-5-10) Villa Park Community Services Foundation (4-5-11) City of Laguna Niguel (3-13-14) City of Lake Forest (12-16-15) Foothill/Eastern TCA (10-14-16) San Joaquin Hills TCA (10-14-16) Foothill/Eastern TCA/RCC (11-17-16) City of Laguna Woods (5-10-17) City of Mission Viejo (10-2-17) Placentia Library District (10-16-17) City of Huntington Beach (6-25-20) Orange County Transportation Authority (10-15-21)